Management Report and Annual Financial Statements of Landesbank Hessen-Thüringen Girozentrale 2017

Management Report of Landesbank Hessen-Thüringen

(except for the subsection "Outlook and Opportunities)

Management Report

Foundations of the Bank

Business model of the Bank

Landesbank Hessen-Thüringen Girozentrale (Helaba) is a credit institution organised under public law; its long-term strategic business model is that of a full-service bank with a regional focus, a presence in selected international markets and a very close relationship with the Sparkassen-Finanzgruppe.

One key aspect of Helaba's business model is its legal form as a public-law institution. Helaba operates as a for-profit entity in line with the applicable provisions of the Charter and the Treaty of the Formation of a Joint Savings Banks Association Hesse-Thuringia. The Treaty and the Charter establish the legal framework for Helaba's business model. Other factors central to this business model are Helaba's status as part of the Sparkassen-Finanzgruppe with its institutional protection scheme, the distribution of tasks between Sparkassen, Landesbanken and other S-Group institutions, the large stake in Helaba owned by the Sparkassen organisation, and Helaba's retention and expansion of its activities in the S-Group and Public Development and Infrastructure Business.

Helaba's strategic business model centres on the three business units: Wholesale Business; S-Group Business, Private Customers and SME Business; and Public Development and Infrastructure Business. The Bank's registered offices are situated in Frankfurt am Main and Erfurt, and it also has branches in Düsseldorf, Kassel, Paris, London and New York. The branches allow Helaba to strengthen its local presence close to customers and Sparkassen. The foreign branches provide Helaba with access to the funding markets, particularly those markets based on the US dollar and pound sterling. The organisation also includes representative and sales offices, subsidiaries and affiliates. In 2018, Helaba is planning to convert the representative office in Stockholm into a branch and open a representative office in São Paulo.

Helaba's activities in the Wholesale Business unit concentrate on the six core business divisions of Real Estate, Corporate Finance, Financial Institutions and Public Finance, Global Markets, Asset Management and Transaction Banking. The geographic focus of the business is on Germany, but the Bank also has operations in some other European countries and North America. Stable, long-term business relationships with its customers are one of Helaba's hallmarks. In sales, Helaba follows two different approaches, firstly targeting product customers from the various product fields and, secondly, directing customer sales efforts across all products at major companies and the upper SME segment, institutional customers, selected international customers, plus German municipal corporations and central, regional and

local public authorities. Among its target customers, Helaba aims for core bank status.

In the S-Group Business, Private Customers and SME Business unit, Helaba's strategic goal is to continue to strengthen its position as a leading S-Group bank for Germany. Activities in this business unit are concentrated in Germany, with a particular focus on Hesse, Thuringia, North Rhine-Westphalia and Brandenburg. Helaba is a Sparkasse central bank and S-Group bank for the Sparkassen in these four regions and therefore for around 40 % of all Sparkassen in Germany. In Hesse and Thuringia, the S-Group Sparkassen and Helaba make up the Sparkassen-Finanzgruppe Hessen-Thüringen, based on the business model of economic unity, the preparation of consolidated financial statements and a joint S-Group rating. Comprehensive co-operation and business agreements have been entered into with the Sparkassen and their associations in North Rhine-Westphalia. In addition, there are sales co-operation agreements with the Sparkassen in Brandenburg. The agreements with the Sparkassen in North Rhine-Westphalia and Brandenburg complement the S-Group Concept of the Sparkassen-Finanzgruppe Hessen-Thüringen.

Helaba is one of the market leaders in the home loans and savings business in both Hesse and Thuringia through the legally dependent Landesbausparkasse Hessen-Thüringen (LBS). Frankfurter Sparkasse, a wholly owned and fully consolidated subsidiary of Helaba organised under German public law, is the leading retail bank in the Frankfurt am Main region with around 820,000 customers; it also has a presence in the nationwide direct banking market through 1822direkt. Frankfurter Bankgesellschaft (Schweiz) AG and its wholly owned subsidiary Frankfurter Bankgesellschaft (Deutschland) AG provide Helaba's products and services for Sparkassen in private banking and in the wealth and asset management businesses.

In the Public Development and Infrastructure Business unit, Helaba has been entrusted with administering public-sector development programmes of the Federal State of Hesse via "WIBank", a legally dependent entity within Helaba. WIBank enjoys a direct statutory guarantee from the State of Hesse as permitted under applicable law in the European Union (EU). WIBank's business activities are guided by the development objectives of the State of Hesse. Helaba also has stakes in other development institutions in Hesse and Thuringia.

Helaba reviews its business model on a regular basis and continues to refine it. The portfolio review initiated in the previous year

was continued in the reporting year. All areas of business were reviewed to assess their market appeal, competitiveness and earnings prospects. Various growth initiatives were decided upon and structural changes implemented in two waves.

As of the beginning of 2018, the changes will also be reflected accordingly in the internal and external reporting.

Management instruments and non-financial performance indicators

As part of managing the Bank as a whole, Helaba has integrated systems in place for business and productivity management. This is based on a multi-level Margin Accounting System and comprises both the management of absolute income and costs and the integrated management of contribution margins. The target is to achieve a cost-income ratio of less than 70 % at Helaba Group level. The cost-income ratio is the ratio of general and administrative expenses to profit before taxes net of general and administrative expenses and of provisions for losses on loans and advances. The annual planning process, from which a budgeted balance sheet and income statement are derived, also follows this system. Regular plan/actual comparisons are generated and variances analysed based on a management income statement produced in the Margin Accounting System at regular intervals in the course of the financial year. In line with management reporting, the segment information is based on internal management (contribution margin accounting) and also on external financial reporting.

One key indicator used to manage portfolios is the volume of new medium- and long-term business (defined as the volume of new medium and long-term lending business with a funding term of more than one year). Systematic preliminary costings are carried out for loan agreements, in particular to ensure that new business is managed with a focus on risk and profitability.

Equity is managed through the allocation of regulatory and economic limits and through the capital ratio. When the target capital ratios are set, the targets take into account the additional own funds requirements specified by the European Central Bank (ECB). The minimum Common Equity Tier 1 (CET1) capital ratio required to be maintained by the Helaba Group (as defined by the German Banking Act (Kreditwesengesetz, KWG) and the Capital Requirements Regulation (CRR)) in 2017 under the Supervisory Review and Evaluation Process (SREP) decision taken by the ECB was 7.43 %. Profitability targets are managed on the basis of the return on equity (ratio of profit before taxes to average capital employed in the financial year). Helaba has set a target range of 5 % to 7 % for return on equity at Group level.

The leverage ratio measures the ratio between regulatory capital and the unweighted total of all on-balance sheet and off-balance sheet asset items including derivatives. Currently, banks must disclose the leverage ratio and report it to the supervisory authorities as an indicator for monitoring purposes. A mandatory min-

imum ratio of 3.0% is expected to apply when the leverage ratio migrates to Pillar 1 of the three-pillar model of prudential supervision. The European Commission has still to decide on the details. Helaba is already taking this ratio into account in its management systems.

The CRR specifies that banks must calculate a (short-term) liquidity coverage ratio (LCR) and a net stable funding ratio (NSFR). The regulatory minimum LCR for 2017 was 80%. As regards the NSFR, Europe has still to implement the requirements for medium- and long-term liquidity. The NSFR is currently expected to be introduced in 2021 at the earliest. However, it is already being taken into account in Helaba's management systems on the basis of the guidance issued by the Basel Committee on Banking Supervision (BCBS). Both liquidity ratios will generally lead to an increase in liquidity management costs and therefore have a negative impact on profitability. Helaba started to adapt at an early stage to the new liquidity management requirements and believes it is in a good position to meet the regulatory requirements accordingly.

An institution-specific minimum requirement for own funds and eligible liabilities (MREL) will also be specified as part of the implementation of the Single Resolution Mechanism (SRM) in Europe. Helaba does not currently expect to receive a mandatory MREL until 2018/2019.

Helaba's business activities are geared to customer requirements. The Bank provides products and services for a broad spectrum of different customer groups. The Bank's business activities are tightly interconnected with the real economy. The degree of interconnectedness with the real economy is shown by the percentage of the total assets accounted for by customer business (loans and advances to customers and affiliated Sparkassen).

To fund itself, Helaba draws on different sources and products, focusing in particular on the anchor sources of funding available through direct and indirect Sparkasse business (proprietary and customer transactions) as a result of belonging to a strong association of financial institutions. Development funds raised through WIBank and Pfandbrief issues are also a cost-efficient component of its stable funding base.

As the leading S-Group bank in the Sparkassen-Finanzgruppe, Helaba is continuously expanding its business relationships with Sparkassen throughout Germany. In the regions of Hesse, Thuringia and North Rhine-Westphalia, where Helaba acts as the Sparkasse central bank, Helaba uses standard criteria to determine a product use ratio that expresses the volume of business conducted with Helaba and its subsidiaries as a percentage of the total purchases by each Sparkasse. Target product use ratios are agreed jointly with the Sparkassen.

As a public-law credit institution with a mandate to operate in the public interest, Helaba has laid down guiding sustainability principles in which it has pledged its commitment to environmental and social responsibility, both internally and in its dealings with the general public, and has established standards of conduct regarding business activities, business operations, staff and corporate social responsibility. Helaba has also translated its responsibility to the environment and society into binding requirements in its business strategy. Helaba's risk assessment and risk management processes thus incorporate the identification and assessment of environmental risks and of issues from a social and ethical perspective.

In lending operations, Helaba has defined mandatory Groupwide sustainability criteria that have been incorporated into the risk strategies. These ensure that human and workers' rights are respected, cultural assets are preserved and the environment is protected. Helaba will not knowingly finance projects that are likely to cause severe environmental damage or breach international social standards.

For critical sectors of the economy, it has developed specific excluding criteria that rule out controversial business practices in particular. This affects the energy, mining, oil and gas, agriculture and forestry, paper and pulp, and armaments sectors.

Helaba's sustainability performance is regularly rated by sustainability rating agencies. The ratings are a core component in the process of analysing and refining Helaba's sustainability profile. Helaba aims to achieve continuous improvement in these third-party ratings.

Employees

HR strategy

The basic principles of Helaba's HR activities are derived from its business strategy. These principles incorporate social, economic and regulatory changes. The core tasks include, for example, needs-based recruitment of suitable employees, the provision of professional services, attractive remuneration and ancillary benefits (such as occupational pensions), continuing professional development and the development of young talent.

Remuneration principles

The business strategy and risk strategy specify the degree of flexibility available to employees. This then also forms the basis for the remuneration system. The Bank's remuneration strategy and remuneration principles set out the relationship between business strategy, risk strategy and remuneration strategy. The remuneration strategy takes into account the attainment of targets specified in operational planning when determining an overall budget for the Bank and allocating the budget for variable remuneration at unit level, thereby ensuring that there is a link between the remuneration strategy and divisional strategic objectives. For the corporate centre units, budgets are allocated based on the results generated by the Bank as a whole and the attainment of qualitative targets. This system rules out the possibility of incentives for individual employees to enter into disproportionately high risks. The fixed salaries are based on market requirements.

Human resources development

Despite a high level of cost-consciousness, Helaba continues to make a significant investment in developing the skills and qualifications of its employees. The needs-based range of seminars covering professional, personal, social and methodological development helps managers and employees fulfil their day-to-day responsibilities. This range of training seminars is complemented by foreign language training, topic-specific training provided by external providers and courses of study in business management. In addition to the aforementioned range of training options, the repertoire of human resources development also includes aspects of change, diversity and performance management, for example.

Development of young talent

The social changes resulting from demographic trends and the ongoing process of digitalisation will have an impact on Helaba's competitiveness over the long term. This has implications for the design of processes in HR management. Demographic change is presenting a particular challenge in that Helaba must be able to attract and retain young talent with a high degree of potential. In addition, the advances in digitalisation are changing the requirements that companies need to meet to retain their appeal, particularly for a young employee target group. This is noticeable, for example, in changing recruitment processes, which are increasingly characterised by the use of social media for contact with applicants.

 Other key areas of focus
 Other key areas on which HR activities are currently focused include work-life balance, health management and managerial training, with the latter based in part on the findings of the last employee survey on the management culture. Various indicators, such as a low turnover rate, length of service and low absenteeism, confirm that employees are satisfied and highly committed.

Economic Report

Macroeconomic and sector-specific conditions in Germany

The German economy expanded at a rate of 2.5% (seasonally adjusted) in 2017, once again exceeding its growth potential, i.e. the growth that would be expected over the long term given a normal level of capacity utilisation. This economic growth was driven almost exclusively by domestic demand; foreign trade contributed just 0.2 percentage points to it. Although inflation was up on the prior-year rate of 0.5% to 1.8%, collectively agreed pay rises and higher employment led to a rise in real incomes.

Despite continuing political uncertainty, businesses invested somewhat more heavily in machinery and vehicles. This trend was supported by rising corporate profits, favourable financing terms and high order intake in industry and beyond. The upturn in residential construction continued, benefiting from strong demand for residential space (mainly in large towns and cities), very low mortgage rates, the lack of investment alternatives and more investment in the stock of housing. Higher public-sector spending on infrastructure also had a positive impact.

The German banking sector benefited from the positive economic trend in 2017. This is reflected in particular in the low level of provisions required to be recognised for losses on loans and advances. Conversely, though, banks' operating business continues to be impacted by the current level of interest rates. On top of this, institutional investors (insurance companies, pension funds) are making inroads into the market in response to their own investment pressures and are becoming competitors of the banks. Cut-throat competition continues to put pressure on margins.

More and more areas of economic activity are becoming digitalised, driven by continuous advances in information technology. Online and mobile channels are presenting financial service providers with new ways of offering products and of accessing and exchanging data with customers.

In this way, online banks, high street banks and increasingly non-bank web-based businesses (termed fintech companies or fintechs) too have developed new communication and sales channels in private customer business, in some cases in competition and in other cases in co-operation with one another. To an ever greater extent, attention is now focusing on business with corporate clients, real estate customers and institutional investors as well. Derivative platforms are providing standardised processes, enabling users to enter into currency hedges on the basis of auditable procedures. Lending portals are enabling

small corporate clients to obtain financing from banks or directly from institutional or private investors, and banks are analysing their customer data in search of more effective ways of offering products. Around the globe, blockchain technology is being refined with a view to finding new, faster and more cost-effective methods of exchanging data. Potential applications range from specialist niche trading and SEPA payments to the processing of promissory note loans.

Following the referendum on Brexit in June 2016, the specific terms of the exit have still not been definitively negotiated between the EU and the United Kingdom. As a hard Brexit is still a possibility, Helaba considers a third country regime to be the most likely scenario. This scenario assumes that any trade agreement between the EU and the UK will not include special arrangements for the banking sector or that the EU and the UK will not reach a trade agreement. In this case, the UK would treat the 27 EU member states as it treats every other third country.

In light of this, the Bank aims to apply to the UK's Prudential Regulation Authority (PRA) for authorisation to establish a third country branch for its branch in London. The Bank's corporate bodies have approved this step.

Key changes in the regulatory framework were as follows:

Prudential supervision by the ECB (Single Supervisory Mechanism, SSM)

The Helaba Group (within the meaning of the German Banking Act (Kreditwesengesetz – KWG)) together with its affiliated subsidiaries Frankfurter Sparkasse and Frankfurter Bankgesellschaft (Deutschland) AG, is among the banks classified as "significant" and therefore subject to direct supervision by the ECB. The ECB sent the Helaba Group a letter dated 19 December 2017 notifying it of the findings of the Supervisory Review and Evaluation Process (SREP). The ECB has specified that the minimum Common Equity Tier 1 (CET1) capital ratio to be maintained by the Helaba Group in 2018 is 8.89 %. This requirement comprises the Pillar 1 minimum capital requirement, the Pillar 2 capital requirement and the capital buffers.

Stress test

In the first half of 2017, Helaba underwent the ECB's sensitivity analysis of interest rate risk in the banking book (IRRBB). This stress test is in addition to the two-yearly stress test cycle specified by the European Banking Authority (EBA), the next test in

the cycle being planned for 2018. In the IRRBB sensitivity analysis, the change in present value in the banking book and the change in net interest income were calculated for different interest rate scenarios that could potentially occur as ad hoc interest rates shocks. Helaba was able to supply all the data required by the banking supervisor in an appropriate format and in a timely manner. The results were fed into this year's SREP decision.

• Targeted review of internal models (TRIM) At the end of 2015, the ECB launched its TRIM project, the purpose of which was to specifically review the internal models currently used by banks to determine their Pillar 1 own funds requirements. The ECB's aim is to assess whether the models satisfy the regulatory requirements and to establish comparability between the internal models used, thereby reducing any inconsistencies and unjustified variability in the calculation of risk-weighted assets (RWAs). Local reviews are currently being

In 2017, the Helaba Group was subject to a review focusing on credit risk models used in retail operations and the internal market risk model.

carried out as part of the TRIM project.

• Single Resolution Mechanism (SRM)

Helaba is classified as a "significant" bank and thus falls within the responsibility of the Single Resolution Board (SRB). As in 2016, a data collection exercise was conducted in the first half of 2017 for the purposes of resolution planning and determining minimum requirements for own funds and eligible liabilities (MREL). Helaba's own funds and eligible liabilities were well above the indicative target figure last communicated in 2016.

Basel III package of reforms

The initial phase of the Basel III reforms centred mainly on the quality and level of own funds. The Basel III reforms finalised on 7 December 2017 place increasing focus on risk-weighted assets (RWAs). Among other things, the main changes enhance the risk sensitivity of the standardised approach for credit risk and CVA risk, eliminate the advanced measurement approach (AMA) for operational risk and the advanced internal ratings-based (IRB) approach for certain portfolios and establish a floor for internal models of 72.5 % of total RWAs. According to the Basel Committee, the revised standards will apply as of 2022 and the output floor will be phased in over a period of five years. The increase in RWAs that the new requirements entail for all German institutions is being given prompt consideration in Helaba's planning.

Business performance

Key factors influencing Helaba's business performance and results of operations in financial year 2017 were the strong rate of economic growth in Germany, which was 2.5 % in real terms, and the persistently low and negative level of interest rates.

The volume of new medium- and long-term business (with a term of at least one year, excluding the WIBank development business, which does not form part of the competitive market) was stable year on year at \in 17.3 bn (2016: \in 17.4 bn). However, maturities, special repayments and a currency-related decline of \in 1.9 bn led to an overall decrease in loans and advances to customers to \in 80.1 bn (31 December 2016: \in 81.9 bn). Added to these were loans and advances to affiliated Sparkassen in the amount of \in 6.0 bn (31 December 2016: \in 6.6 bn). The focus on lending to customers in core business areas and to the Sparkassen as S-Group partners is in line with the customer-centric orientation of Helaba's business model. As in the previous year, the degree of interconnectedness with the real economy, i.e. the percentage of total consolidated assets accounted for by customer transactions, stood at 65 %.

The market environment for funding operations was very positive for financial institutions throughout financial year 2017.

Helaba took advantage of this situation to raise medium- and long-term funding from institutional and private investors at low rates. As in previous years, the Bank continued to benefit in this regard from its strategic business model and from its stable business and earnings performance.

Medium- and long-term funding of around € 17.5 bn was raised during 2017 (2016: € 17.2 bn). Unsecured funding, including funding raised under Deutsche Bundesbank's series of targeted longer-term refinancing operations (TLTRO II), amounted to approximately € 12.8 bn (2016: € 14.2 bn). Despite persistently low interest rates, sales of retail issues placed through the Sparkasse network were higher than in previous years (2016: € 2.4 bn) at around € 2.8 bn. Pfandbrief issues amounted to € 4.7 bn in total (2016: € 3.0 bn), with mortgage Pfandbriefe accounting for almost 60 % and public Pfandbriefe for a little over 40 %. Successful placements once again included US dollar mortgage Pfandbriefe of various maturities totalling almost US\$ 1 bn. A mortgage Pfandbrief in Swedish kronor (SEK) was issued for the first time for institutional investors in order to fund the Swedish real estate lending business.

Net Assets, Financial Position and Results of Operations

The cost-income ratio was 69.4% as at 31 December 2017 (31 December 2016: 57.7%). Return on equity rose slightly to 5.9% (31 December 2016: 5.7%).

Phased in, i.e. taking into account the CRR transitional arrangements, the Helaba Group's CET1 capital ratio was 13.9% and its total capital ratio 21.5% at the end of 2017. Fully loaded, i.e. disregarding the transitional arrangements, the CET1 capital ratio was 13.9% and the total capital ratio 20.9%. Helaba therefore has a comfortable capital position and satisfies all the regulatory requirements that have currently been published.

CRD IV provides for a transitional phase until the end of 2021 for capital instruments that are currently recognised as regulatory Tier 1 capital, but will not meet the future requirements for such capital. At Helaba, this affects silent participations with a nominal amount of ε 953 m.

The liquidity coverage ratio (LCR) for Helaba was 157% at the end of 2017. This uniform liquidity coverage requirement applicable throughout Europe has been gradually raised and as of 1 January 2018 must be met in full.

As at 31 December 2017, Helaba's leverage ratio was $4.4\,\%$ taking into account the transitional provisions set out in the delegated act, or $4.1\,\%$ fully loaded, and therefore above the specified minimum ratio of $3.0\,\%$.

The NPL ratio for the Helaba Group (in accordance with EBA Risk Indicator Code AQT_32) was 0.82 % as at 31 December 2017. As in the previous year, therefore, Helaba fell below the German average published in the context of the 2017 EU-wide transparency exercise, which at 2.21 % (as at 30 June 2017) was already very low by European standards.

Helaba is the S-Group bank for around 40% of the German Sparkassen in four federal states. Collaboration with the affiliated Sparkassen held steady in 2017.

The sale in December 2016 of Helaba's shares in HANNOVER LEASING GmbH & Co. KG was completed in July 2017.

In financial year 2017, Helaba again generated a net profit that allowed it to service all subordinated debt, profit participation rights and silent participations, pay a dividend to shareholders and make appropriations to its revenue reserves to strengthen Tier 1 capital.

Net Assets, Financial Position and Results of Operations

Key performance data for 2017

	2017		Chang	es	
	in € m	in € m	in € m	in %	
Business volume	161,604	165,471	-3,867	-2.3	
Total assets	133,253	136,788	-3,535	-2.6	
Operating result before allowance for losses on loans and advances	410	611	-201	-32.9	
Net additions to allowance for losses on loans and advances/ net remeasurement gains/losses	47	-147	+ 194	>+100.0	
Net income for the year	262	291	-29	-10.0	

The Bank does not include the cost of servicing its silent participations in its presentation of the results of operations. For this reason, net interest income and therefore also the operating result and net income for the year reported under the results of

operations are \in 45 m (2016: \in 45 m) higher than in the income statement prepared in accordance with the German Commercial Code (Handelsgesetzbuch, HGB).

Results of operations

<u>-</u>	2017	2016	Changes		
_	in € m	in € m	in € m	in %	
Net interest income	1,044	1,105	-61	-5.5	
Net fee and commission income	165	174	-9	-5.2	
Net income of the trading portfolio	222	158	+64	+40.5	
Other net operating income	-91	8	-99	>-100.0	
Net operating income	1,340	1,445	-105	-7.3	
General and administrative expenses	-930	-834	-96	+11.5	
Operating result before allowance for losses on loans and advances	410	611	-201	-32.9	
Net additions to allowance for losses on loans and advances/ net remeasurement gains/losses	47	-147	+ 194	>+100.0	
Additions to/reversals of contingency reserves (section 340f HGB)	-60	-70	+ 10	-14.3	
Extraordinary result		-13	+ 13	-	
Operating result before taxes	397	381	+16	+4.2	
Taxes on income	-135	-90	-45	+50.0	
Additions to the fund for general banking risks (section 340g HGB)	-	_	_	_	
Net income for the year	262	291	-29	-10.0	

In 2017, the Bank's operating income fell to \in 105 m below the prior-year figure. Despite higher net income of the trading portfolio, the decline in net interest income, the negative other net operating income and the sharp rise in general and administrative expenses resulted in a fall in the operating result before allowance for losses on loans and advances to \in 410 m. Taking into account a significantly higher expense under net additions to allowance for losses on loans and advances/net remeasurement gains/losses and an addition to the contingency reserves in accordance with section 340f of the HGB, the operating result before taxes reported by the Bank showed a slight increase on the previous year of \in 16 m. Taxes on income, on the other hand, were up significantly on the prior-year figure, which was impacted by one-off effects. Net income for the year was therefore \in 29 m down on the prior-year figure to \in 262 m.

Net interest income, a key component of Helaba's income, was $\in 1,044$ m compared with $\in 1,105$ m in the previous year. The main driver of this decrease was lower current interest income from on-balance sheet transactions. Income from early termination fees was also lower.

Net fee and commission income amounted to \in 165 m and was derived largely from net fee and commission income on payment transactions (\in 64 m) and in the lending and guarantee business (\in 51 m). Year on year, net fee and commission income dropped by \in 9 m, a key factor here being a decline in net fee and commission income from securities business.

All realised and unrealised contributions to income from trading transactions are reported under net income of the trading portfolio. Once again, the net income of \in 222 m (2016: \in 158 m) resulted mainly from interest rate-related business, the focus of the customer-driven capital market activities. The year-on-year rise is largely attributable to lower credit value adjustments from counterparty credit risk in derivatives business.

Other net operating income amounted to a net expense of $\[\epsilon \]$ 91 m (2016: net income of $\[\epsilon \]$ 8 m). This year-on-year change was a consequence of one-off items that benefited prior-year other net operating income. In 2016, pension provisions were partially reversed as a result of adjustments to the pension and salary trends and the effects of the collective bargaining agreement for the banking sector. Also in the previous year, the underlying discount rate for provisions for pensions was changed from a seven-year average to a ten-year average.

General and administrative expenses rose by € 96 m to € 930 m. These expenses comprised personnel expenses of \in 368 m (2016: € 362 m), non-personnel operating expenses of € 516 m (2016: € 457 m) as well as depreciation and impairment losses on property and equipment plus amortisation and impairment losses on intangible assets totalling € 46 m (2016: € 15 m). Factors behind the increase in non-personnel operating expenses included significantly higher consulting and IT costs for domain-specific and IT projects. At € 46 m, depreciation and impairment losses on property and equipment and amortisation and impairment losses on intangible assets were € 31 m higher year on year due to the write-down of capitalised project costs. The bank levy showed only a slight increase to an expense of € 37 m in the year under review (2016: € 35 m). At the end of the year, Helaba had 3,408 employees (31 December 2016: 3,385). The average number of employees rose from 3,383 to 3,405.

The net operating income of ϵ 1,340 m and general and administrative expenses of ϵ 930 m combined to give an operating result before allowance for losses on loans and advances of ϵ 410 m, a decrease on the previous year of ϵ 201 m or 32.9 %. The costincome ratio, which is the ratio of general and administrative expenses to net operating income, was 69.4 % as at 31 December 2017.

The breakdown of net additions to the allowance for losses on loans and advances and net remeasurement gains/losses was as follows:

in € m	2016	Changes	
	in € m	in € m	in %
23	-179	+202	>+100.0
14	18	+32	>+100.0
10	50	-40	-80.0
47	-147	+194	>+100.0
	in € m 23 14 10	in € m in € m 23	in € m in € m in € m 23

The significant decline in the allowance for losses on loans and advances made a positive contribution to the operating result of \in 23 m in the year under review. Sharply lower additions to specific loan loss allowances (net addition of \in 127 m compared with a net addition of \in 255 m in 2016) contributed to the positive trend. Another factor was the fall in the portfolio loan loss allowances of \in 149 m owing to a significantly lower estimate of the requirement for allowances to cover potential risk not yet taken into account in the specific loan loss allowances.

The result of investment operations amounted to income of ϵ 14 m compared with an expense of ϵ 18 m in the previous year and was influenced by income from the sale of an equity investment.

The result of securities allocated to the liquidity reserve is the net amount of write-downs strictly to the lower of cost or market

value, disposal gains and losses and reversals of write-downs required under section 253 (5) of the HGB. Together with the net redemption gain/loss on long-term securities and the net remeasurement gain/loss on banking book derivatives, this resulted in a contribution to the operating result of ε 10 m.

The contingency reserves under section 340f of the HGB increased by ϵ 60 m, taking the operating result before taxes to a total of ϵ 397 m compared with ϵ 381 m in the previous year.

Tax expense amounted to € 135 m (2016: € 90 m).

Overall, these figures resulted in net income of \in 262 m for the year, allowing Helaba to service all subordinated debt and silent participations, make appropriations to its revenue reserves to strengthen Tier 1 capital and report net retained profits.

Changes in assets

31.12.2017	31.12.2016	Change	s
	in € m	in € m	in %
18,802	14,707	4,095	+27.8
80,056	81,919	-1,863	-2.3
17,716	19,048	-1,332	-7.0
12,307	16,536	-4,229	-25.6
1,837	1,838	-1	<-0.1
2,535	2,740	-205	-7.5
133,253	136,788	-3,535	-2.6
161,604	165,471	-3,867	-2.3
	in € m 18,802 80,056 17,716 12,307 1,837 2,535 133,253	in € m in € m 18,802 14,707 80,056 81,919 17,716 19,048 12,307 16,536 1,837 1,838 2,535 2,740 133,253 136,788	in € m in € m in € m 18,802 14,707 4,095 80,056 81,919 -1,863 17,716 19,048 -1,332 12,307 16,536 -4,229 1,837 1,838 -1 2,535 2,740 -205 133,253 136,788 -3,535

Helaba's total assets fell again, dropping from \in 137 bn to \in 133 bn in financial year 2017.

Loans and advances to banks, including the cash reserve, rose by \in 4.1 bn to \in 18.8 bn. This rise was the result of a sharp increase in the cash reserve to \in 9.3 bn (31 December 2016: \in 2.6 bn) and more than offset a decline in loans and advances to banks, which was related to a drop in loans to the Sparkassen in Hesse and Thuringia, North Rhine-Westphalia and Brandenburg as well as to other banks.

Loans and advances to customers fell slightly to \in 80.1 bn (31 December 2016: \in 81.9 bn). Both mortgage loans (down by \in 0.8 bn) and other loans and advances (down by \in 1.1 bn) declined, while

municipal loans were at the prior-year level. Bausparkasse building loans also remained almost unchanged.

The volume of bonds and equities allocated to the investment and liquidity portfolio shrank to ϵ 17.7 bn in the past financial year. The main investments were bonds and other fixed-income securities totalling ϵ 16.7 bn (31 December 2016: ϵ 18.0 bn). Equity shares and other variable-income securities were unchanged at ϵ 1.0 bn.

The trading portfolio (assets) declined by \in 4.2 bn to \in 12.3 bn in the reporting period. In particular, derivatives in the trading portfolio (assets) were down to \in 5.2 bn (31 December 2016: \in 8.0 bn). A reduction in bonds and notes to \in 5.3 bn (31 December 2016: \in 6.7 bn) also contributed to the decline in the trading

portfolio (assets). Equity shares and other variable-income securities included in the portfolio amounted to just \in 0.1 bn again. At \in 1.2 bn, trading receivables remained almost on a par with the prior-year figure (\in 1.3 bn).

The business volume, which includes off-balance sheet business in addition to total assets, declined by \in 3.9 bn to \in 161.6 bn. Total assets contracted by \in 3.5 bn to \in 133.3 bn, largely as a conse-

quence of the fall in the volume of the trading portfolio (assets). The slightly larger decrease in business volume compared with that in total assets was attributable to the reduction in contingent liabilities from sureties, indemnities and guarantees from ε 6.8 bn to ε 6.2 bn in the reporting period. Placement and underwriting obligations remained largely unchanged, while irrevocable loan commitments rose by ε 0.4 bn to ε 19.5 bn in the reporting period.

Changes in equity and liabilities

	31.12.2017	31.12.2016	Changes	s
	in € m	in € m	in € m	in %
Liabilities due to banks	34,027	32,098	1,929	+6.0
Liabilities due to customers	30,614	28,467	2,147	+7.5
Securitised liabilities	47,661	50,110	-2,449	-4.9
Trading portfolio (liabilities)	6,830	10,975	-4,145	-37.8
Own funds	10,125	10,110	15	+0.1
Other liabilities	3,996	5,028	-1,032	-20.5
Total equity and liabilities	133,253	136,788	-3,535	-2.6

Liabilities due to banks climbed to \in 34.0 bn (31 December 2016: \in 32.1 bn). The rise was largely attributable to promissory note loans (\in 0.6 bn).

Liabilities due to customers rose by \in 2.1 bn to \in 30.6 bn. The increase (\in 2.9 bn) was driven predominantly by higher current account deposits.

Liabilities due to customers included home savings deposits of \in 4.7 bn (31 December 2016: \in 4.5 bn).

Securitised liabilities fell by \in 2.4 bn. The portfolio of bonds issued amounted to \in 43.2 bn (31 December 2016: \in 43.0 bn). Within securitised liabilities, the issuance programmes comprising short-term money market instruments amounted to \in 4.5 bn (31 December 2016: \in 7.1 bn).

The trading portfolio (liabilities) declined by \in 4.1 bn to \in 6.8 bn. Trading liabilities amounted to \in 4.4 bn (31 December 2016: \in 8.0 bn) and trading derivatives (liabilities) to \in 2.4 bn (31 December 2016: \in 3.0 bn).

Own funds

The own funds of the Bank reported in the balance sheet (equity excluding net retained profits, including the fund for general banking risks, profit participation rights and subordinated liabilities) amounted to a total of \in 10.1 bn as at 31 December 2017 (31 December 2016: \in 10.1 bn).

The Bank's regulatory own funds as at 31 December 2017 – i.e. before the annual financial statements were adopted and thus before appropriations to revenue reserves were taken into consideration and including an allowance surplus of ϵ 0.2 bn resulting from the comparison of expected losses against allowances at the end of 2016 – amounted to ϵ 9.8 bn. This included Tier 1

capital of \in 6.8 bn. The capital contributions classified as CET1 capital amounted to \in 1.9 bn; silent participations of \in 0.5 bn were classified as Additional Tier 1 capital.

The Bank's own funds requirements under the CRR amounted to \in 3.6 bn as at 31 December 2017. This resulted in a total capital ratio of 21.5 % for Helaba; the Tier 1 capital ratio was 15.1 % and the CET1 capital ratio 13.9 %.

The own funds requirements specified by the CRR for the exposures for which capital charges are required were met at all times in 2017.

As in previous years, Helaba further strengthened its equity and its regulatory capital by making appropriations to revenue reserves.

Comparison with prior-year forecasts

The following table shows a comparison between the actual values achieved in the year under review for the key performance indicators used by Helaba and the original forecasts:

2016 forecast for 2017

2017 actual

-5.5%	Down by approx. 3% year on year	Net interest income
-5.2%	Up by 2% year on year	Net fee and commission income
+ 40.5 %	Down by approx. 22 % year on year	Net income of the trading portfolio
Expense of € 91 m	Sharply negative net amount	Other net operating income
+0.8%	"Not expected to increase"	Personnel expenses
+1.7%	Up by 7%	Personnel expenses
+ 19.1 %	Up by approx. 5 %	Non-personnel operating expenses (including depreciation, amortisation and write-downs)
-94.0%	At prior-year level	Provisions for losses on loans and advances
+4.2%	Down by approx. 1/3 on prior-year profit	Profit before taxes
69.4%	Approximately 68 %	Cost-income ratio
€ 17.3 bn	€ 16.3 bn	Volume of new medium- and long-term business

The main variances from Helaba's forecast business performance are described below.

Net fee and commission income was below budget in capital markets business and in lending operations. In addition, fee and commission expense was higher than budgeted due to the intensive use made of securities lending in building liquidity.

Net trading income exceeded the budgeted level by a clear margin due to lower credit value adjustments (CVAs) on derivatives as a result of higher long-term interest rates.

The change in personnel expenses was forecast based on the assumption that increases due to collective bargaining agreements will be offset by changes in headcount. The actual figure for 2017 showed a minimal increase of 0.8% overall.

An addition in line with prior-year averages was anticipated for 2017 for total personnel expenses, which include additions of provisions to occupational pension tools. This meant that a sharp increase was expected in 2017 after an above-average ad-

justment to the inputs (pension adjustment) had a positive impact in 2016. As there was another above-average pension adjustment in 2017, however, the expected increase in personnel expenses did not actually occur.

The anticipated rise in non-personnel operating expenses was significantly higher due to unplanned projects. Several regulatory driven projects are tying up more capacity than originally planned and need to be prioritised. Helaba's IT project portfolio has grown primarily as a result of the Alpha program for addressing regulatory findings, which was prompted by the on-site IT inspection. The Bank's original budget had assumed that the amount capitalised would be significantly higher. In 2017, a one-off write-down relating to the abandoned introduction of a new core banking system led to an unbudgeted rise in depreciation, amortisation and write-downs.

Within provisions for losses on loans and advances, planned additions were offset by significantly more unplanned reversals, as a result of which the change in provisions for losses on loans and advances was much better than forecast.

Due in particular to the healthy trend in net income of the trading portfolio and the lower provisions for losses on loans and advances, profit before taxes was well above budget.

The project-driven increase in non-personnel expenses and the one-time effect of the write-down related to the abandoned in-

troduction of a new core banking system meant that the costincome ratio rose above the budgeted figure.

The main contributor to the volume of new medium- and longterm business in excess of the budget was the high volume of new business in Corporate Finance.

Results of operations by business area

In real estate lending, the volume of new medium- and long-term business contracted by around 16% year on year to 6% 8.7 bn and was therefore at the budgeted level. Margins on new business increased sharply compared with the previous year. 2017 also saw a high level of early redemptions, as a result of which the average customer volume declined slightly. Income decreased year on year by around 4%, with income from real estate lending operations falling slightly short of expectations in 2017.

In Corporate Finance, the volume of new medium- and long-term business was up by around 30 % on the previous year to \in 5.6 bn and therefore well above budget. Despite a slight rise in average loans and advances to customers for the year, the absence of a one-off effect led to a fall in income of 2 % compared with the previous year. The decrease in income was therefore smaller than forecast.

The Bank only entered into selective new business with foreign public-sector institutions in 2017, the value of this new business amounting to ϵ 0.1 bn. In the Financial Institutions and Public Finance division, total income was at the prior-year level and therefore slightly below budget.

The volume of new medium- and long-term lending in the municipal lending business in Germany (including the S-Group bank share) was \in 1.5 bn in 2017, well above the prior-year figure and above budget. With margins remaining stable, the income generated was on a par with the previous year and met the budget.

Capital markets business continued to be impacted by low interest rates in 2017, as a result of which customer contributions flatlined due to subdued demand. Having been budgeted at conservative levels, contributions from the measurement of OTC derivatives and the calculation of credit value adjustments (CVAs)

and debit value adjustments (DVAs) were much better than expected in 2017, as a result of which total income was well above budget.

In the cash management business, fee and commission income in 2017 rose by 7% compared with the previous year. Within net interest income, the adverse impact of negative short-term interest rates was partly offset by charging custodian fees, as a result of which total income climbed year on year and was also above budget.

In the S-Group business with Sparkassen, income was marginally higher year on year, although the rise fell slightly short of the budget. The higher income was derived primarily from cash management products and Sparkasse lending business.

Gross new business at LBS in the reporting period was down slightly on the previous year. In addition to persistently low returns on investments, earnings performance was impacted in particular by the provision for the LBS-EVOLution reorganisation project, the absence of one-off effects arising on pension provisions and the recognition of non-operating expenses but no non-operating income. Net interest income benefited from the one-time adverse effect of a funding swap at matching maturities and amounts being brought forward in the previous year.

Helaba performs public development functions for the State of Hesse through WIBank. The financial year featured stable business performance accompanied by a slight rise in total assets. Net interest income and net fee and commission income rose by around 4% year on year due in part to selective improvements in margins, new service agreements signed with the State of Hesse and indexed remuneration adjustments on existing contracts.

Report on Post-Balance Sheet Date Events

There were no significant events after the end of the financial year on 31 December 2017.

Risk Report

The Board of Managing Directors is responsible for all of the risks to which Helaba is exposed and for defining a risk strategy consistent with the business strategy. The risk strategy lays down, in accordance with the requirements imposed by the law, the Charter and the banking regulatory authorities, the principal elements of the approach adopted to dealing with risk, the risk appetite, the objectives of risk containment and the measures employed to achieve these objectives at the Helaba Group. The risk strategy encompasses all the main business units in the Helaba Group and therefore also the Helaba Group itself within the meaning of the German Banking Act (KWG) and the Capital Requirements Regulation (CRR). Once adopted by the Board of Managing Directors, the risk strategy is presented to and discussed with the Supervisory Board and the Board of Public Owners.

Risk Report

The business strategy and risk strategy of the Helaba Group are integrally linked to the business strategy and risk strategy of Sparkassen-Finanzgruppe Hessen-Thüringen.

The principal objectives of the Helaba Group's risk strategy are to maintain the organisation's conservative risk profile and ensure that its solvency is assured at all times, that risk-bearing capacity is always maintained and that all regulatory requirements are met. The risk management system accordingly plays a central role in the management of the company.

Helaba has refined the risk management process over the years to create a range of sophisticated tools for and an environment conducive to risk containment. The methods employed to identify, quantify, contain and monitor risks and the systems required to implement them have undergone continuous development, as have organisational provisions such as process and system documentation and guidelines detailing responsibilities.

Principles

Responsibility of executive management

The Board of Managing Directors bears responsibility for all of the risks to which Helaba is exposed, irrespective of how individual responsibilities are assigned, as part of its overall executive management responsibility. The Board of Managing Directors is also responsible for the implementation of the risk policy throughout the Group. It defines the risk strategy and risk appetite simultaneously, with reference to Helaba's risk-bearing capacity as determined in an analysis of the initial business policy position and an assessment of the associated primary risks defined in the risk inventory process, and is responsible for ensur-

ing compliance with the risk strategy defined by means of the establishment of an efficient risk management process. The risk strategy covers all material business activities of the Helaba Group. The strategies, processes and procedures are implemented at the subsidiary companies in accordance with their legal and actual scope of influence. The subsidiary companies are also included in the scope of the controlling tools for the various risk types in line with their relative significance and the relevant legal options. Effective risk controlling throughout the Group is thus assured.

Protection of assets

Risks may be assumed only as permitted under the general risk strategy and the specific risk strategies and only in pursuit of the strategic objectives of Helaba on the basis of the risk appetite framework (RAF), in particular in order to maintain Helaba's long-term earnings power while protecting its assets as effectively as possible and accomplishing its mission.

Protection of the Bank's reputation

Effective risk management and the avoidance of legal or regulatory breaches that could damage its reputation are absolutely vital for the Bank if it is to preserve its positive image and achieve the best possible rating. A corresponding control process to assess reputation risks in new business has been implemented.

Clearly defined responsibilities

The managers of the various front office units are responsible for ensuring that their unit achieves a reasonable balance between risks incurred and earnings realised. The units exercising control must ensure that the maintenance of this balance is monitored continuously and that the person with the relevant authority is notified of any existing or potential discrepancies.

Segregation of functions ("three lines of defence")

The independence of risk controlling and risk containment must be assured in order to maintain objectivity and transparency. Independent control processes are implemented wherever the type and degree of risk so require. The responsibilities of the organisational units for risk identification and containment, risk quantification, risk monitoring/controlling and risk reporting follow a "three lines of defence" policy (front office and back office, monitoring units including Risk Controlling and Audit).

Transparency

The comprehensive and objective reporting and disclosure of risks is another important component of Helaba's risk strategy and is indispensable for the proper notification, by the Board of Managing Directors, of the corporate bodies, the banking regulator and the public at large.

Cost efficiency

The cost efficiency of the units exercising control and, in particular, of the systems used also has to be considered. The expenditure incurred in connection with risk control (and also risk

containment) is reasonable given the pertinent regulatory requirements and the risks under consideration in each case.

Risk appetite framework

Helaba defines the RAF as a holistic approach to risk containment. Factors known as RAF indicators are identified and then used to produce a complete description of the risk profile in material terms. The RAF indicators comprise indicators that apply across all risk types and others that are specific to particular risk types; they focus on regulatory and economic capital adequacy, the appropriateness of liquidity coverage and on the sustainability of earnings power. For each RAF indicator, the Board of Managing Directors specifies threshold values for risk appetite, risk tolerance

and – where relevant – risk capacity; these values are used to convert the main risk strategy objectives into operational details as part of the planning. Risk appetite refers to the level of risk Helaba is prepared to assume to attain its strategic objectives. Risk tolerance indicates the level of variance from the risk appetite that Helaba is still prepared to tolerate in an unfavourable environment to reach its strategic objectives. On the basis of regulatory limits (where available), risk capacity specifies the maximum level of risk that Helaba can take on.

Risk-bearing capacity

Helaba's procedures for quantifying and containing risks ensure that the primary risks always fall within the risk-taking potential and that its risk-bearing capacity is thus assured. Helaba's risk-bearing capacity is one of the factors considered in defining its risk strategy.

Compliance with regulatory standards

The implementation of regulatory requirements, which proceeds in close consultation with the banking regulator, also has a decisive influence on the risk strategy. Helaba's regulatory capital backing and the determination of the regulatory capital are based on the provisions of the Capital Requirements Regulation (CRR) and take account of the stipulations of the Supervisory Review and Evaluation Process (SREP).

Risk culture

The risk culture at Helaba consists of the attitudes and conduct of Helaba's employees in relation to risk awareness, risk appetite and risk management. The risk culture at Helaba fosters an environment in which risks are identified and consciously handled to ensure that decision-making processes lead to results that comply with the approved risk strategy requirements and reflect Helaba's risk appetite. Helaba's risk culture therefore extends beyond the governance framework and the established controls.

The refinement of the risk culture is an ongoing task for all employees and managers at Helaba. The corporate values adopted by the Board of Managing Directors and encapsulating Helaba's basic values and guiding principles, a needs-based management development programme, a remuneration system based on risk awareness and an open communications policy are also components that have been developed to ensure that relevant national and international standards are taken into account.

Auditing

The Internal Audit function in principle audits all of the activities and processes involved in the operating and business procedures taking account of the scale and risk content of the activities and processes. This helps to promote compliance with the

procedures defined. Assessments of the efficacy and adequacy of the internal control system facilitate the ongoing development and improvement of the risk management processes.

Risk Classification

Risk types

The risk types of relevance to Helaba result directly from its business activities. The structured risk inventory process examines, at annual intervals and – where necessary – in response to relevant developments, which risks have the potential to cause material damage to the net assets (including capital resources), financial performance or liquidity position of the Helaba Group and Helaba Bank. The following primary risk types have been identified for the Helaba Group and Helaba Bank (real estate risk excepted).

- The default risk or credit risk is defined as the potential economic loss that can arise as a result of non-payment by or a deterioration in the creditworthiness of borrowers, issuers, counterparties or equity investments and as a result of restrictions on cross-border payment transactions or performance (country risk).
 - The potential economic loss is determined using internal or external credit assessments and risk parameters assessed by Helaba itself or set out in regulatory specifications.

- The default risk does not include credit standing risks, which are mapped in the market risk under the residual risk and the incremental risk.
- The equity risk the potential economic loss as a result of non-payment by or a deterioration in the creditworthiness of an equity investment – that is not managed at the level of the individual risk types also forms part of the default risk. Such developments can lead to a decline in the value of the holding, to the reduction or cancellation of dividend payments, to loss transfers and to contribution, margin call and liability obligations.
- The market risk is the potential economic loss as a result of disadvantageous movements in the market value of exposures due to changes in interest rates, exchange rates, share prices and commodity prices and their volatility. In this context changes in interest rate levels in one market segment lead to general interest rate risks, specific interest rate changes (for example on the part of an issuer) lead to residual risks and

changes in the price of securities subject to a credit rating as a result of rating changes (including default) lead to incremental risks.

- The liquidity and funding risk is broken down into three categories. The short-term liquidity risk is the risk of not being able to meet payment obligations as they fall due. Structural liquidity risks result from imbalances in the medium- and long-term liquidity structure and a negative change in the organisation's own funding curve. Market liquidity risks result from the insufficient liquidity of assets, with the consequence that positions can be closed out only, if at all, at a disproportionately high cost. The liquidity risks associated with off-balance sheet transactions lead to short-term and/or structural liquidity risks depending on their precise nature.
- The operational risk is defined as the risk of loss resulting from inadequate or failed internal processes, people and systems or from external events. Reputation risk falls into this category in circumstances where the origin of the reputation risk can be traced back to an operational risk. Operational risk also includes the following risks:
 - Legal risk is defined as the risk of loss for the Bank resulting from infringements of legal provisions that have the potential to result in legal proceedings or internal actions to avert such losses. Breaches of contract relating to matters of creditworthiness (for example in the case of loan contracts) do not fall within this definition.
 - As a component of operational risk, conduct risk is defined as the current or potential risk of loss for an institution as a result of an inappropriate offer of financial (banking) services, including cases of intentional or negligent misconduct.
 - There are two distinct aspects to model risk for the Helaba Group.
 - 1. One involves the risk of own funds requirements being underestimated as a result of the use of models to quantify risks. This is in part a reflection of the fact that a model can never entirely capture reality. This aspect of model risk is mapped in the Helaba Group by means of a risk exposure surcharge for the primary risk types in economic risk containment.
 - 2. The other aspect of model risk involves the risk of losses associated with the development, implementation or inappropriate use of a different model (that is to say a model of a type other than that referred to directly above) by the institution for the purposes of decision making. This

aspect of model risk is factored into operational risk.

- IT risk is defined as the risk of loss resulting from the operation and development of IT systems (for example technical implementation of functional requirements and technical design activities for the provision, support and development of software and hardware). The risk of loss relates to situations in which the availability, confidentiality or integrity of data is compromised or in which unforeseen additional expenditure is incurred for data processing.
- Information security risk (IS risk) as a component of operational risk encompasses the risk of loss as a result of information that merits protection being compromised by the exploitation of technical, process or organisational weaknesses. The potential loss in this case stems from the availability, confidentiality or integrity of information being compromised, from unforeseen additional expenditure being incurred for data processing and from external attacks (cyber crime).
- Outsourcing risk as a component of operational risk is defined as the risk of loss resulting from contract, supplier and performance risks and risks associated with a failure to comply with regulatory requirements that can arise when procuring services externally.
- The business risk is the potential economic loss attributable to possible changes in customer behaviour, in competitive conditions in the market or in general economic conditions.
 Damage to Helaba's reputation could also trigger a change in customer behaviour.
- The reputation risk involves the possibility of a deterioration in Helaba's public reputation in respect of its competence, integrity and trustworthiness as a result of perceptions of the individuals having a business or other relationship with the Bank. The material consequences of reputation risks impact on the business and liquidity risk and are accordingly considered in the risk-bearing capacity under these two risk types.
- Real estate risk comprises the real estate portfolio risk the potential economic loss from fluctuations in the value of an entity's own real estate and the real estate project management risk associated with project development business. Risks associated with the provision of equity and loan capital for a project are excluded from this risk type, as are risks associated with real estate finance.

Risk Concentrations

Risk concentrations can occur both within a single risk type and across different risk types. The areas responsible for risk monitoring are charged with managing - that is to say identifying, quantifying, containing and monitoring – risk concentrations and reporting on identified risk concentrations at Helaba in line with their respective accountability for major risk types, risk-bearing capacity and stress tests.

Risk Report

Both concentrations within a risk type (intra concentrations) and concentrations across risk types (inter concentrations) are analysed and integrated into the risk management reporting and decision-making processes. No risk-mitigating diversification effects between the risk types are applied in the risk-bearing capacity calculation. The design of the extreme market dislocation stress scenarios across all risk types, moreover, implicitly takes account of the main risk concentrations between risk types of significance for Helaba.

Risk Management Process

Risk management at Helaba comprises four elements that are to be regarded as consecutive phases in a single continuous process.

1. Risk identification

The risks affecting Helaba and the companies included in risk management at Group level are identified continuously as an integral part of daily operations. Once identified, each risk is assigned to the relevant risk type. Comprehensive identification and incorporation into existing risk measurement systems and the associated risk monitoring processes are particularly important in connection with the introduction of new products and complex transactions. The central monitoring units are involved in the authorisation of new products as part of the New Product Process for lending business and trading business. The risk inventory process to be completed for the Helaba Group annually and on an ad-hoc basis also helps to identify previously unknown risks and ensure that any of material significance are incorporated into the risk management process.

2. Risk quantification

Effective mapping of individual transactions and risk parameters in the risk measuring systems enables qualitatively and quantitatively robust risk measurement and assessment for the various risk types. A variety of models, methods and processes are used for this purpose. The Bank applies corresponding premiums and discounts to cover the model risk that results from the use of models and is confirmed in the course of validations.

3. Risk steering

The information obtained in the risk identification and quantification phases provides the basis for risk containment by the local management units. Risk containment encompasses all of

the measures implemented in order to reduce, limit, avoid and transfer risks and keep risk exposure within the limits defined by the Board of Managing Directors.

4. Risk monitoring/controlling and reporting

A comprehensive and objective reporting system keeps the relevant people within the organisation apprised of the existing risks as part of an independent risk controlling structure. The

methods of the preceding process phases and the quality of the data used are also reviewed in this phase and plausibility checks are carried out on the results.

Risk Management Structure

Boards and committees involved

The Helaba Board of Managing Directors is responsible for all of the risks to which the Bank is exposed and for implementing the risk policy throughout the Group. The Board of Managing Directors has also established a Risk Committee to implement and monitor Helaba's risk strategy, first and foremost, and to aggregate all of the risks - that is to say the default risks, market and liquidity risks, operational risks, business risks and real estate risks - assumed across the Bank and evaluate their combined implications. The Risk Committee is charged with identifying risks within the Helaba Group at the earliest possible stage, designing and monitoring the calculation of risk-bearing capacity and deriving measures to avoid risk and generate containment mechanisms for risk management. It also adopts the containment and quantification methods employed by the various units and assesses the appropriateness of the tools applied in light of the extent of the risk.

The Risk Committee is complemented by the Asset/Liability Management Committee, the Credit Committee of the Board of Managing Directors (VS-KA) and the Credit Management Committee (KMA). The Asset/Liability Management Committee has responsibility for monitoring market risks, including the associated limit

utilisation, and containing the strategic market risk portfolio and the portfolio of non-interest-bearing liabilities. while the Credit Committee of the Board of Managing Directors is responsible for credit and settlement risks associated with counterparties. The Credit Management Committee is charged with the containment of default risks for the entire portfolio and of syndication risks, placement risks and country risks.

Appointments to the committees and the committees' duties, jurisdiction and responsibilities are governed in separate rules of procedure approved by the Board of Managing Directors.

The organisational guidelines specify that the approval of the entire Board of Managing Directors or of the Supervisory Board or one of its committees must be obtained for decisions on matters of particular significance such as acquiring, changing or disposing of equity investments, granting loans above a certain threshold and defining the cumulative limit for market risks. The Bank's Charter, moreover, requires that any decision to take on or make changes to strategic equity investments involving a stake in excess of 25 % also be approved by the Board of Public Owners.

Risk management at Group companies

Companies belonging to the Group are incorporated into risk management activities at Group level by taking account of the risks established in the course of the annual or, where applicable, an ad-hoc risk inventory. The risk inventory process identifies risks at the level of Helaba's direct equity investments, with each of these Group companies measuring the cumulative risk across its own organisation including its own equity investments. The

starting point for determining inclusion is all direct equity investments of Helaba Bank under commercial law plus special purpose entities and special funds. The regular risk inventory covers the companies belonging to the Group for which there exists a material legal or economic reason for inclusion. The list of companies to be included is drawn up with reference to a catalogue of criteria. Companies belonging to the Group that are

not included in the risk inventory are considered through the mechanism of the residual equity risk.

The outcome of the materiality assessment conducted as part of the risk inventory process is used to determine which Group companies are included in risk management at Group level with which risk types and which Group companies are considered only through the mechanism of the residual equity risk. Helaba (with WIBank and LBS) and Frankfurter Sparkasse were included

in their entirety in risk management at the level of individual

risks in 2017. Other companies belonging to the Group are in-

cluded in risk management at the level of individual risks in line with their primary risk types.

Companies belonging to the Group must in addition establish an appropriate risk management process for any of their own risks that are assigned to the risk type at Group level. The officers responsible for the relevant risk types and methods stipulate precisely how risks are to be included. The mode of inclusion in the methods used in the risk management process depends on the risk type.

Principal risk monitoring areas

The responsibilities of the organisational units follow a "three lines of defence" policy. In terms of governance, this policy sets out roles and responsibilities to ensure there is independent monitoring and internal auditing of the effectiveness of the risk containment and monitoring functions that have been implemented. At Helaba Bank, including LBS and WIBank, and in the Group companies, the containment of risks in the first line of defence is separated in terms of disciplinary and organisational reporting lines from the independent monitoring of risks in the second line of defence. The three lines of defence policy is implemented at Helaba Bank as follows:

First line of defence (LoD 1) -

For the relevant value creation processes, the profit-and-loss and risk responsibility lies with the front-office units (lending and trading units). These units are responsible for containing the de-

fault, market, liquidity and real estate risks. Each unit generally acts as a first line of defence for certain non-financial risks, especially operational risk.

Second line of defence (LoD 2) -

The independent monitoring, risk control and risk reporting functions are covered by units not directly involved in the value chain, specifically the Risk Controlling and Credit Risk Management units.

Third line of defence (LoD 3)

The Internal Audit department carries out audits on a riskoriented basis and completely independently of the value creation processes; these audits review the first two lines of defence to ensure they are fully functioning (effective) and assess compliance with the risk containment processes specified by the Board of Managing Directors, taking into account regulatory requirements.

Internal Audit monitors the implementation of measures in response to external and internal audit findings, including measures that are overdue in terms of the deadline set by audit findings. Internal Audit reports directly to Helaba's full Board of Managing Directors and also on a regular basis to the Supervisory Board and its Audit Committee.

To enable the aforementioned organisational units at Helaba to carry out their assigned responsibilities, the other organisational units must offer appropriate support by providing the necessary information and assistance.

Risk types	Risk-containing units (LoD 1)	Risk-monitoring units (LoD 2)	Reviewing unit (LoD 3)
Default risk including equity risk	Front office units (Lending units, Capital Markets, Asset/Liability Management: Municipal Loans)	Risk Controlling (combined bank, portfolio level) Group Strategy and Central Staff Division (equity risk) Credit Risk Management (individual exposure level and individual portfolio level)	Internal Audit
Market risk	Capital Markets, Asset/Liability Management	Risk Controlling	
Liquidity and funding risk	Capital Markets (money market trading), Asset/Liability Management	Risk Controlling	
Operational risk	All units	Risk Controlling, together with specialist functions ¹⁾ in the following units: Information Technology, Information Security Management, Legal Affairs, Anti-Money Laundering and Fraud Prevention Compliance, Capital Market Compliance, Organisation, Human Resources, Financial Reporting and Taxes	
Business risk	Front office units	Risk Controlling	
Real estate risk	Real Estate Management	Risk Controlling	
Tasks across all risk types	_	Group Controlling (including risk-bearing capacity calculation, capital planning) Risk Controlling (including calculation of potential risk exposures, model governance)	

¹⁾ In addition to the Risk Controlling unit, the specialist functions are responsible for relevant risks (as set out in the risk type breakdown) that are subsumed under operational risk and described in detail in the specific risk strategy for operational risk.

In terms of the three lines of defence principle, the independent risk management system within LBS, WIBank and the Group companies is generally structured in the same way as that at Helaba Bank. Regardless of the overall structure, there may, however, be specific arrangements in place. The relevant units at Helaba Bank are responsible for the integration of activities into

the risk containment and risk monitoring systems of the Helaba Group. LBS and WIBank must also directly apply the requirements applicable to Helaba Bank.

The Group Controlling unit is responsible for carrying out the calculation of risk-bearing capacity across risk types.

Internal Audit

The Internal Audit function, which reports directly to the Board of Managing Directors, examines and assesses the activities and processes of the Bank and of subsidiary companies selected on the basis of risk considerations without need of further instruction. It plans and conducts its audits with risk in mind, paying particular attention to the assessment of the risk situation, the adequacy of processing and the effectiveness of the internal control system.

The scope and result of each audit are documented in accordance with uniform standards. Informative audit reports are supplied to the Board of Managing Directors and the people responsible for the units audited. Internal Audit reports to the Supervisory Board on findings of particular significance every quarter.

Capital Market Compliance Office, Money Laundering and Fraud Prevention Compliance Office, MaRisk Compliance function and Information Security Management function

Risk Management – MaRisk), an Information Security Management function and a Data Protection Officer, all of which report directly to the Board of Managing Directors.

The Capital Market Compliance Office advises the operating units and monitors and evaluates the principles, processes and practices applied against various criteria including, in particular, the requirements of the German Securities Trading Act (Wertpapierhandelsgesetz - WpHG), German Investment Services Conduct of Business and Organisation Regulation (Wertpapierdienstleistungs-Verhaltens- und Organisationsverordnung -WpDVerOV) and German WpHG Employee Notification Regulation (WpHG-Mitarbeiteranzeigeverordnung – WpHGMaAnzV), statements of the German Federal Financial Supervisory Authority (BaFin) and pertinent statements of the European Securities and Markets Authority (ESMA). The Capital Market Compliance Office evaluates inherent risks and checks compliance with the relevant regulatory requirements. It also performs regular risk-oriented monitoring activities using a monitoring plan based on a prior risk analysis, paying particular attention in this regard to the rules prohibiting insider dealing and market manipulation, and identifies and regulates conflicts of interest throughout the Group that pose a potential risk.

The Money Laundering and Fraud Prevention Compliance Office, acting in its capacity as the central authority for the purposes of section 25h KWG, develops internal principles and adequate transaction- and customer-related safeguards and checks to prevent money laundering, the funding of terrorism and other criminal acts. The precautionary organisational measures to be implemented are based in part on the Group risk analysis (money laundering, terrorism financing and fraud prevention) and also in part on the Group Policy. This Group Policy sets out the Group's general ground rules, which reflect the pertinent national and international regulatory requirements. Monitoring software keeps business relationships under constant surveillance. The Money Laundering and Fraud Prevention Compliance Office is also responsible for the implementation of the legal requirements created by the Agreement Between the United States of America and the Federal Republic of Germany to Improve International Tax Compliance (FATCA) and the international Automatic Exchange of Information (AEOI) process.

The MaRisk Compliance function promotes the adoption of effective procedures to implement and ensure compliance with the principal legal rules and stipulations identified in the context of risk and conducts related checks. It also conducts regular checks and analyses in this connection of the adequacy and ef-

ficacy of the business processes and practices associated with the implementation of and compliance with the principal legal rules and stipulations in the Bank.

The Information Security Management function is responsible for ensuring the proper control, coordination and development of information security management in line with the Bank's business strategy, IT strategy and risk management strategy. It identifies and analyses the information security risks to this end using an information security management system (ISMS) and develops relevant measures and checks for sustainable risk reduction and risk monitoring. The Information Security Management function also continuously refines the processes for ensuring that any necessary security requirements arising in connection with relevant laws and regulations (data protection legislation (German Federal Data Protection Act - BDSG, EU General Data Protection Regulation - GDPR), German IT Security Act, German Minimum Requirements for the Security of Internet Payments - MaSI, MaRisk, German Supervisory Requirements for IT in Financial Institutions - BAIT, etc.) are determined and specified, that information protection classifications and infrastructures are analysed regularly and that technical and organisational measures appropriate for this purpose are coordinated to make certain that a proper level of security is maintained at the Bank.

The Data Protection Officer promotes compliance with and implementation of data protection requirements and serves the Board of Managing Directors as a permanent point of contact for any internal and external queries relating to data protection matters. The Data Protection Officer maintains a process overview (section 4g (2) BDSG) and monitors the proper use of data processing programs (section 4g (1) no. 1 BDSG). The Data Protection Officer also carries out prior checks and ensures that training and measures to raise awareness of data protection matters are provided regularly for Bank employees. Helaba is preparing for the introduction of the requirements under the GDPR. To this end, specific tasks, issues and processes are being reviewed and carried out in an implementation project to ensure that compliance with legal requirements is adjusted by the deadline of 25 May 2018.

These independent functions report directly to the Board of Managing Directors. The internal control structures and procedures in place to contain and monitor the specified risks are thus adequate – in terms of both structural and procedural organisation – and effective as required by the applicable regulatory provisions.

Risk-Bearing Capacity

Helaba uses its established procedures for quantifying and containing risks to ensure that all primary risks within the Helaba Group are always covered by risk cover pools and that its risk-bearing capacity is thus assured.

The calculation of risk-bearing capacity across risk types takes into account risk exposures in relation to default risks, market risks, operational risks, business risks and real estate risks. Risk exposures are quantified as part of an economic assessment and the regulatory expected loss (EL) and regulatory capital requirement are calculated using the regulatory measurement specifications. A capital deduction from the regulatory EL/impairment comparison is taken into account when quantifying the regulatory capital.

The liquidity horizon (for liquidity risks) is also reported in addition to the risk-bearing capacity based on cover pools.

Risk-bearing capacity is presented on the basis of a time frame of one year and both risk exposures and risk cover pools are designed and quantified for this period.

The scenarios applied comprise a base scenario, which maps the risk-bearing capacity as at the reporting date, plus historical and hypothetical stress scenarios whose implications for the risk-bearing capacity are regularly investigated. These scenarios include a macroeconomic stress scenario and a scenario simulating extreme market dislocation on the basis of observed market behaviour during a global financial crisis. Inverse stress tests are also conducted.

Helaba's Group calculation of risk-bearing capacity maps two distinct situations reflecting the regulatory requirements stipulating a going-concern approach and a gone-concern approach.

The going-concern approach aims to verify that the minimum capital requirements specified by the regulator can be satisfied even if expected and unexpected losses are incurred. Risk exposures are quantified with a 95.0 % confidence level for this purpose. The calculation of risk-bearing capacity under the gone-concern approach is intended to demonstrate that the Helaba Group's capital is sufficient to satisfy all creditors in full even in the event of exceptional and heavy losses being incurred (expected and unexpected losses at a confidence level of 99.9 %).

The going-concern approach involves comparing the total economic risk exposures according to the Group calculation of risk-bearing capacity against a sustainable result before risks and total own funds not committed for regulatory purposes (minus an internally defined risk buffer, depending on the scenario). The going-concern approach also regularly quantifies the implica-

tions of the stress scenarios for the regulatory capital requirement and regulatory own funds in order to analyse the impact on the regulatory capital ratios.

Helaba applies particular weight to the going-concern approach, which focuses on compliance with the regulatory capital ratios, in its capital allocation decisions and allocates regulatory capital to divisions and Group units on the basis of the associated anticipated changes in capital ratios. This ensures consistency between capital allocation assuming full utilisation of the limits and the result thus produced in the calculation of risk-bearing capacity. In addition, the economic risk exposures are limited to ensure that, if the allocated regulatory capital is utilised at the same time as the economic risk exposures, the capital does not fall below the internally specified minimum capital requirements even if economic risks materialise.

The gone-concern approach draws on an economic cover pool to cover the internal capital requirement. This pool takes into account the cumulative consolidated net profit on the reporting date, the equity capital and the subordinated debt under IFRS. Cover pool components are also adjusted in accordance with economic criteria. The gone-concern approach does not treat silent reserves as a cover pool.

The risk-bearing capacity assessment for the Group covering all risk types reveals that the existing risk cover pools once again exceeded the quantified risk exposures by a substantial margin at the end of 2017, underlining Helaba's conservative risk profile. The same applies in respect of the calculation of risk-bearing capacity for Helaba Bank.

The base scenario of the going-concern approach for the Group shows a capital buffer of ε 2.6 bn (31 December 2016: ε 3.5 bn) with respect to the economic risk exposures taking account of an internal risk buffer. The capital buffer with respect to the economic risk exposures under the gone-concern approach for the Group amounts to ε 7.7 bn (31 December 2016: ε 7.1 bn).

The capital ratios achieved under the simulated stress scenarios exceed the regulatory minimum requirements by a significant margin.

Helaba additionally conducts two inverse stress tests to investigate what nature of event could jeopardise its continued existence. The associated scenarios, "minimum capital requirements not met" and "illiquid", examine the implications of a variety of economic developments that could result in Helaba being unable to comply with the minimum capital requirements specified by the regulator or consuming its liquidity reserves. There is currently no indication of these scenarios becoming a reality.

Other deposit security mechanisms

There are other deposit security mechanisms in addition to the risk cover pool. Helaba is a member of the Reserve Fund of the Landesbanken and Girozentralen and is thus included in the Sparkassen-Finanzgruppe's protection scheme, which comprises the eleven regional Sparkasse support funds, the aforementioned reserve fund and the deposit security reserve fund of the Landesbausparkassen.

The most notable features of this protection scheme are the way that it safeguards the viability of the affiliated institutions, especially their liquidity and solvency, its risk monitoring system for the early detection of specific risk profiles and its use of a method based on risk parameters defined by the supervisory authorities to calculate the amounts to be paid into the protection scheme by the various institutions. The legally dependent Landesbausparkasse Hessen-Thüringen, the subsidiary Frankfurter Sparkasse, and Frankfurter Bankgesellschaft (Deutschland) AG, which is a subsidiary of Frankfurter Bankgesellschaft (Schweiz) AG (which in turn is a subsidiary of Helaba), are also directly integrated into this protection scheme.

The Sparkassen-Finanzgruppe scheme includes a deposit guarantee scheme to protect qualifying deposits up to a value of \in 100,000 per customer as well as safeguarding the viability of the affiliated institutions themselves. The deposits thus protected at the Helaba Group amount to \in 15.6 bn in total (31 December 2016: \in 15.1 bn). The German Federal Financial Supervisory Authority (BaFin) has recognised the Sparkassen-Finanzgruppe's institutional protection scheme as a deposit guarantee scheme for the purposes of the German Deposit Guarantee Act.

Helaba and Frankfurter Sparkasse are also affiliated to the Reserve Fund of the Sparkassen- und Giroverband Hessen-Thüringen under the terms of their Charters. The reserve fund provides further protection in the event of a default in addition to the nationwide Joint Liability Scheme. It covers the liabilities of Helaba and Frankfurter Sparkasse to customers, including banks, insurance companies and other institutional investors, and their securitised liabilities. Liabilities that serve or have served at the institutions as components of own funds pursuant to section 10 KWG, such as asset contributions of dormant shareholders, liabilities under profit participation rights and subordinated liabilities, are not covered irrespective of their remaining term. The total volume of the fund is equal to 0.5% of the affiliated institutions' total risk exposure amount as defined by article 92(3) CRR and stood at € 518 m at the end of 2017 (31 December 2016: € 522 m). The total contributions paid in cash as at the same date amounted to € 442 m (31 December 2016: € 410 m).

The Sparkassen- und Giroverband Hessen-Thüringen has undertaken to make up the shortfall between the amount actually paid in and the full amount should the fund be required before such time as the full amount has been contributed.

Rheinischer Sparkassen- und Giroverband (RSGV) and Sparkassenverband Westfalen-Lippe (SVWL) have each also unilaterally set up an additional regional reserve fund for Helaba.

Development institution WIBank, which is organised as a dependent institution within Helaba, enjoys the direct statutory guarantee of the State of Hesse as regulated by law and as permitted under EU law on state aid.

Default Risk

Lending business is one of Helaba's core activities and the acceptance, control and containment of default risks accordingly constitutes one of its core competencies. Events in the market and developments in the regulatory environment for banks are together generating a continuous stream of new challenges for internal default risk management, making rigorous examination of the existing procedures absolutely essential.

Guiding these steps is a comprehensive and universal risk strategy derived from the business strategy. The specific risk strategy for default risks defines the risk propensity, differentiated by product, customer segment and risk type, for every business segment. It is reviewed annually.

Basel III/CRR

Helaba applies the IRBA. The corresponding regulatory requirements as set out in Basel III/CCR are implemented in Helaba's procedures and systems with the internal rating methods (default rating) for the lending portfolio, the Collateral Management

System, the credit loss database, which is used to record and analyse the default portfolio and the specific loan loss allowances, and a regulatory calculation module.

Risk monitoring using the global limit system

Helaba employs a global limit system that records counterparty-specific default risks promptly in a structured and transparent manner. The system uses counterparty limits based on a combination of the creditworthiness (rating) of counterparties and the Bank's risk-bearing capacity.

Cumulative limits for each borrower are recorded in the global limit system at Group level to help monitor, limit and contain default risks. All types of loans in accordance with Article 389 et seq. of the CRR made to borrowers in both trading and banking book activities are counted against these cumulative limits. Advance payment and settlement risks attributable to foreign currency and securities transactions, current account intraday risks, creditor risks associated with direct debits and what are referred to as "additional risks from constructs" are approved as commercial risks and counted against separate limits.

The approved total limits are allocated to individual borrowers, product categories and the operating divisions concerned in accordance with the application for approval. The utilisation of the individual limits is monitored on a daily basis and appropriate measures are initiated immediately if any limit is exceeded.

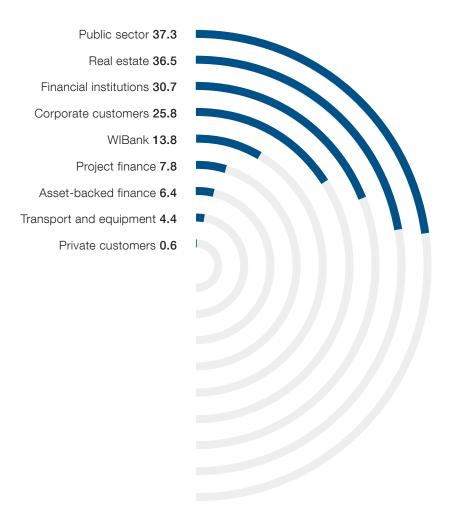
Swaps, forward transactions and options are counted towards the total limit at their credit equivalent amounts based on an internal add-on method. The Risk Controlling unit validates and, where appropriate, adjusts the add-ons once a year or on an ad hoc basis (for example in the event of market turmoil). All other trading book positions (for example money market trading and securities) are valued at market prices.

Creditor risks associated with direct debits and secondary risks resulting from leasing commitments (lessees) or guarantees received are also recorded for the relevant entity bearing the economic risk as indirect commercial risks.

Chart 1 shows the total volume of lending as at 31 December 2017 comprising drawings and unutilised committed credit lines of Helaba Bank totalling \in 163.3 bn (31 December 2016: \in 165.6 bn), broken down by portfolios. The total volume of lending is the risk exposure value calculated in accordance with the legal provisions applicable to large exposures before applying the exemptions in relation to calculating utilisation of the large exposure limit and before applying credit mitigation techniques.

Total volume of lending by portfolios (Helaba Bank) Chart 1

in € bn



Helaba's lending activities as at 31 December 2017 focused on the following portfolios: public sector, real estate and financial institutions (especially in the banking sector).

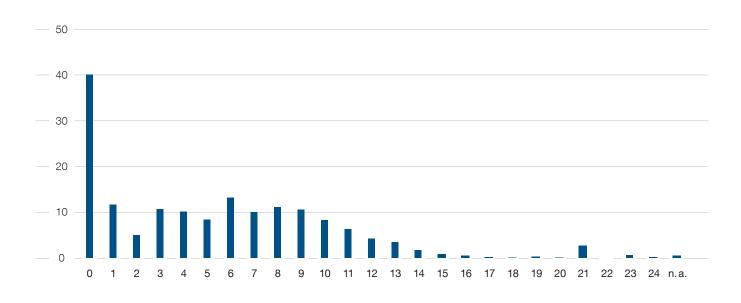
Creditworthiness/risk appraisal

The Bank employs 14 rating systems developed together with DSGV or other Landesbanken and two rating systems developed internally. Based on statistical models, these systems classify loan exposures, irrespective of the customer or object group, by the fixed probability of default (PD) using a 25-point cardinal default rating scale.

Chart 2 shows the total volume of lending in Helaba Bank of \in 163.3 bn (31 December 2016: \in 165.6 bn) broken down by default rating category.

Total volume of lending by default rating category (Helaba Bank) Chart 2

in € bn



Collateral

Like the creditworthiness of borrowers or counterparties, the collateral arrangements (or general credit risk reduction techniques) available are of major importance when determining the extent of default risks. Collateral is measured in accordance with the Bank's lending principles. The measurement is adjusted as part of the regular or ad-hoc monitoring process if there are any changes in factors relevant for measurement purposes.

Helaba's Collateral Management System meets the necessary conditions to allow full advantage to be taken of the comprehensive opportunities for recognising credit risk reduction techniques that enhance shareholders' equity in accordance with the CRR. It provides the data resources required to verify and distribute the assets eligible as collateral to the risk exposures secured.

Country risks

The country risk consists of transfer, conversion and event risks (such as delivery risks). Helaba has a uniform methodology for the internal measurement and allocation of country risks based on the entity bearing the economic risk. The risk initially assigned to the borrower's country of domicile in accordance with the strict domicile principle is accordingly transferred, subject to certain conditions, to the country of domicile of the parent company of the Group, the lessee or, in the case of cash flow structures and when collateral is involved, to the country of the entity bearing the economic risk.

The country risk system is the central tool for the comprehensive, timely and transparent risk-oriented recording, monitoring and containment of country risks. All of Helaba's lending and trading units, including subsidiaries Frankfurter Sparkasse, Frankfurter Bankgesellschaft (Schweiz) AG and Helaba Asset Services, are in-

volved in country risk containment. The total country risk, excluding the countries of the euro zone, may not exceed six times the liable capital of the Helaba group of institutions. As of 31 December 2017, utilisation was less than three times the liable capital.

The Board of Managing Directors defines country limits for all countries apart from a handful of euro zone countries and certain other countries considered to be first-class borrowers in respect, in particular, of transfer risks (currently Switzerland, the UK, the USA, Denmark, Sweden and Norway). The overall limit assigned to a country is subdivided into a lending limit and a trading limit. The country risks for long-term transactions are also subject to additional sub-limits.

The internal rating method for country and transfer risks provides 25 different country rating categories based on the uniform master scale used throughout the Bank. All classifications are established at least annually by the Economics and Research department and ultimately defined by the Credit Risk Management unit. The Credit Management Committee distributes a country limit proposal on this basis factoring in bank-specific considerations and relevant factors relating to business policy and risk methodology. The entire Board of Managing Directors then sets the limits for the individual countries based on this proposal.

The Bank has no defined country limits for countries falling into the weakest rating categories (22–24). The transfer, conversion and event risks of Helaba Bank from loans issued to borrowers based outside Germany amounted to € 43.6 bn (31 December 2016: € 46.4 bn), most of which was accounted for by borrowers in Europe (83.5%) and North America (14.2%). As at 31 December 2017, 75.0% (31 December 2016: 73.7%) of these risks were assigned to country rating classes 0 and 1 and a further 25.0% (31 December 2016: 26.2%) came from rating categories 2–13. Just 0.1% (31 December 2016: 0.1%) fell into rating class 14 or worse.

Exposures in the UK

Helaba's net exposure to borrowers in the United Kingdom across the narrow Group companies amounted to $\[mathcal{\in}$ 7.3 bn as at 31 December 2017 (31 December 2016: $\[mathcal{\in}$ 7.9 bn). The United

Kingdom's vote to leave the EU (Brexit) otherwise had no significant effect on the level of default risk.

Credit risk processes and organisation

The MaRisk contain differentiated rules in respect of the organisation of lending business, of lending processes and of the design of the methods used to identify, quantify, contain and monitor risks in lending business.

The Board of Managing Directors has defined the main requirements of business policy regarding structural and procedural organisation in lending business in separate organisational guidelines for lending business.

Approval procedure

The approval procedure followed by the Bank ensures that no credit risks are entered into without prior approval. The rules of procedure for the Board of Managing Directors state that loans above a certain value require the approval of the Supervisory Board Risk and Credit Committee. Commitments in amounts below this value are approved at different authorising levels (Board of Managing Directors, Credit Committee of the Board of Managing Directors, individual members of the Board of Managing Directors, staff members) depending on the amounts involved. Loans are approved on the basis of detailed risk assessments. In accordance with the MaRisk, the loan documents in what is designated risk-relevant business always comprise two independent opinions, one from the relevant front office unit and one from the relevant back office unit. The representative of

the relevant back office unit also always has a right of veto in this connection as part of an escalation process. The ultimate decision rests with the entire Board of Managing Directors.

The procedure also takes account of the concentration limits derived from the Bank's risk-bearing capacity, which place an additional limit on exposures in line with the default rating category of the economic group of connected clients. All loans also have to be reviewed at least once every twelve months. Mechanisms for ensuring on a daily basis that limits are not exceeded include the use of the global limit system, which aggregates all loans (credit lines and utilisations) extended by the narrow Group companies for each group of connected clients.

Quantifying default risks

For regulatory purposes, expected and unexpected default risks are quantified using the regulatory calculation module. Expected default risks are treated for calculation purposes on a transaction-by-transaction basis in the form of the expected loss. The calculation for regulatory purposes is carried out using the internal rating methods and regulatory loss given default (LGDs). The equity to be held available in accordance with the CRR to cover unexpected losses is also calculated on a transaction-by-transaction basis and is used for containment purposes for both the specific transaction and the risk capital.

Default risks are determined for the purposes of internal containment using a value-at-risk approach with a CreditMetrics-based simulation method (Monte Carlo simulation) factoring in migration and LGD risks. The value-at-risk calculated corresponds to what is deemed, with a certain confidence level, to be the upper threshold of the potential loss of a portfolio or position within a period of one year.

The risk parameters applied include internally generated LGD estimates and empirically measured correlation values as well as the internal rating method. The overall risk assumes that the various different losses occur simultaneously. The value-at-risk (VaR) calculated using the risk model provides a measure of the maximum loss (expected and unexpected) that will not be exceeded, with a probability of 95.0% (going-concern approach) or 99.9% (gone-concern approach), on the basis of the underlying historical observation period of one year. Factoring in empirical correlations provides a way to map the simultaneous occurrence of discrete credit events (systematic risk).

The expected and unexpected losses quantified in this way are assessed against various scenarios to determine the impact of corresponding stress situations. The risk parameters are modelled scenario by scenario for this purpose.

The base scenario of the risk-bearing capacity calculation shows an economic risk exposure from default risks of \in 572 m (31 December 2016: \in 561 m) for the Group.

Allowance for losses on loans and advances

An appropriate allowance for losses on loans and advances is created for default risks. The adequacy of the allowance is reviewed regularly and adjustments are made where necessary.

Equity Risk

The equity risk category brings together those risks attributable to equity investments whose individual risk types are not considered separately in risk controlling activities by risk type. Equity risks do not have to be considered for an equity investment if all risk types of relevance for the equity investment concerned are integrated into Group-wide risk management (at the level of individual risks) in line with their relative significance and the relevant legal options. Financial instruments classified under the CRR as equity exposures are also reported as equity risks alongside the equity investments under commercial law.

The risk content of each individual equity investment is classified with regard to value using a two-phase catalogue of criteria

(traffic-signal method). In addition, the risk assessment is based on the appraisal and development of the rating of the company concerned within the framework of the Bank's internal rating method. Equity risks are reported quarterly to the Risk Committee of the Board of Managing Directors and the Risk and Credit Committee of the Supervisory Board.

The composition of the equity investments portfolio is virtually unchanged from year-end 2016. The base scenario of the going-concern approach for the risk-bearing capacity calculation shows an economic risk exposure of $\mathfrak E$ 11 m (31 December 2016: $\mathfrak E$ 10 m) for the Group from equity risk.

Market Risk

Risk containment

Helaba manages market risks for the trading book and the banking book as part of its overall bank management. Clearly defined responsibilities and business processes create the necessary conditions for effective limitation and containment of market risks. The subsidiaries are integrated into the containment process as part of group-wide risk management according to a graduated system based on the risk inventory process in line with the specific business activities involved. Attention in this area focuses principally on subsidiaries Frankfurter Sparkasse and Frankfurter Bankgesellschaft (Schweiz) AG. Market risks are quantified using Helaba's own methods.

Trading activities focus for strategic purposes on customer-driven business, which is supported by a demand-led product range. Responsibility for containing trading book exposures rests with the Capital Markets unit, while the Asset/Liability Management unit has responsibility for funding and for the management of the interest rate and liquidity risks in the banking book. The own issues repurchase portfolio belonging to the trading book also falls under the jurisdiction of the Asset/Liability Management unit.

Limitation of market risks

Helaba employs a uniform limit structure to limit market risks. The process through which limits are allocated involves the Risk and Credit Committee of the Supervisory Board as well as the Bank's internal corporate bodies. The cumulative limit defined for market risks, which is proposed by the Board of Managing Directors on the basis of the Bank's risk-bearing capacity, must be approved by the Supervisory Board Credit Committee.

Acting on the recommendation of the Asset/Liability Management Committee, the Risk Committee allocates limits to the risk-incurring business units and the various types of market risk within the scope of the defined cumulative limit for market risks. In addition

separate limits are defined for the trading book and the banking book. Responsibility for the onward allocation of limits to Helaba's subordinate organisational units and its various sites rests with the divisions to which a limit has been assigned. Stop-loss limits and volume limits are also used independently in the trading units to limit market risks.

Compliance with the cumulative market risk limit was maintained at all times in the year under review and there were no limit violations at the main trading book and banking book aggregation stages (both Bank and Group) or for the individual market risk types.

Risk monitoring

The Risk Controlling unit is responsible for identifying, quantifying and monitoring market risks. This responsibility includes checking transactions for market conformity and determining the economic profit or loss as well as risk quantification. In addition, the reconciliation statement with external Accounting is prepared.

Continuous functional and technical development of the methods and systems used and intensive data entry play a key role in ensuring that Helaba's market risks are recorded properly. A special process owned by the New Products Committee has to be completed whenever a new product is introduced. New products must be incorporated correctly into the required systems for position recording, processing, profit or loss determination, risk

quantification, accounting and reporting before they can gain authorisation.

A comprehensive reporting regime ensures that the relevant members of the Board of Managing Directors and the position-keeping units are notified daily of the risk figures calculated and the economic profit and loss generated on the basis of current market prices. Information about the current risk and earnings situation is in addition provided weekly to the entire Board of Managing Directors and the Asset/Liability Management Committee and monthly to the Risk Committee. Any breach of a defined limit triggers the escalation process to limit and reduce the associated risks.

Quantification of market risks

Market risks are quantified using a money-at-risk approach backed up by stress tests, the measurement of residual risks, sensitivity analyses for credit spread risks and the assessment of incremental risks for the trading book. The money-at-risk (MaR) figure corresponds to what is deemed, with a certain confidence level, to be the upper threshold of the potential loss of a portfolio or position due to market fluctuations within a prescribed holding period.

The risk measurement systems employed at Helaba for each of the various types of market risk (interest rates, share prices and foreign exchange rates) all use the same statistical parameters in order to facilitate comparisons across the different risk types. This also makes it possible to aggregate the risk types into an overall risk. The overall risk assumes that the various different losses occur simultaneously. The MaR figure calculated using the risk models provides a measure of the maximum loss that will not be exceeded, with a probability of 99.0 %, on the basis of the underlying historical observation period of one year and a holding period for the position of ten trading days.

The summary below presents a reporting date assessment of the market risks (including correlation effects between the portfolios) taken on as at the end of 2017 plus a breakdown by trading book and banking book. The linear interest rate risk is the most

significant of the market risk types. The fall in the linear interest rate risk is primarily attributable to a modification of the model in the second quarter. In addition to improving the modelling of trends in interest rates in the environment of low interest rates, Helaba also broadened the yield curve universe. Various countryand rating-dependent government, financials and corporate yield curves are also used alongside swap and Pfandbrief curves for measurement purposes. Euro positions account for 86 % (31 December 2016: 90%) of the linear interest rate risk for the overall portfolio of the narrow Group companies, US dollar positions 8% (31 December 2016: 6%). In the field of equities, the focus is on securities listed in the DAX and DJ Euro Stoxx 50. The main foreign currency risks are attributable to US dollar, Canadian dollar and sterling positions. Residual risk amounted to € 10 m for the Group (31 December 2016: € 12 m). The incremental risk in the trading book amounted, with a time horizon of one year and a confidence level of 99.9 %, to € 166 m (31 December 2016: € 136 m). The base scenario of the going-concern approach for the risk-bearing capacity calculation shows an economic risk exposure of € 239 m (31 December 2016: € 395 m) for the Group from market risks. The year-on-year decline was largely attributable to the significant fall in linear interest rate risk, although some of this fall was offset by a slight rise in incremental risk.

Group MaR by risk type in € m

	Total risk		Interest rate risk		Currer	ncy risk	Equities risk		
	31.12.2017	31.12.2016	31.12.2017	31.12.2016	31.12.2017	31.12.2016	31.12.2017	31.12.2016	
Total	45	92	39	88	1	0	5	4	
Trading book	15	28	13	26	0	0	2	2	
Banking book	39	67	35	64	0	0	4	2	

All risk measuring systems are based on a modified variancecovariance approach or a Monte Carlo simulation. The latter is used in particular for mapping complex products and options. Non-linear risks in the currency field, which are of minor significance at Helaba, are monitored using sensitivity analyses.

Internal model in accordance with the Capital Requirements Regulation (CRR)

Helaba calculates the regulatory capital required for the general interest rate risk using an internal model in accordance with the CRR. This model, which consists of the risk measurement systems

MaRC² (linear interest rate risk) and ELLI (interest option risk), has been approved by the banking regulator.

Market risk in the trading book

All market risks are calculated daily on the basis of the end-of-day position of the previous trading day and the current market parameters. Helaba also uses the parameters prescribed by the regulatory authorities for internal risk management. Chart 3 shows the MaR for the trading book (Helaba Bank) for the 2017 financial year. The average MaR for 2017 as a whole was \in 19 m

(2016 as a whole: \in 25 m), the maximum MaR was \in 32 m (2016 as a whole: \in 33 m) and the minimum MaR was \in 14 m (2016 as a whole: \in 19 m). The fall in risk in the reporting year compared with 2016 is largely explained by the modification of the model used for linear interest rate risk to improve its ability to reflect the low level of interest rates.

Daily MaR of the trading book in financial year 2017 Chart 3





Helaba's international branch offices plus Frankfurter Bankgesellschaft (Schweiz) AG and Frankfurter Sparkasse make the most recent business data from their position-keeping systems available to Group headquarters in a bottom-up process so that consolidated MaR figures can be calculated for the Group. The market parameters, in contrast, are made available in a standard form right across the Group in a top-down process. This arrangement means that risk quantification can be performed not just centrally at headquarters, but also locally at the sites.

The summary below shows the average daily MaR amounts for the trading book.

Average MaR for the trading book in financial year 2017

ø MaR in € m

	Q1		Q1 Q2			Q3 C		Q4 Total		tal
	2017	2016	2017	2016	2017	2016	2017	2016	2017	2016
Interest rate risk	26	25	15	22	13	21	12	25	17	23
Currency risk	0	0	0	0	1	0	1	0	0	0
Equities risk	2	2	2	2	2	2	2	2	2	2
Total risk	28	28	18	24	16	23	15	27	19	25

Number of trading days: 250 (2016: 253)

The annual average MaR for the trading book for Frankfurter Sparkasse and Frankfurter Bankgesellschaft (Schweiz) AG remains unchanged at ϵ 0 m in each case.

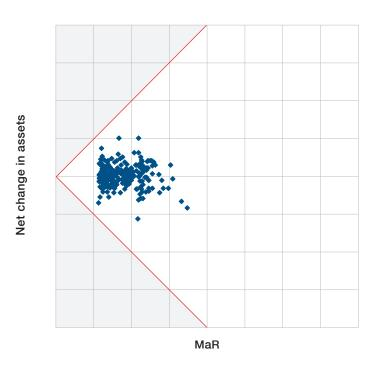
Back-testing

Helaba carries out clean back-testing daily for all market risk types to check the forecasting quality of the risk models. This involves determining the MaR figure for a holding period of one trading day with a one-tailed confidence level of 99% and a historical observation period of one year. The forecast risk figure is then compared with the hypothetical change in the net value of the trading book, which represents the change in the value of the portfolio over one trading day for an unchanged position and on

the basis of new market prices. Any case in which the decrease in the net value of the trading book exceeds the potential risk figure constitutes a back-testing outlier.

Chart 4 shows the back-testing results of the Helaba risk models for the trading book across all types of market risk in financial year 2017. No negative outliers occurred (2016: no negative outliers).

Back-testing for the trading book in financial year 2017 Chart 4



The internal model for the general interest rate risk produced no negative outliers in 2017 in regulatory back-testing (2016: no negative outliers).

Stress test programme

A proper analysis of the effects of extraordinary but not unrealistic market situations requires the use of stress tests in addition to the daily risk quantification routine. Various portfolios are remeasured regularly under the assumption of extreme market scenarios. Portfolios are selected for stress testing on the basis of the level of exposure (significance) and the presence or absence of risk concentrations unless specific banking regulatory provisions apply. Stress tests are carried out daily on Helaba's options book. The results of the stress tests are included in market risk reporting to the Board of Managing Directors and are taken into consideration in the limit allocation process.

Methods available for use in stress testing include historical simulation, Monte Carlo simulation, a modified variance-covariance approach and a variety of scenario calculations – including those based on the main components of the correlation matrix. Helaba also performs stress tests to simulate extreme spread changes. The stress tests for market risks are supplemented by inverse stress tests and stress tests across risk types conducted in the course of Helaba's calculation of risk-bearing capacity.

Market risk (including interest rate risk) in the banking book

Helaba employs the MaR approach used for the trading book to map the market risks in the banking book. The risk figures calculated using this approach are supplemented with maturity gap analyses calculated daily, from which the maturity structure of the positions taken out can be ascertained. Regular stress tests with holding periods of between ten days and twelve months back up the daily risk measurement routine for the banking book.

The quantification of interest rate risks in the banking book is also subject to regulatory requirements, which stipulate a risk computation based on standardised interest shocks. The computation examines the effects of a rise and fall of 200 basis points in interest rates in line with the requirements of the banking regulator. As of the end of 2017, such an interest rate shock would, in the unfavourable scenario, have resulted in a negative change of \in 277 m in the value of the Helaba Group banking book (31 December 2016: \in 261 m). Of this figure, \in 258 m (31 December 2016: \in 249 m) is attributable to local currency and \in 19 m (31 December 2016: \in 12 m) to foreign currencies. Helaba carries out an interest rate shock test at least once every quarter.

Performance measurement

Risk-return comparisons are conducted at regular intervals to assess the performance of individual organisational units. Other aspects, including qualitative factors, are also included in the assessment in acknowledgement of the fact that the short-term generation of profits is not the sole objective of the trading offices

Liquidity and Funding Risk

Ensuring liquidity so as to safeguard its short-term solvency and avoid cost risks in procuring medium-term and long-term funding is a top priority at Helaba, which accordingly employs a comprehensive set of constantly evolving tools to record, quantify, contain and monitor liquidity and funding risks. The processes, tools and responsibilities in place for managing liquidity and funding risks have clearly demonstrated their value over recent years in the face of the global crisis in the financial markets and the resultant turmoil in the money and capital markets. Helaba's liquidity was once again fully assured at all times in 2017.

A liquidity transfer pricing system ensures that all liquidity costs associated with Helaba's various business activities (direct funding costs and liquidity reserve costs) are allocated transparently. The processes of containing and monitoring liquidity and funding risks are combined in the Internal Liquidity Adequacy Assessment Process (ILAAP) and comprehensively validated on a regular basis.

Containment and monitoring

The Helaba Group operates a local containment and monitoring policy for liquidity and funding risks under which each company has responsibility for ensuring its own solvency, for potential cost risks associated with funding and for independently monitoring those risks. The corresponding conditions are agreed with Helaba. The subsidiaries falling within the narrow Group companies report their liquidity risks regularly to Helaba as part of Group-wide risk management, allowing a Group-wide aggregated view.

The Bank draws a distinction in liquidity risk management between short-term and structural liquidity management. Overall responsibility for short-term solvency and for structural liquidity management with regard to the funding of new lending business (maintaining the balanced medium- and long-term liquidity structure) rests with Asset/Liability Management. The same unit

is also tasked with the central management of the liquidity buffer for both regulatory purposes (to maintain the LCR) and for collateral management.

The Risk Controlling unit reports daily on the short-term liquidity situation to the relevant managers and reports monthly in the Risk Committee on the overall liquidity risks assumed. Reporting also includes various stress scenarios such as increased drawings on liquidity lines, no availability of interbank liquidity in the financial markets and the possible impact on Helaba of a significant rating downgrade. The stress scenarios encompass both factors specific to the bank and broader market influences. Inverse stress tests are also conducted. Additional ad-hoc reporting and decision-making processes for extreme market situations are in place.

Short-term liquidity risk

Helaba maintains a highly liquid portfolio of securities (liquidity buffer) that can be used to generate liquidity as required in order to assure its short-term liquidity. The current liquidity situation is managed with reference to a short-term liquidity status indicator, determined daily, which compares expected liquidity requirements for the next 250 trading days against the available liquidity from the liquid securities portfolio. The available liquidity is established taking account of markdowns so that unexpected market developments affecting individual securities can also be considered. Securities that are used for collateral purposes (for example repos and pledges) and are thus earmarked for a specific purpose are deducted from the free liquid securities portfolio. The same applies in respect of securities maintained as a liquidity buffer for intra-day liquidity management. The main currency for short-term liquidity at Helaba is the euro, with the US dollar also significant.

Helaba has been authorised by BaFin to use its own liquidity risk measurement and management procedure in accordance with section 10 of the German Regulation on the Liquidity of Institutions (Liquiditätsverordnung – LiqV). This enables it to use its own method for establishing its short-term liquidity status for regulatory reporting rather than the monthly notification required under the LiqV standard method. Helaba remained fully compliant with the liquidity requirements imposed by the banking regulator at all times in 2017.

The short-term liquidity status concept has been selected to allow various stress scenarios to be mapped. The process involves comparing the net liquidity balance (liquidity needed) with the available liquidity. The defined limits are five days up to one year depending on the specific scenario. Monitoring the limits is the responsibility of the Risk Controlling unit. The utilisation rate in the most relevant scenario (solvency) was 11 % as at the reporting date (31 December 2016: 20 %) as a result of the excellent level of liquidity adequacy. This increased to 16 % (31 December 2016: 24 %) when Frankfurter Sparkasse was in-

cluded. The average utilisation rate in 2017 was 9% (2016: 27%), reflecting the excellent liquidity situation.

The Bank manages short-term liquidity in accordance with the regulatory LCR requirements in parallel with the internal model. In 2017, Helaba's LCR was consistently higher than the relevant regulatory minimum ratio, as had also been the case in 2016. From 2017, it has also already fully achieved a ratio of 100%, even though this ratio requirement does not yet apply until future years.

Money market staff borrow/invest in the money market (interbank and customer business, commercial paper) and make use of ECB open market operations and facilities in performing the operational cash planning tasks necessary to ensure short-term liquidity. Intraday liquidity planning is carried out in the Cash Management unit.

Off-balance sheet loan and liquidity commitments are regularly reviewed with regard to their drawing potential and features of relevance to liquidity and are integrated into liquidity management. Guarantees and warranties are similarly reviewed. Helaba determines and plans the liquidity to be held available using a scenario calculation that includes a market disturbance.

A total of \in 1.5 bn in liquidity commitments had been drawn down for the securitisation platform initiated by Helaba as of the reporting date. This represents a decrease of \in 0.1 bn as compared with the previous year. No liquidity had been drawn down from stand-by lines in US public finance business as of the reporting date (as was the case at the end of 2016).

Credit agreements, in particular those of consolidated property companies, may include credit clauses that can result in distribution restrictions or even in the agreements being terminated. The Group faces no significant liquidity risk even if such a termination should threaten in individual cases.

Structural liquidity risk and market liquidity risk

The Asset/Liability Management unit manages the liquidity risks in Helaba's commercial banking activities, which consist essentially of lending transactions including floating-interest roll-over transactions, securities held for the purpose of safeguarding liquidity and medium- and long-term financing, via the central asset/liability management system (ZDS). Funding risk is managed on the basis of liquidity gap analyses where liquidity mismatches are limited. The Bank prevents concentrations of risk from arising when obtaining liquidity by diversifying its sources of funding. Market liquidity risk is quantified in the MaR model for market risks. A monthly scenario calculation using a variety of holding periods is carried out. The scaled MaR suggested no

significant market liquidity risk as at 31 December 2017, as was also the case at 31 December 2016. Market liquidity is also monitored on the basis of the margin between bid and offer prices.

The Board of Managing Directors defines the risk tolerance for liquidity and funding risk at least annually. This covers the limit applicable for short-term and structural liquidity risk (funding risk), liquidity building for off-balance sheet liquidity risks and the definition of the corresponding models and assumptions. A comprehensive plan of action in the event of any liquidity shortage is maintained and tested for all locations.

Operational Risk

Principles of risk containment

Helaba identifies, contains and monitors operational risks using an integrated management approach introduced for this purpose in line with the regulatory requirements.

The approach taken by Helaba provides for the disciplinary and organisational segregation of operational risk containment and

monitoring. Risk management is accordingly a local responsibility discharged by Helaba's individual units, which are supported in this task by central containment units. Central responsibility for operational risk monitoring rests with the Risk Controlling unit.

Tools

Helaba uses the standardised method to calculate its regulatory capital backing.

Operational risks are contained and monitored using a risk management system that identifies, records and presents risks and losses in a structured manner. This makes it possible to compare and cross-check risks and loss data systematically and contain them with appropriate measures.

Operational risks are classified systematically with reference to Helaba's proprietary risk model, which is based on the Basel event categories. The view of risk used for internal risk assessment purposes is thus fully congruent with that of the regulator. The quantification methodology is based on a modelling approach that encompasses internal and external losses plus risk scenarios created by the business units and plausibility-checked by the Risk Controlling unit.

Technical assistance to help facilitate the management of operational risks is provided in the form of a web-based application that supports local data access and a central database along with a central application for risk reporting.

Operational risks are avoided or limited using insurance arrangements that cover specific losses up to agreed maximum limits and also by means of established measures in internal processes and other workflows.

Risk monitoring

The risk reporting system keeps the bodies responsible, the Risk Committee, the Operational Risk management group created and the units responsible for risk management at the local level informed of the risk situation, any losses incurred, and containment actions derived as a result.

Risk Report

The Bank's risk profile is updated as part of an annual review. The risk profiles of the subsidiaries are added to create the Group risk profile.

Losses attributable to operational risks that have materialised are reported regularly at the local level by Helaba's specialist units. The subsidiaries submit reports concerning losses incurred, in principle on a quarterly basis, and these enable the losses situation in the Group to be presented. External losses from the VöB data syndicate are added to the loss data pool for internal management purposes.

Quantification

Operational risks are quantified for Helaba, Frankfurter Sparkasse and Helaba Invest using an internal model based on a loss distribution approach, which considers risk scenarios and internal and external losses to calculate unexpected losses (economic risk exposure). This also includes internal loss events and risk scenarios arising from operational risks that originate from risk

sub-categories, including legal, information security and IT risks. The summary below shows the risk profile as at the end of 2017 for Helaba, Frankfurter Sparkasse, Helaba Invest and the other companies of the Helaba Group that are included in risk management at the level of individual risks:

Operational risks - risk profile

Economic risk exposure - base scenario

in € m

	Reporting date 31.12.2017	Reporting date 31.12.2016
	VaR 95.0 %	VaR 95.0 %
Helaba Bank	60	36
Frankfurter Sparkasse, Helaba Invest and other companies included in risk management at the level of individual risks	31	37
Total	91	73

The base scenario of the going-concern approach for the risk-bearing capacity calculation shows an unexpected loss (economic risk exposure) of € 91 m (31 December 2016: € 73 m) for

the Group from operational risks. The increase in this figure can be traced essentially to the updating of the risk scenarios.

Documentation system

The documentation system lays down details of the due and proper organisation of business plus internal control procedures and precautionary security measures relating to the use of electronic data processing. The defined framework for action is marked out in the documentation system in the form of regulations governing activities and processes.

Clear responsibilities have been defined within Helaba for the creation and continuous updating of the various components of the documentation system. The Bank Organisation department assists the specialist units responsible for the activities and processes to create and publish the regulations.

Legal risk

The Legal Services unit is responsible for monitoring legal risks. It is represented on the Risk Committee of the Bank with an advisory vote and reports on the legal risks that have become quantifiable as ongoing or imminent court proceedings involving the Bank or its subsidiaries.

The legal aspects of major undertakings are coordinated with the Legal Services unit. Legal Services provides specimen texts and explanations for contracts and other declarations with particular legal relevance where expedient as a contribution to preventive risk management. The lawyers of the Legal Services unit have to be involved in the event of any deviations or new rulings. If the services of external legal experts are sought either in Germany or elsewhere, their involvement in principle proceeds under the management of Legal Services.

The Legal Services unit drafts agreements, general business conditions and other relevant legal declarations as part of its legal

counselling support services in co-operation with the other units of the Bank. The Legal Services unit is involved in the examination and negotiation of any legal texts submitted by third parties.

If any mistakes or unexpected developments detrimental to the Bank are encountered, the lawyers help to identify and remedy the problems and avoid any recurrence in future. They assume responsibility for examining and evaluating events for factors of particular legal significance and conduct any proceedings launched. This applies in particular in respect of countering any claims asserted against the Bank.

Legal Services reports on legal risks by making submissions to the Board of Managing Directors, documenting ongoing and imminent court proceedings and coordinating on a formalised basis with other units.

Outsourcing risk

Risks associated with outsourcing arrangements, which are linked to the defined objectives of the divisions concerned for example, can arise in any unit that has outsourced services. Outsourcing also involves operational risk. The units responsible for outsourcing in each division monitor and manage the service providers and their performance in order to limit the risk. The degree of monitoring and management in this regard is based on the risk content, which is regularly reported to the relevant

Dezernent (Board member). The Organisation unit (until 31 December 2017: Organisation and Information Technology) maintains a directory of the insourcing and outsourcing transactions in its capacity as the central authority and compiles the changes that have occurred with regard to existing insourcing and outsourcing arrangements as part of an annual quality assurance exercise.

Information security and IT risk

Helaba's defined information security strategies and regulations provide the basis for an appropriate internal controlling process and for the secure use of electronic data processing. The level of information security maintained and the extent to which it is appropriate given the applicable circumstances are monitored and adapted continuously through the information security management system (ISMS). Key systems are subject to constant surveillance as part of monitoring activities, moreover, and important processes and procedures and key outsourcing arrangements are checked in regular information security audits.

Mandatory information security (IS) guidelines and security policies for application development and IT operation aim to ensure

that risks are detected at an early stage and that appropriate measures to minimise these risks are defined and implemented. These documents are the subject of continuous ongoing development. Helaba also actively manages IT risks. IT risks and the associated security measures and checks are reviewed, periodically and on an ad-hoc basis, monitored, and contained. The Bank thus takes proper account of all three aspects of information security – availability, integrity and confidentiality – in order to avoid any detrimental impact on its ability to operate. The Operational Risk management group also receives regular reports concerning IS and IT risks.

Business continuity management

Helaba's units and branch offices have drawn up business continuity plans for the critical business processes as part of business continuity management activities. These business continuity plans, which ensure restart, proper emergency operation and restoration of normal operation, are updated and refined on a regular basis and probed in tests and exercises to verify their effectiveness.

Where IT services are outsourced to external service providers, the related contractual documents contain provisions relating to preventive measures and measures to limit risks. The documented procedures for safeguarding operation and the technical restoration of data processing are tested regularly together with specialist units of Helaba.

Accounting process

The objective of Helaba's internal control and risk management system in relation to the accounting process is to ensure proper and reliable financial reporting. The Helaba Group's accounting process involves individual reporting units that maintain self-contained posting groups and prepare local (partial) financial statements in accordance with HGB and IFRS. Helaba's reporting units comprise the Bank (Germany), the branch offices outside Germany, LBS, WIBank, all consolidated companies and sub-groups and all companies and sub-groups accounted for using the equity method.

Helaba's Accounting and Taxes unit consolidates the partial financial statements from the reporting units to produce both the single entity financial statements under HGB and the consolidated accounts under IFRS. Accounting and Taxes also analyses and prepares the closing data and communicates it to the Board of Managing Directors.

The components of the internal control and risk management system for the purposes of the accounting process are as follows:

- control environment.
- risk assessment,
- controls and reconciliations,
- monitoring of controls and reconciliations,
- process documentation and
- · communication of results.

The components of Helaba's control environment for the accounting process include appropriate staffing of the units involved, in particular Accounting and Taxes, with properly qualified personnel. Regular communication ensures that the individual employees receive all of the information they need for their work promptly. Any failures that occur despite all of the checks in place are addressed and remedied in a defined process. The IT system landscape used in the accounting process is subject to IT security strategies and rules that ensure compliance with the German generally accepted accounting principles (GoB)/German principles for the proper maintenance and archiving of books, records and documents in electronic form and for data access (GoBD).

Helaba focuses primarily on the probability of occurrence and the extent of any potential error when assessing risks in the accounting process. The impact on the closing statements (completeness, accuracy, presentation, etc.) should the risk eventuate is also assessed.

The accounting process includes numerous controls and reconciliations in order to minimise its risk content. Extensive ITbased controls and reconciliations are used in addition to the control measures (including the double verification principle) applied to ensure the accuracy of manual operations such as data entry and calculations. These IT-based controls include mechanisms for subsidiary ledger/general ledger reconciliation checks and HGB/IFRS consistency checks. The controlling and reconciliation processes are themselves monitored by means of statistical evaluations for the reconciliations and reviews of individual validation measures. Internal Audit is involved in the controlling process and carries out regular audits of accounting.

The procedure to be followed in accounting is set out in a number of different complementary forms of documentation. Accounting manuals for HGB and IFRS define stipulations for the accounting methods to be used and also contain provisions on group accounting. The latter relate in particular to the parent company of the Group and the sub-groups included. Rules concerning organisational factors and the preparation process are included in addition to the stipulations on approach, measurement, reporting and disclosure requirements that apply throughout the Group. The individual reporting units have direct responsibility for incorporating stipulations in varying degrees of detail concerning the procedure to be applied in the various processes and subprocesses followed in the preparation of the financial statements. Employees are able to access accounting manuals and work instructions at any time via the Bank's intranet.

Accounting and Taxes performs analytical audit steps on the results of financial reporting (the closing figures determined). This entails plausibility checking the development of the figures over the course of the year. The closing figures are also cross-checked against planning outputs, expectations and extrapolations based on business progress. Finally, the figures are checked for consis-

tency with analyses prepared independently elsewhere within Helaba. Primary and deputy responsibilities are assigned for this purpose at Group level for each reporting unit and each entry in the Notes. The figures are discussed regularly with the Board of Managing Directors following this preliminary analysis and validation.

Tax risks

The Bank set up a tax compliance management system (TCMS) in the year under review. It came into force on 1 January 2018. The TCMS has been designed to take into account legal and business management principles, and focuses on complying with tax regulations and avoiding tax risks. Key components of the TCMS are processes for identifying, monitoring and containing tax risks. Risk-related tasks, processes and control requirements are integrated into the Bank's business operating processes.

The overarching parameters are set out in Helaba's tax strategy, which will form an integral part of the business strategy henceforward. All units are under an obligation to comply with the tax strategy requirements in their operating activities. The 'Taxes'

department is responsible for monitoring the tax risks in Helaba's business operations. The monitoring activities are carried out by a central tax risk manager in conjunction with tax compliance coordinators in the individual departments.

The 'Taxes' department is also responsible for the system of tax-related instructions, which includes the overarching control requirements. It is the duty of the individual departments to implement the control requirements and any resulting improvement measures.

A reporting system covering the regular submission of information on tax risks has been put in place.

Other Risk Types

Business risk

Risk containment in respect of business risks encompasses all of the measures implemented in order to reduce, limit and avoid risks and to keep intentional risk exposure compliant with the risk strategy and the specified limits adopted by the Board of Managing Directors. Operational and strategic risk containment is the responsibility of the Bank's front office units and the management of the respective equity investments. The Risk Controlling unit quantifies the business risks for the purposes of the calculation of risk-bearing capacity and analyses their development.

Business risks declined by \in 8 m to \in 150 m over the year to 31 December 2017 (31 December 2016: \in 158 m).

46

Risk Report Non-Financial Statement

Real estate risk

The Real Estate Management unit handles risk containment for the real estate projects and real estate lending portfolios together with the Group companies. Risk containment encompasses all of the measures implemented in order to reduce, limit and avoid risks and to keep intentional risk exposure compliant with the risk strategy and the specified limits adopted by the Board of Managing Directors. The Risk Controlling unit's activities in relation to real estate risks focus on risk quantification and risk

monitoring. Risk quantification includes determining the capital necessary to ensure that risk-bearing capacity is maintained.

The risks associated with real estate projects and real estate portfolios increased to € 48 m in 2017 as a result of portfolio growth (31 December 2016: € 31 m). These risks continue to be fully covered by the expected income from the associated transactions.

Summary

The controlled acceptance of risks plays a central role at Helaba in the management of the company. We accept and manage risks on the basis of our comprehensive risk identification, quantification, containment and monitoring system. Although they are already very highly evolved and satisfy all statutory and supervisory requirements, we refine our methods and systems continuously. Our fundamental organisational principles put in place the structures necessary to ensure successful implementation of the risk strategy defined. Helaba, in conclusion, has at its disposal a stock of proven and effective methods and systems with which to master the risks it chooses to accept.

Non-Financial Statement

The following non-financial statement is identical to that in the group management report.

Under the German Act to Strengthen Non-Financial Reporting in Company Management Reports and Group Management Reports (CSR Directive Implementation Act), Helaba is now under an obligation to prepare a non-financial statement, which must be published for the first time in relation to the 2017 financial year (section 340a (1a) of the German Commercial Code (HGB)). Helaba is satisfying this obligation with this non-financial statement for the Group pursuant to section 340i (5) HGB in which it describes the main effects of its business activities in the following non-financial areas: environmental, social and employee concerns, respect for human rights and the prevention and combating of bribery and corruption (section 289c (2) HGB).

The concepts described here generally apply to the Group. If there is any variation from basic principle, this is indicated in the text. Frankfurter Sparkasse is presented on a consolidated basis; any significant attributes relating specifically to Frankfurter Sparkasse are disclosed separately at the relevant points. In preparing the non-financial statement, Helaba has used the German Sustainability Code (DNK) and the indicators used in the code from the Global Reporting Initiative (GRI). The non-financial statement represents an excerpt from Helaba's DNK Declaration of Conformity. Helaba provides comprehensive reports online on its sustainability activities (nachhaltigkeit.helaba.de). The declaration of conformity in accordance with the DNK can also be accessed on this website.

In the year under review and on the date of the report, and taking into account the risk management process at Helaba (net method), no material risks have been identifiable that have had or are very likely to have a serious negative impact on the areas specified above.

The statements in the non-financial statement have been subject to a voluntary external business management audit in accordance with ISAE 3000 (Revised) in which limited assurance is provided by an independent auditor. References to details outside the management report represent additional information and do not form an integral part of the non-financial statement or the management report.

Business model

Helaba is a public-law credit institution with a mandate to operate in the public interest and has always embraced non-financial concerns, in addition to financial considerations, as part of its fundamental identity. The business model enjoys strong regional roots and has a long-term focus. Helaba operates throughout Germany and in selected international markets. Key features of Helaba's strategy are a conservative risk profile, close interconnection with the real economy and integration into the S-Group. Helaba's business model is described in detail in the section "Basic Information About the Group".

With a view to minimising negative effects on the environment and society and preventing reputational risk, Helaba drew up

guiding sustainability guidelines applicable for the entire Group in 2014. These guidelines include standards of conduct approved by the Board of Managing Directors for business activities, business operations, employees and corporate social responsibility. The guidelines set out the specific details of Helaba's mission to operate in the public interest, as enshrined in the Treaty of the Formation of a Joint Savings Banks Association Hesse-Thuringia and in Helaba's public-law Charter.

In 2017, Helaba also signed up to the ten principles of the UN Global Compact. It therefore recognises international standards for environmental protection, human and labour rights, and anti-corruption measures.

Impact of business activities on environmental and social issues

There is an impact on environmental and social issues from Helaba's business activities as a bank, from the housing portfolios of the GWH subsidiary in the real estate business and from the private customer business operated by the subsidiary Frankfurter Sparkasse. Helaba does not believe it has any material impact on the environment from its business operations in office buildings or its operational ecology. For example, Helaba's main office building (MAIN TOWER) has been certified as a sustain-

able building since 2011 in accordance with Leadership in Energy and Environmental Design (LEED) standards; in 2016, following the implementation of energy efficiency measures, the building was awarded platinum certification, the highest category available. Helaba regularly monitors environmental indicators in relation to its operations and publishes the results transparently on its website.

Credit finance

Lending business is Helaba's core activity. Therefore, there is a risk that businesses or projects financed by Helaba could have negative effects on the environment or society.

In 2017, Helaba developed sustainability and exclusion criteria for lending with the aim of minimising these negative effects from financing operations. These criteria have been integrated into the existing risk process and risk containment activities and will apply throughout the Group from the 2018 financial year.

Accordingly, it has been set out in the specific risk strategy for default risk that it is prohibited to consciously finance projects that could have a serious detrimental environmental or social impact. This includes, but is not limited to, violations of human rights, the destruction of cultural assets, infringements of employee rights and environmental damage.

These overarching principles in lending policies are complemented by sector-specific guidelines applicable to sectors exposed to heightened risk. Specific criteria have been adopted for the following sectors: energy, coal-fired power plants, dams and hydroelectric power plants, nuclear power plants, mining, oil

and gas, agriculture and forestry, paper and pulp, and armaments. For example, Helaba has decided that its current exposures in relation to coal-fired power plants and power station coal will be gradually scaled back. At the same time, it is stepping up its positive involvement in Germany's switch to renewable energies by specifically aiming to finance energy-efficient and environmentally friendly technologies as well as renewable energy sources themselves. The sector-specific guidelines are published on Helaba's website and are therefore also visible to the market players.

Helaba reviews its risk strategies annually and will adjust or expand sustainability criteria as required. The containment of default risk is integrated into the risk management system used throughout the Bank. The basis is a comprehensive and universal risk strategy derived from the business strategy. This risk strategy was drawn up on a binding basis in accordance with the German Minimum Requirements for Risk Management (Mindestanforderungen an das Risikomanagement – MaRisk). The Board of Managing Directors is responsible for all of the risks to which Helaba is exposed and for implementing the risk policy throughout the Group (see Risk Report).

Provision of financial services

Within the Helaba Group, private customer business is primarily conducted by Frankfurter Sparkasse. Frankfurter Sparkasse's Charter specifies that its mission is to promote saving and other forms of wealth accumulation and to satisfy the demand for credit at local level. As regional market leader in private customer business, Frankfurter Sparkasse has significant influence over the provision of financial services in its territory. It discharges its responsibility for the provision of access to financial services and meets its mandate to operate in the public interest by ensuring it has a broadly based presence in the territory, comprising 77 branches and advice centres, 20 self-service banking centres and more than 120 automated teller machines (ATMs).

Frankfurter Sparkasse recognises financial inclusion as a key component of its mandate to operate in the public interest. To ensure that access to banking services is available to all sectors of the population, particularly economically and socially disadvantaged customers, Frankfurter Sparkasse offers various types of basic account. As at 31 December 2017, 1,033 basic accounts were offered. Frankfurter Sparkasse makes it easier for the blind and visually impaired to access its services by ensuring that each of its physical branches has at least one ATM with a headphone socket. Since the end of 2016, the online branch has also offered full disabled access.

As a retail provider, Frankfurter Sparkasse pursues a business policy that is consistently focused on customer needs. Regular training sessions on the sales philosophy of the Sparkassen-Finanzgruppe and on implementing guidelines and laws with a consumer focus, together with targeted incentives, form the basis of this business policy. One example of the approach is that qualitative targets are used as the basis for 50% of the measure-

ment of the performance of customer advisors at Frankfurter Sparkasse in order to ensure that the advice provided is of a high quality. In addition, within the framework of the S-Group Concept in Hesse and Thuringia, customer satisfaction is regularly measured and reported to S-Group bodies. Targets are then determined from the findings and incorporated in the S-Group strategy.

Real estate business

GWH Immobilien Holding GmbH leases out and/or manages some 50,000 homes in its real estate business and therefore holds significant influence over environmental and social issues. The objective it pursues is to provide high-quality, affordable homes for broad sections of the population and to reduce the detrimental effects of real estate on the environment. There is a risk of a housing shortage, particularly in the urban centres of the Rhine-Main and Rhine-Neckar regions. GWH makes best efforts to provide high-quality housing and maintain a long-term relationship with its tenants based on targeted capital investment, new construction projects and the provision of local help and advice offices.

From an environmental perspective, GWH has established processes aimed at continuously optimising the energy and carbon footprint of its residential buildings. For example, it invests on an ongoing basis in improved insulation and more energy-efficient windows in its housing portfolio and uses its own energy service provider (Systeno GmbH) to ensure that an increasing proportion of its homes are supplied with heating energy from energy-efficient combined heat and power (CHP) generation and renewable energy sources. It regularly checks that these activities have been successful by measuring the savings achieved in CO₂ emissions. In 2016, the total energy consumption of 498,577

MWh was reduced by approximately $1.4\,\%$ as a result of heat insulation improvements and modernisation of heating systems, saving 1,374 tonnes of CO_2 .

In addition to environmental effects, social issues related to the leasing and managing of housing are also of significance for tenants and society as a whole. Among other things, GWH is involved in major housing schemes with particular sociocultural profiles. One quarter of the homes provided by GWH are rent-controlled (subsidised); one fifth of the homes are located in areas subject to special neighbourhood management from a social perspective. The objective of this neighbourhood management is to use a range of measures to improve the residents' quality of life and quality of living as well as bring about a social balance. GWH makes premises available for example for social outreach purposes, including homework assistance, youth support schemes and community centres. It supports housing development residents by setting up help and advice offices, for example, and employing welfare officers as points of contact. GWH services the demand for housing with a continuous programme of new construction. For example, 275 homes for rent and 83 owner-occupied houses or apartments were completed in 2017.

Combating bribery and corruption

It is a fundamental principle at Helaba that the Group will comply at all times with laws and regulations at local, national and international levels. The risk that legal provisions could be breached is considered legal risk and is managed as part of operational risk (see Risk Report).

In view of the nature of banking business, the prevention of criminal economic activity (such as fraud, bribery or corruption) by means of a compliance management system with a preventive focus is of key importance at Helaba in this context. One of the measures taken by Helaba has been to set up the functions of the Money Laundering and Fraud Prevention Compliance Office, which is independent and reports directly to the Board of Manag-

ing Directors. This office, acting in its capacity as the central authority for the purposes of section 25h KWG, develops internal principles and adequate transaction- and customer-related safeguards and checks to prevent money laundering, the funding of terrorism and other criminal acts. The compliance management system at Frankfurter Sparkasse is closely integrated into this process and satisfies the standards applicable throughout the Group.

By signing up to the UN Global Compact in 2017, Helaba has reinforced its position that it is against all forms of corruption, including blackmail and bribery.

Any kind of active or passive corruption is prohibited at Helaba. This is laid down in the code of conduct, which serves as an overarching set of guidelines and framework of principles for all employees. Procedural instructions set out binding rules and regulations for a wide variety of activities, including the handling of inducements and action to be taken if criminal economic activity is suspected. As regards the treatment of gifts, the Helaba company regulations ensure that business decisions are taken objectively and transparently on the basis of a clear fact-based rationale. The company regulations are intended to provide assistance, set standards for authorisation requirements and ensure trans-

parent handling. As part of regulatory requirements, Helaba holds regular training events and it is mandatory for employees to attend.

A whistleblowing system is in place, enabling any employee to report potentially unlawful transactions. Any employee can contact an external ombudsperson either anonymously or safe in the knowledge that their identity will not be disclosed. A separate system has been set up at Frankfurter Sparkasse. In 2017, no corruption proceedings were instigated against Helaba.

Employee concerns

The knowledge and experience of employees is key to the long-term successful performance of Helaba as a bank in the financial services sector. The Helaba Group has approximately 6,100 employees, 95 % of whom work in Germany. Relevant labour law and health & safety regulations are applied and well-established processes ensure compliance.

As provided for in the Hessian Act concerning Personnel Representation (HPVG), the Human Resources Council (HRC) represents the interests of the employees and monitors compliance with the regulations intended to protect these interests. As the representative body, the Human Resources Council is the first point of contact for senior management in all matters concerning employees. The General Human Resources Council at Helaba is supported by personnel representative bodies at individual sites and at Frankfurter Sparkasse and by the body representing young trainees and the severely disabled. The Human Resources Council

takes part in activities at Helaba on the basis of co-determination, involvement and consultation, primarily in relation to organisational, personnel and social matters.

Helaba's remuneration strategy and remuneration principles set out the relationship between business strategy, risk strategy and remuneration. The remuneration for around 60 % of employees in the Helaba Group is collectively agreed, with the pay for more than 80 % of this proportion being set under the collective agreement for public-sector banks. Some 96.7 % of employees have a permanent employment contract. The remuneration systems for the employees and the Board of Managing Directors of Helaba and Frankfurter Sparkasse satisfy the requirements specified in the German Regulation on the Supervisory Requirements for Institutions' Remuneration Systems (IVV) and are published annually on Helaba's website in the form of a separate report (remuneration report pursuant to section 16 IVV).

Employer brand and employee retention

Helaba is a provider of specialist financial services and has set itself the ongoing objective of attracting suitable, highly qualified employees and retaining these employees over the long term. Demographic change is presenting a particular challenge in that Helaba must be able to attract and retain young talent with a high degree of potential. Constant developments in banking regulation and the ongoing digitalisation of business are also presenting Helaba with changes to the requirements it must meet to maintain its appeal, primarily for a young target group of employees, and to respond to shifting and/or new skills needs.

The skills required of a jobholder are set out in a requirements profile. The targets to be set and performance to be assessed against this background form part of the annual employee appraisal carried out jointly by line managers and employees. The employee appraisal is a key management tool and core compo-

nent of HR development, allowing Helaba to express its appreciation for the work carried out and providing support if there is a need for change. Based on an agreement on targets, managers should aim to establish the greatest possible degree of transparency regarding the required tasks and the performance expected of employees, while at the same time fostering co-operation based on trust.

During the course of 2016, Helaba carried out an initial step in its efforts to strengthen its appeal as an employer over the long term by conducting an employee survey throughout the Bank, to which approximately 83 % of employees responded. In 2017, the results from this survey led to a process of transformation in corporate culture, headed "move Helaba". As part of this transformation process, Helaba carried out employee workshops covering topics such as appreciation and leadership, communica-

tions and discussion culture, co-operation and processes, and customer focus/efficiency. This process will be continued in 2018.

Frankfurter Sparkasse also conducted an employee survey in 2016. Based on the results, multilevel workshops were held in 2017 with the participation of employees. These workshops drew up proposed improvements for internal co-operation and then refined the proposals in discussions with managers. The outcomes from this process and the resulting information were fed into the subsequent series of training sessions headed "FührungsTriathlon" (management triathlon) and a series of presentations entitled "FührungsImpulz" (management stimulus).

A range of training and professional development offerings ensures that staff remain employable until they reach retirement age and enhances Helaba's appeal as an employer. In 2017, Helaba invested \in 5 m specifically in developing employee skills and qualifications, the same figure as in the previous year. The needs-based range of seminars covering professional, personal, social and methodological development helps managers and

employees fulfil their day-to-day responsibilities. These seminars are complemented by foreign language training, topic-specific training provided by external providers and courses of study in business management. A separate trainee programme aims to attract young talent. An 18-month programme lays the foundations for the subsequent professional development of trainees as specialists or managers within a value chain defined in advance.

Helaba attaches particular importance to the greater advancement of women and to the development of HR tools that are differentiated by age. The advancement of women and age-differentiated HR tools are key factors that will enable Helaba to make the most of the potential presented by all employees and exploit the long-term prospects available in the Group. A Diversity working group with representatives from the Human Resources Council and the HR unit will discuss and launch strategies for the advancement of women and for HR activities with a greater focus on life-cycle. Within operating activities, Helaba has already benefited from good experience in implementing a cross-mentoring programme.

Diversity in the Helaba workforce, key figures

	31.12.2017	31.12.2016	31.12.2015
Employees in Germany and Switzerland (number)	5,921	5,897	5,961
Proportion of women	47.8%	47.5%	47.6%
Proportion of female managers	22.0%	19.6%	17.7%
Proportion of women on the Board of Managing Directors (Helaba Bank)	0.0%	0.0%	0.0%
Proportion of women on the Supervisory Board (Helaba Bank)	22.2%	22.2 %	22.2%
Proportion aged > 50	42.3%	39.5 %	39.3 %
Proportion aged 30-50	50.3%	52.3 %	52.9 %
Proportion aged <30	7.4%	8.2 %	7.8%
Proportion of employees with disabilities	5.6%	5.8%	6.1 %

Occupational health management at Helaba focuses on promoting the health of employees in addition to complying with statutory health and safety requirements. Employees can obtain information on a regular basis and make use of offerings at events, presentations and seminars covering topics such as nutrition, movement, mental balance/relaxation and provision for risks. A company sports programme with a wide range of options is provided to promote physical fitness. Great importance is attached to mental as well as physical health. The welfare service (or employee welfare department at Frankfurter Sparkasse) makes ex-

pert advice available to all employees who find themselves faced with challenging situations, either in their jobs or in their lives in general.

Overall, a low employee turnover rate of 2% (departure initiated by the employee), an average period of service of 15.3 years and a low absenteeism rate of 4.3% (absence caused by sickness evidenced by doctor's certificate) are testimony to a high degree of satisfaction and significant employee commitment.

Respect for human rights

At both national and international levels, Helaba applies the Universal Declaration of Human Rights and the Declaration on Fundamental Principles and Rights at Work issued by the International Labour Organization (ILO) as overarching principles for all its business activities. As a public-law credit institution with a mandate to operate in the public interest, Helaba does not believe that its activities have any material impact on the issue of human rights and does not therefore consider that it is subject to any reporting requirements in this regard. In Helaba's opinion, neither its business model nor its products give rise to any material risk to the respect for human rights.

Nevertheless, to minimise any potential indirect impact on human rights, in particular from business activities involving credit finance, Helaba has included appropriate criteria in its process for granting a loan (see Credit finance). In 2017, Helaba also reinforced its claim to be an upholder of human rights by signing up to the UN Global Compact, the ten principles of which include respect for human rights.

There is no material impact on human rights in respect of Helaba's supply chain either. Nevertheless, to minimise any potential impact, Helaba makes sure in the process for selecting suppliers that suppliers have committed to respecting human rights. It also uses a risk-based approach when outsourcing activities and processes. Risks are mitigated in a number of ways, including by outsourcing only to providers that abide by a sustainable business policy based on binding codes of conduct and voluntary undertakings.

Report on Gender Equality and Pay Parity Pursuant to Section 21 of the German Remuneration Transparency Act (Entgelttransparenzgesetz, EntgTranspG)

The German act aimed at promoting the transparency of pay earned by women and men came into force on 6 July 2017. Under the new legislation, entities that have more than 500 employees and that are under an obligation to prepare a management report must, as a general rule, also prepare a "report on gender equality and pay parity" (also referred to as an "equal pay report").

Landesbank Hessen-Thüringen Girozentrale ("Helaba") is required to prepare an equal pay report within the meaning of section 21 (1) of the EntgTranspG. The equal pay report must be published for the first time in the 2018 calendar year, although this report (at the start of the reporting obligation) only needs to cover the 2016 calendar year. This equal pay report published by Helaba will be appended to the management report for the year ended 31 December 2017.

The equal pay report must include disclosures covering (i) the specific measures taken by Helaba to advance gender equality, (ii)

the measures taken by Helaba to promote and comply with the requirements for equal pay between women and men, and (iii) specific statistical details on the number of employees, broken down by women and men.

Helaba is a full-service bank with a strong regional focus and a long-term, sustainable strategy oriented towards the needs of its customers. As a public-law institution, Helaba is conscious of its sociopolitical and social responsibility as an employer and fosters a corporate culture free of prejudice or discrimination in which all employees are valued and treated with respect. Helaba is classified as a "significant bank" and is thus also subject to the remuneration regulations in the German Banking Act (Kreditwesengesetz, KWG) and the German Regulation on the Supervisory Requirements for Institutions' Remuneration Systems (Institutsvergütungsverordnung, IVV). As a consequence, it is already under an obligation to comply with requirements for transparent remuneration systems.

1. Measures taken by Helaba to advance gender equality and the impact of these measures

In implementing action plans related to diversity, one of Helaba's particularly major concerns is to establish a corporate culture and the necessary foundations that enable all women and men at the Bank to enjoy the same opportunities for professional development.

Helaba has already notched up some success in its long-term implementation of diversity-related measures, increasing the proportion of women in management functions at head-of-division level by a total of 1.8%, and at group-leader level by a total of 1.7%, during the course of 2016.

As part of a process of continuous improvement in the conditions favourable to a work-life balance, Helaba has taken the following action in particular:

 made childcare places available for children up to six years old and offered employees the option of elder care;

- pressed ahead with the expansion in flexible types of working (in addition to the teleworking option already available);
- supported active management on a part-time basis.

In order to ensure that a sufficient number of applications are also received from women for higher-calibre posts (particularly managerial positions), Helaba intends to drive forward the process of unlocking and developing the potential of female employees at an early stage. It is planning a number of measures going forward, including:

- regular professional development discussions that include the planning of forward-looking development paths; Helaba will play close attention to gender-related reports on potential and professional development as well as its processes for making appointments; and
- use of project responsibilities to give greater visibility to the potential offered by women.

2. Measures taken by Helaba to bring about equal pay for women and men

To establish pay parity between women and men, Helaba already has in place measures and procedures that help to determine comparable remuneration between women and men when pay is fixed, for example when a job is first taken up at Helaba or when an employee switches to a different job within the Bank, resulting in a potential change in pay.

The very first step when any pay is set for an employee at Helaba is to make a distinction – on a gender-neutral basis – as to whether the employee is subject to a collectively agreed pay scale or not.

a) Relevant basic principles for determining the pay of employees subject to a collectively agreed pay scale

The pay for an employee subject to a collectively agreed pay scale is fixed using the classification of the individual concerned to the relevant applicable pay-scale grouping under the framework collective agreement for banks based on predetermined job attributes, plus any additional remuneration outside the pay scale that applies equally to all employees on a gender-neutral basis or regardless of gender as a result of the remuneration framework applicable at Helaba (as a standardised pay arrangement with functional levels).

b) Relevant basic principles for determining the pay of employees not subject to a collectively agreed pay scale

In the case of employees not subject to a collectively agreed pay scale, the function-level system applies. However, a distinction is first made between a specialist career track and a management career track when fixing the remuneration for an employee. Specialist career track Management career track

- Specialist - Group leader

- Head of section - Head of department

- Senior head of section - Head of unit

Pay is determined in close consultation with the appointing unit and HR. For appointments at the level of senior head of section/head of department and above, remuneration is generally also determined with the involvement of the Board member responsible for the appointing division. Within specialist and management career tracks, pay is determined on a gender-neutral basis and regardless of gender using the relevant function level and internal pay bands for each function level, which are derived in turn from Helaba's organisational structure. The following components are taken into account in the organisational analysis when remuneration is determined:

- Bank as a whole
- · Sales, product, corporate centre
- Division
- Department or group
- Specific requirements relating to the recruitment and labour market.

In addition, it should be noted that – up to the level of head of division – the relevant local Human Resources Council is involved in appointments (and in classifications to pay scale groupings as well as upgrades and downgrades to such classifications) under the co-determination rights to be taken into account under the Hessian Act concerning Personnel Representation (HPVG) and also makes sure that pay is fixed on a gender-neutral basis and regardless of gender.

3. Statistical disclosures for 2016 broken down by gender

The average total number of employees in 2016 was 3,383 full-time equivalents (FTEs). Of this total, 1,536 FTEs were female employees and 1,847 FTEs male employees.

Of the female employees, 921 FTEs were full time and 615 FTEs part time.

Of the male employees, 1,773 FTEs were full time and 74 FTEs part time.

Landesbank Hessen-Thüringen Girozentrale

Annual Financial Statements of Landesbank Hessen-Thüringen

Assets

Balance Sheet of Landesbank Hessen-Thüringen Girozentrale,

as at 31 December 2017

in € thousands

See note no.				31.12.2017	31.12.2016
Cash reserve					
a) Cash in hand			5,644		6,829
b) Balances with central banks			9,323,197		2,569,843
		_		9,328,841	2,576,672
thereof: With Deutsche Bundesbank	8,898,743				(1,800,331)
Loans and advances to banks (2), (45)					
a) Mortgage loans			7 000 101		0.457.114
b) Municipal loans			7,228,101		8,457,114
c) Other loans and advances		-	2,245,176	9,473,277	3,673,649 12,130,763
thereof:				0,110,211	12,100,100
Payable on demand	347,573				(1,118,483)
Against securities pledged as collateral	_				
thereof: Bausparkasse building loans					(0)
home savings loans	0 -				(0)
Loans and advances to customers (3), (45)			00 070 000	80,055,543	81,919,395
a) Mortgage loans			20,679,228		21,509,239
b) Municipal loans			23,668,576		23,627,020
c) Other loans and advances			34,838,733		35,931,019
thereof: Against securities pledged as collateral	_				
d) Bausparkasse building loans		100.011			100.000
da) From allocations (home savings loans)		162,911			196,622
db) For interim and bridge-over financing		701,849			651,221
dc) Other	_	4,246	869,006		4,274 852,117
thereof: Secured by mortgage charges	552,301	-	009,000		(538,305)
Bonds and					(,)
other fixed-income securities (4)					
a) Money market instruments					
aa) Public-sector issuers		_			-
thereof: Eligible as collateral with Deutsche Bundesbank	_				-
ab) Other issuers		567,443			(965,555)
thereof:					
Eligible as collateral with Deutsche Bundesbank	_				_
1) 5		-	567,443		965,555
b) Bonds and notes		E 000 000			/F 60= 15=
ba) Public-sector issuers thereof:		5,039,360			(5,665,402)
Eligible as collateral with Deutsche Bundesbank	4,978,916				(5,536,256)
bb) Other issuers		11,095,141			(11,391,316)
thereof:	0.704.750				(0.440.000)
Eligible as collateral with Deutsche Bundesbank	9,724,750		10 10 1 = 0 :		(9,410,932)
		-	16,134,501		17,056,718
c) Own bonds and notes		-		40.701.011	
Naminal analyst				16,701,944	18,022,273
Nominal amount				445 550 005	
Carried forward:				115,559,605	114,649,103

Equity and liabilities in € thousands

See note no.			1	31.12.2017	31.12.2016
Liabilities due to banks (15), (18), (45)					
a) Registered mortgage Pfandbriefe issued			203,917		187,805
b) Registered public Pfandbriefe issued			878,397		705,295
c) Other liabilities			32,908,622		31,169,771
thereof: Payable on demand	7,143,430				(6,786,414)
Provided to lenders as collateral for loans raised: Registered mortgage Pfandbriefe	_				
Registered public Pfandbriefe	_				
d) Home savings deposits			36,465		35,511
a, nome cannige deposite		-		34,027,401	32,098,382
thereof: On allocated contracts	37			01,027,101	(5,384)
Liabilities due to customers (19), (45)					(=,==,)
a) Registered mortgage Pfandbriefe issued			1,538,447		1,551,897
b) Registered public Pfandbriefe issued			4,137,967		4,258,712
c) Deposits from home savings business and savings deposits			, - ,		,,
ca) Home savings deposits		4,655,685			4,456,077
thereof: On terminated contracts	35,154				(43,458)
On allocated contracts	83,615				(85,086)
cb) Savings deposits with an agreed period of notice of three months	,	_			_
cc) Savings deposits with an agreed period of notice of more than three months		_			_
	_		4,655,685		4,456,077
d) Other liabilities			20,281,459		18,200,013
		-		30,613,558	28,466,699
thereof: Payable on demand	11,879,026				(8,708,726)
Provided to lenders as collateral for loans raised: Registered mortgage Pfandbriefe	_				
Registered public Pfandbriefe					
Securitised liabilities (20), (32)					
a) Bonds issued					
aa) Mortgage Pfandbriefe		8,169,855			8,195,265
ab) Public Pfandbriefe		11,440,916			12,313,495
ac) Other debt instruments		23,547,205			22,477,130
	_		43,157,976		42,985,890
b) Other securitised liabilities			4,503,485		7,124,248
		_		47,661,461	50,110,138
thereof: Money market instruments	4,503,485			, ,	(7,124,248)
Trading portfolio (21), (35), (45)				6,829,704	10,975,001
Carried forward:				119,132,124	121,650,220

Assets in € thousands

See note no.			31.12.2017	31.12.2016
Carried forward:			115,559,605	114,649,103
Equity shares and other variable-income securities (5)			1,013,898	1,025,343
Trading portfolio (6), (14), (35), (45)			12,307,039	16,536,392
Equity investments (7), (17), (45)			57,814	70,963
thereof: In banks	44,391			(48,469)
In financial services institutions	0			0
Shares in affiliated companies (8), (17), (45)			1,778,752	1,767,325
thereof: In banks	855,580			(855,580)
In financial services institutions				
Trust assets (9)			1,043,545	1,008,830
thereof: Trustee loans	778,020			(738,538)
Intangible assets (10), (17)				
 a) Internally generated industrial rights and similar rights and assets 		_		-
b) Purchased concessions, industrial Schutzrechte and similar rights and assets, and licences in such rights and assets		55,627		38,269
c) Goodwill		_		_
d) Prepayments		_		_
			55,627	38,269
Property and equipment (11), (17)			76,623	51,410
Other assets (12)			799,347	979,962
Prepaid expenses (13)				
a) From issuing and lending operations		535,971		634,683
b) Other		25,178		25,676
			561,149	660,359
Total assets			133,253,399	136,787,956

Equity and liabilities in € thousands

See	note no.			ı	31.12.2017	31.12.2016
Carried forward:					119,132,124	121,650,220
Trust liabilities	(22)				1,043,545	1,008,830
thereof: Trustee loans		778,020				(738,538)
Other liabilities	(23)				463,254	1,547,049
Deferred income	(24)					
a) From issuing and lending operations				638,803		716,612
b) Other				185,197		199,611
			_		824,000	916,223
Provisions	(25)					
a) Provisions for pensions				000 170		044 707
and similar obligations				998,179		941,737
b) Provisions for taxes				203,743		107,727
c) Other provisions			-	362,833	4 504 755	405,149
Harris and an arrabable of trad					1,564,755	1,454,613
Home savings protection fund	(00)				11,200	11,200
Subordinated liabilities	(26)				2,311,215	2,363,584
Profit participation rights	(27), (29)	105.000			216,000	276,000
thereof: Due within two years	(00)	135,000			500,600	(195,000)
Fund for general banking risks	(29)				598,623	598,623
thereof: Special reserve under section 340e (4) of the HGB		123,367				(123,367)
Equity	(29)	<u> </u>				
a) Subscribed capital						
aa) Share capital			588,889			588,889
ab) Capital contribution			1,920,000			1,920,000
ac) Silent partner contributions			953,338			953,338
		_		3,462,227		3,462,227
b) Capital reserves				1,546,412		1,546,412
c) Revenue reserves				1,990,044		1,862,975
d) Net retained profits				90,000		90,000
			-		7,088,683	6,961,614
Total equity and liabilities					133,253,399	136,787,956
Contingent liabilities	(30)					
Liabilities from guarantees and indemnity agreements					6,229,489	6,823,641
Other obligations	(31)					
a) Placement and underwriting obligations				2,575,015		2,753,262
b) Irrevocable loan commitments				19,546,151		19,105,951
			=		22,121,166	21,859,213

Income Statement of Landesbank Hessen-Thüringen Girozentrale,

for the period 1 January to 31 December 2017

in € thousands

2016	2017				See note no.	S
	-				(37), (38)	Interest income from
2,491,305			2,395,826			a) Lending and money market transactions thereof: Bausparkasse interest income:
(8,616)				6,790		aa) From home savings loans
(18,044)				17,874	S	ab) From interim and bridge-over loans
(94)				77		ac) From other loans
190,091			161,165			b) Fixed-income securities and registered government debt
2,681,396	_	2,556,991				5
1,759,614		1,686,514				Interest expense
(76,802)	-	*,555,5**		76,985		thereof: On home savings deposits
921,782	870,477					9
					(37)	Current income from
						a) Equity shares and other
32,758		23,806				variable-income securities
3,082		3,938				b) Equity investments
29,047		6,154	_			c) Shares in affiliated companies
64,887	33,898				sfer	Income from profit pooling, profit transfe
73,644	95,360					or partial profit transfer agreements
246,236		240,308			(37), (39)	Fee and commission income
					ion income:	thereof: Bausparkasse fee and commission
(20,752)				19,756		a) On contracts signed and arranged
(139)				56		b) From loans granted after allocation of home savings contract
(6)				9	tion of	c) From the commitment and administration interim and bridge-over loans
71,940		75,432				Fee and commission expenses
(29,251)			_	27,889		thereof: On Bausparkasse contracts signed and arranged
174,296	164,876					
158,194	221,556				(37)	Net income of the trading portfolio
135,732	71,192				(37), (40)	Other operating income
						General and administrative expenses
						a) Personnel expenses
308,359			311,373			aa) Wages and salaries
53,793			56,513		and other	ab) Social security, post-employment and benefit expenses
362,152	_	367,886	,	_		
(9,101)		,		14,468	expenses	thereof: Post-employment benefit exp
457,510		515,810		,		b) Other administrative expenses
819,662	883,696		_			
708,873	573,663					Carried forward:

in € thousands

See note no.		2017	2016
Carried forward:		573,663	708,873
Amortisation and write-downs of intangible assets and depreciation and write-downs			
of property and equipment		46,550	14,769
Other operating expenses (40)		159,803	126,431
Write-downs of and allowances on loans and advances and certain securities as well as transfers to loan loss provisions (41)		264,659	200,905
Income from the reversal of write-downs of and all-		204,039	200,905
owances on loans and advances and certain securi-			
ties and from the reversal of loan loss provisions		234,191	2,612
Write-downs of and allowances on equity invest- ments, shares in affiliated companies and securities classified as fixed assets		13,070	18.680
Income from the reversal of write-downs of and all-		10,070	10,000
owances on equity investments, shares in affiliated companies and securities classified as fixed assets		30,113	_
Cost of loss absorption		108	120
Additions to the fund for general banking risks		_	_
Result from ordinary activities		353,777	350,580
Extraordinary income			_
Extraordinary expenses	-		13,234
Extraordinary result (42)		_	13,234
Taxes on income (43)	134,813		90,235
Other taxes not included in item			
Other operating expenses	1,895		1,526
		136,708	91,761
Net income for the year		217,069	245,585
Retained profits brought forward from previous year			
Allocations to revenue reserves		127,069	155,585
Net retained profits		90,000	90,000

Notes to the Annual Financial Statements of Landesbank Hessen-Thüringen Girozentrale

Notes to the Annual Financial Statements of Landesbank Hessen-Thüringen Girozentrale,

as at 31 December 2017

The annual financial statements of Landesbank Hessen-Thüringen Girozentrale, Frankfurt am Main, a legal entity under public law entered in the commercial register at the Frankfurt am Main local court under number HRA 29821 and at the Jena local court under number HRA 102181, are prepared in accordance with the German Commercial Code (Handelsgesetzbuch, HGB) in conjunction with the German Regulation on the Accounting of Banks and Financial Services Institutions (Verordnung über die Rechnungslegung der Kreditinstitute und Finanzdienstleistungsinstitute, RechKredV) and the German Pfandbrief Act (Pfandbriefgesetz, PfandBG).

The structure of the balance sheet and income statement reflects the requirements of the RechKredV. The two statements have been extended to include the line items prescribed for Pfandbriefbanken and Bausparkassen. The disclosures on Bausparkasse operations required to be included in the notes are contained in the annual financial statements of Landesbausparkasse Hessen-Thüringen (LBS), which are published separately.

Helaba also prepares consolidated financial statements in accordance with the International Financial Reporting Standards as published by the International Accounting Standards Board and adopted by the European Union. These consolidated financial statements are published in the German Federal Gazette.

(1) Accounting Policies

Assets and liabilities are measured in accordance with the provisions of sections 252 et seqq. of the HGB, with due consideration given to the special provisions for credit institutions (sections 340 et seqq. of the HGB).

As a rule, the same accounting policies have been applied in the annual financial statements for the period ended 31 December 2017 as were applied in the prior-year annual financial statements. Any changes are explained below.

Receivables and liabilities

Receivables are reported at their nominal amount and liabilities at their settlement amount. Outside the trading portfolio and outside the securities allocated to the liquidity reserve, differences presented as interest between the nominal amount and payment amount or cost are shown as prepaid expenses or deferred income and reversed to the relevant periods over the term of the asset or liability. Bonds and similar liabilities issued at a discount as well as securities and receivables acquired on a discounted basis are shown at their present values.

Specific allowances or provisions have been recognised to take account of all identifiable credit risks. For the purpose of presenting latent credit risks in the financial accounting and reporting in accordance with the HGB, the Bank continues to pursue an accounting approach appropriate to the risk. In doing so, the Bank also uses the method of calculating and accounting for portfolio-based loan loss allowances under IFRSs for global allowances under the HGB. The global allowances include a further provisioning component to cover additional risks in individual lending sub-portfolios not yet identified by statistical analysis. This relates to both the shipping portfolio and the expected impact from the forthcoming recalibration of a rating module.

In addition to the fund for general banking risks shown in the balance sheet in accordance with section 340g of the HGB, contingency reserves in accordance with section 340f of the HGB have been recognised for general banking risks.

Securities

The items included under bonds and other fixed-income securities and equity shares and other variable-income securities are measured using the strict lower of cost or market principle, with the exception of "valuation units" in accordance with section 254 of the HGB and fixed assets. Accordingly, they have to be reported at fair value if this is lower than their (amortised) cost. In active markets, fair value corresponds to the exchange or market price on the reporting date. The analysis of the securities portfolio at the balance sheet date established an active market for

all securities. Any reversals of write-downs required by law were made.

Fixed assets also include residual holdings of asset-backed securities as well as shares in domestic closed-end investment limited partnerships and similar foreign structures in accordance with section 17 of the RechKredV in conjunction with the definition of an investment fund as set out in section 1 of the German Investment Code (Kapitalanlagegesetzbuch, KAGB).

Equity investments and shares in affiliated companies

Equity investments and shares in affiliated companies are shown at cost. If impairment is expected to be permanent, they are written down to their lower fair value. If the reasons for an impairment write-down recognised in previous years no longer apply, the write-down is reversed and the asset is recognised at fair value, but without exceeding amortised cost.

Trading portfolio

Trading portfolios are shown in the balance sheet under the items trading assets and trading liabilities. The criteria established internally for including financial instruments in the trading portfolio did not change in the year under review. Trades are measured on the basis of individual transactions. In accordance with section 340e (3) of the HGB, financial instruments held for trading are measured at fair value less a risk discount for trading assets and plus a risk premium for trading liabilities. The amount, timing and reliability of future cash flows, as the basis for determining fair value, are primarily influenced by the level of interest rates, developments on the equity and bond markets, and changes in credit spreads. In line with the requirements of the banking supervisory authority, risk premiums and discounts are determined for all trading portfolios in accordance with the provisions of the German Banking Act (Kreditwesengesetz, KWG), following the regulatory provisions regarding the Minimum Requirements for Risk Management (Mindestanforderungen an das Risikomanagement, Ma-Risk) and the provisions of Article 365 of the Capital Requirements Regulation (CRR). In doing so, the risk premium or discount is calculated in the form of a money-at-risk (MaR) amount with a confidence level of 99 %, a holding period of ten days and an observation period of one year. The risk premiums and discounts are calculated for each risk category.

A counterparty-specific credit valuation adjustment (CVA) takes account of third-party credit risks arising from the settlement of OTC derivatives. A debit valuation adjustment (DVA) is recognised to take account of own credit risk. The CVA and DVA are calculated

at each balance sheet date by measuring the potential default risk, taking account of collateral pledged or received and the effect of netting agreements.

Changes in value, realised gains and losses, commissions and current income from financial instruments held for trading as well as interest expense for funding trading activities are reported under "Net income of the trading portfolio" or "Net expense of the trading portfolio".

In accordance with section 340e (4) of the HGB, an amount equivalent to at least 10% of net trading income is allocated to the separate account in the special reserve for general banking risks as at the reporting date. Such additions are made until the account reaches 50% of the average annual net trading income generated over the last five years before the date of the calculation, or until an amount is reversed in order to absorb net trading expense. Additions are charged to net trading income. The Bank did not make any additions to this reserve in the year under review.

The Bank has offset trading assets and liabilities in the form of derivatives that were entered into with each counterparty under a master agreement with a Credit Support Annex and for which collateral is calculated daily. The carrying amounts of the derivatives and the collateral per counterparty were taken into account in doing so. Derivatives and collateral entered into with a central counterparty are also included in offsetting.

Fixed assets and intangible assets

Fixed assets and intangible assets with finite useful lives are carried at depreciated or amortised cost less any impairment writedowns to fair values. Depreciation and amortisation are charged

over the useful life of the asset. Low-value assets are fully depreciated or amortised in the year of acquisition. The Bank does not capitalise internally generated intangible assets.

Provisions

Provisions for taxes and other provisions have to be recognised in accordance with the principles of prudent business judgement at the settlement amount of the uncertain liabilities or the expected losses from executory contracts, with due consideration given to expected price and cost increases. Medium- and long-term provisions (with a remaining maturity of > 1 year) are discounted using the rates published by the Bundesbank in accordance with section 253 (2) of the HGB. In determining the change resulting from adding interest cost, it is assumed that any change in the discount rate will only occur at the end of the period. The effect of adding interest cost is reported under other operating expenses.

Pension obligations are determined annually by external actuarial experts. They are measured using the projected unit credit method, based on biometric assumptions (2005G mortality tables of Professor Dr. Heubeck), salary and pension increases expected in the future as well as the average market rate published by the Bundesbank for an assumed remaining maturity of 15 years. In accordance with the new section 253 (2) sentence 1 of the HGB added last year, pension obligations were measured as at 31 December 2017 using the average market rate for the past ten years. The difference in 2017 of € 148 m resulting from the switch is subject to a distribution restriction.

The measurement parameters applied are shown in the table below:

31.12.2017

31.12.2016

		<u> </u>
Discount rate	3.68%	4.01 %
Salary trend	2.00%	2.00 %
Pension trend	1.00-2.00%	1.00-2.00%
Employee turnover rate	3.00%	3.00%

Some pension obligations are covered by assets (securities) that are exempt from attachment by any other creditors. These assets can only be used to settle liabilities from retirement benefit obligations (plan assets). They are measured at their fair value in accordance with section 253 (1) sentence 4 of the HGB. The extent of the obligation is determined by fixing the limit of the guaranteed benefit commitment at the fair value of the corresponding securities at the reporting date. The assets and the corresponding pension obligations are offset against each other.

The pension expense to be recognised in the income statement includes mainly retirement benefit expense and interest expense. The provision expense represents the increase in pension obligations attributable to the service provided by employees in the financial year; it is disclosed under general and administrative expenses. The interest expense is defined as the increase in the present value of the pension obligations that results from the settlement date approaching and the discounting period thus becoming shorter. The interest expense is netted against the return on plan assets. Both the interest expense and the return on plan assets are included in the other operating result.

Fair value measurement

Fair value is defined as the amount for which an asset could be exchanged or a liability settled between knowledgeable, willing parties in an arm's-length transaction (except in the case of emergency settlement).

The market price is the best indicator of the fair value of financial instruments. If an active market exists, observable market prices are used to measure the financial instruments recognised at fair value. These are normally prices quoted on a stock exchange or market prices quoted on the interbank market. If an observable market price does not exist for a financial instrument, it is measured using rec-

ognised and commonly used valuation techniques, with all input data (e.g. yield curves, volatilities, spreads) being based on observable market data and taken from external sources. Such techniques mainly comprise discounted cash flow-based forward pricing and swap pricing models or option pricing models (e.g. Black-Scholes and variants thereof). They are normally used for OTC derivatives (including credit derivatives) and financial instruments that are recognised at fair value and not traded in an active market. In cases where not all inputs are

directly observable in the market, fair values are calculated using realistic assumptions based on market conditions. This valuation technique is used in particular for complex structured (derivative) spread products where correlations not directly observable in the market are significant to the measurement. If no market prices are available for non-derivative financial instruments, arranger prices are used. Unlisted equity investments are measured on the basis of unobservable inputs, particularly the surpluses derived from corporate planning.

Currency translation

Foreign currency assets and liabilities included in the annual financial statements and currency spot transactions not settled at the balance sheet date are translated at the middle spot exchange rate in accordance with the principles set out in section 256a of the HGB and section 340h of the HGB. In the case of foreign currency futures in the

trading portfolio, swap spreads are accrued and the residual spreads measured. In the case of foreign currency swaps in the non-trading portfolio, swap spreads are accrued. The Bank applies the principle of special cover in accordance with section 340h of the HGB. All currency gains or losses are recognised in the income statement.

Derivatives

Derivatives (interest rate, equity, currency, credit and commodity futures and options as well as swap agreements) are allocated to the trading portfolio or the non-trading portfolio at the trade date. Under commercial law accounting, derivative financial instruments are recognised on the basis of the relevant pronouncements and accounting guidance of the Institute of Public Auditors in Germany (Institut der Wirtschaftsprüfer, IDW) and in accordance with generally accepted accounting principles. In the case of structured financial instruments whose derivative arrangements have a different risk profile to the underlying, these derivatives are bifurcated, allocated to the trading portfolio and measured separately.

Derivatives not held for trading and derivatives held in valuation units (hedges) are used to manage general interest rate risk in

the banking book. When measuring the banking book, an overall assessment of all interest-bearing on-balance sheet assets and liabilities, including interest rate derivatives, is performed for general interest rate risk in accordance with the principles of IDW RS BFA (Banking Committee) 3. To determine market risk, receivables, interest-bearing securities, liabilities and derivatives allocated to the banking book are not measured individually in accordance with the imparity principle, but treated as part of a refinancing group. In the year under review, it was not necessary to recognise a provision for expected losses from the refinancing group – using a periodic (income statement-based) analysis.

Current income and expenses from non-trading swap transactions is accrued on a pro-rata basis and reported under other assets or other liabilities.

Valuation units

In its banking book, Helaba has created valuation units in accordance with section 340a in conjunction with section 254 of the HGB, comprising securities held in the liquidity reserve and the corresponding interest rate swaps entered into for hedging purposes. The valuation units consist of asset-swap combinations in the form of micro valuation units (micro hedges). The hedges relate exclusively to interest rate risks. The net hedge presentation method is used to present changes in value that offset each other between the hedged item and the hedging instrument. The hedged items are always hedged at 100 % of the nominal volume for the entire remaining maturity. The fact that key factors affecting value match ensures the prospective effectiveness of the val-

uation units. Prospective effectiveness is determined using regression analysis. The offsetting changes in value and cash flows cancelled each other out to a large extent at the balance sheet date and are expected to continue to do so in future. The changes in value arising from the hedged risks will cancel each other out almost entirely by the envisaged end of the valuation units (the time at which the hedged item and the hedging instrument mature). For net losses on the ineffective portion of the hedging relationship, the Bank recognises a provision for expected losses. In the year under review, this resulted in a net reversal (income) of \in 1.2 m (2016: net addition (expense) of \in 0.8 m).

Deferred taxes

Deferred taxes are not recognised because the existing asset surplus is not recognised in the balance sheet as a result of using the option provided for in section 274 of the HGB. Deferred tax assets are based on differences between the carrying amount of loans and advances to customers, bonds and other fixed-income securities, equity investments, deferred income, provisions for pensions and similar obligations, and other provisions in the

financial statements and their tax base. The company-specific tax rates were used to measure the deferred taxes. In Germany, the Bank has a combined income tax rate of 31.65% with an average municipality trade tax multiplier of 452%. Deferred taxes in the international reporting units are measured using the statutory tax rates applicable in those jurisdictions.

(2) Loans and Advances to Banks

	31.12.2017	31.12.2016 ¹⁾
This item includes:		
Loans and advances to affiliated Sparkassen	5,982	6,634
Loans and advances to affiliated companies	1,019	1,178
Loans and advances to other long-term investees and investors	28	14
The sub-item – other loans and advances – comprises:		
Subordinated loans and advances	35	37
thereof: To other long-term investees and investors	_	_
Payable on demand	348	1,119
Remaining maturities:		
Up to three months	3,172	5,675
More than three months and up to one year	941	971
More than one year and up to five years	2,182	1,967
More than five years	2,832	2,399
Cover funds	269	1,197

¹⁾ The prior-year figures have been restated to improve comparability.

(3) Loans and Advances to Customers

in € m

31.12.2017	31.12.2016
1,071	747
9	117
46	190
2	6
4,705	5,199
7,948	8,286
34,623	35,994
29,980	29,163
2,800	3,277
19,166	18,459
	1,071 9 46 2 4,705 7,948 34,623 29,980 2,800

(4) Bonds and Other Fixed-Income Securities

	31.12.2017	31.12.2016
Securitised receivables:	_	
From affiliated companies	-	-
From other long-term investees and investors	-	-
The marketable securities comprise:		
Listed securities	15,350	15,601
Unlisted securities	590	1,065
Remaining maturities:		
Amounts due in the following year	3,676	3,831
Subordinated assets	-	3
Deposited as collateral in open market transactions	1,500	-
Carrying amount of investment securities	17	66
Fair value of investment securities	17	66
Temporary impairment of investment securities	_	1

The Bank judges the impairment of investment securities to be temporary and therefore expects the securities to be repaid in full at maturity.

(5) Equity Shares and Other Variable-Income Securities

in € m

	31.12.2017	31.12.2016
The marketable securities comprise:		
Listed securities	16	15
Unlisted securities	 17	18

This item comprises units in two (31 December 2016: two) securities investment funds held exclusively by Helaba (mixed funds or pure fixed-income funds) with a total carrying amount of \in 1 bn (31 December 2016: \in 1 bn). In line with Helaba's long-term investment intentions, these investment funds mainly invest in interest-bearing securities.

As at the balance sheet date, all units were measured at the lower fair value, if applicable. There were no material price reserves at the balance sheet date. Income from dividend payments received in 2017 amounted to a total of \in 8.0 m (2016: \in 4.8 m).

In accordance with section 17 of the RechKredV in conjunction with the definition of an investment fund as set out in section 1 of the KAGB, this item also includes shares in domestic closedend investment limited partnerships and similar foreign structures in the amount of ϵ 19 m. In the previous year, an amount of ϵ 28 m was attributable to such investment funds.

(6) Trading Portfolio (Assets)

in € m

	31.12.2017	31.12.2016
Derivative financial instruments	5,189	7,995
Loans and advances	1,213	1,304
Bonds and other fixed-income securities	5,792	7,140
Equity shares and other variable-income securities	113	97
Subordinated assets		
Other assets		

The decline in the trading portfolio (assets) is mainly the result of scaling back the portfolio of bonds and other fixed-income securities as planned. It also reflects the offsetting of trading derivatives (liabilities) and related collateral, which resulted in an amount of \in 5.4 bn (31 December 2016: \in 5.8 bn) being set off.

(7) Equity Investments

in € m

	31.12.2017	31.12.2016
The securities comprise:		
Marketable securities	18	18
Listed securities		

(8) Shares in Affiliated Companies

in € m

	31.12.2017	31.12.2016
The securities comprise:		
Marketable securities	104	104
Listed securities		

(9) Trust Assets

	31.12.2017	31.12.2016
This item includes:	-	
Loans and advances to banks	268	194
Loans and advances to customers	510	545
Equity investments	55	56
Shares in affiliated companies		
Equity shares and other variable-income securities	197	202
Other assets	14	12

(10) Intangible Assets

in € m

	31.12.2017	31.12.2016
Purchased standardised software	56	38

(11) Property and Equipment

in € m

	31.12.2017	31.12.2016
This item includes:		
Land and buildings used for own operations	38	12
Operating and office equipment	32	33

(12) Other Assets

in € m

	31.12.2017	31.12.2016
Significant items are:		
Interest receivables under swap agreements	398	528
Other	401	452

(13) Prepaid Expenses

	31.12.2017	31.12.2016
From issuing and lending operations, this item includes:	_	 -
Premiums on loans and advances	198	254
Upfront payments on own issues	234	283
Discounts on liabilities and bonds issued	104	99

(14) Repurchase Agreements

in € m

	31.12.2017	31.12.2016
Trading assets sold under repo agreements	-	
Assets in the liquidity reserve sold under repo agreements		

(15) Assets Pledged as Collateral

in € m

	31.12.2017	31.12.2016
Assets of the following amounts were transferred for the following liabilities:		
Liabilities due to banks	3,307	3,338
Trading liabilities	3,379	5,888

This includes borrowed securities in the amount of \in 0 m (31 December 2016: \in 0 m) that had been transferred on to credit institutions in connection with repurchase agreements.

(16) Assets Denominated in Foreign Currency

	31.12.2017	31.12.2016
Assets denominated in foreign currency	22,363	26,825

(17) Statement of Changes in Fixed Assets

	Intangible assets	Property and equipment	Long-term securities	Equity investments	Shares in affiliated companies	Tota
Cost						
As at 1.1.2017	141	211	106	110	1,849	2,417
Additions	58	33	1	3	22	117
Exchange rate changes	-1	-2	-1	0	-3	-7
Reclassifications			_		_ _	_
Disposals		21	67	32	8	128
As at 31.12.2017	198	221	39	81	1,860	2,399
Depreciation, amortisation and write-downs and reversals of write-downs						
As at 1.1.2017	103	147	12	39	82	383
Reversals of write-downs			1			1
Depreciation and amortisation	9	6		9	_ _	24
Write-downs	31				_	31
Exchange rate changes	-1	-2	_		1	-4
Reclassifications					_ _	_
Disposals		7	7	25	_ _	39
As at 31.12.2017	142	144	4	23	81	394
Carrying amounts						
	38	64	94	71	1,767	2,034
As at 1.1.2017						

(18) Liabilities Due to Banks

in € m

_	31.12.2017	31.12.2016
This item includes:		
Liabilities due to affiliated Sparkassen	10,936	10,221
Liabilities due to affiliated companies	724	4,636
Liabilities due to other long-term investees and investors	18	48
Payable on demand	7,143	6,786
Remaining maturities:		
Up to three months	2,043	1,716
More than three months and up to one year	2,566	3,289
More than one year and up to five years	10,679	10,067
More than five years	11,560	10,204

(19) Liabilities Due to Customers

_	31.12.2017	31.12.2016
This item includes:		
Liabilities due to affiliated companies	315	649
Liabilities due to other long-term investees and investors	25	4
Payable on demand	11,896	8,709
Remaining maturities:		
Up to three months	2,746	2,515
More than three months and up to one year	1,005	1,626
More than one year and up to five years	3,042	3,282
More than five years	7,285	7,879

(20) Securitised Liabilities

in € m

	31.12.2017	31.12.2016
This item includes:		
Liabilities due to affiliated companies	-	_
Liabilities due to other long-term investees and investors	_	_
Remaining maturities of the sub-item – bonds issued:		
Amounts due in the following year	5,049	10,208
Remaining maturities of the sub-item – other securitised liabilities:		
Up to three months	3,894	4,044
More than three months and up to one year	610	3,080
More than one year and up to five years	_	_
More than five years	-	_

(21) Trading Portfolio (Liabilities)

in € m

	31.12.2017	31.12.2016
Derivative financial instruments	2,441	3,003
Liabilities	4,374	7,943
Risk premium	15	29

As at 31 December 2017 the offsetting of trading derivatives (assets) and related collateral resulted in an amount of $\ensuremath{\varepsilon}$ 7.0 bn (31 December 2016: € 9.5 bn) being set off.

(22) Trust Liabilities

in € m

	31.12.2017	31.12.20161)
Liabilities due to banks	126	126
Liabilities due to customers	647	596
Other liabilities	271	287

¹⁾ Prior-year figures restated owing to reclassification from liabilities due to customers to other liabilities.

(23) Other Liabilities

in € m

31.12.2017	31.12.2016
-	
246	335
59	79
56	1,034
13	11
7	7

(24) Deferred Income

31.12.2017	
-	
337	385
257	277
45	55
	337

(25) Provisions

The difference between the carrying amount of the pension provisions measured using the average market rate for the past ten financial years (3.68%) and the carrying amount of the provisions measured using the appropriate average market rate for the past seven financial years (2.80%) was € 148 m as at the balance sheet date. This amount is subject to a distribution restriction.

The cost of the assets offset against provisions in accordance with section 246 (2) sentence 2 of the HGB amounted to ϵ 32 m (31 December 2016: ϵ 30 m) and the fair value to ϵ 38 m (31 December 2016: ϵ 35 m). The settlement amount of the offset lia-

bilities amounted to \in 39 m (31 December 2016: \in 35 m). In the income statement, income from these assets amounting to \in 2.2 m (2016: \in 1.6 m) was offset against expenses from the corresponding liabilities amounting to \in 2.8 m (2016: \in 0.1 m).

The other provisions were recognised mainly for personnel-related items and for credit and country risks in off-balance sheet lending business. Provisions are recognised for litigation risks if it is likely that they will be used. Further provisions are attributable to liabilities for which the actual amount or the reason is uncertain.

(26) Subordinated Liabilities

Subordinated borrowings exceeding $10\,\%$ of the overall position in each case are as follows:

Currency amount - in millions -	Currency	Current interest rate in %	Due in	Early repayment obligation
_	EUR	_	_	_

The conditions relating to the subordinate nature of these funds meet the requirements of the German Banking Act (Kreditwesengesetz) for eligible own funds. There is no agreement to convert these items into capital or other forms of debt and there are no plans to do so.

The reported figure includes pro-rata interest of ϵ 30 m (31 December 2016: ϵ 33 m). Interest expense on subordinated borrowings amounted to ϵ 79 m in the year under review (2016: ϵ 82 m).

(27) Profit Participation Rights

in € m

	31.12.2017	31.12.2016
This item includes:	-	
Registered profit participation rights	196	256
Securitised profit participation rights		20

The profit participation rights were structured as own funds for regulatory reporting purposes in view of the prudential requirements regarding eligibility in place at the date of issue. Rights to income and repayments are dependent upon there being appropriate profits available. Holders participate in any losses in ac-

cordance with the terms and conditions of the profit participation rights. The item contains 15 profit participation rights.

(28) Liabilities Denominated in Foreign Currency

in € m

	31.12.2017	31.12.2016
Liabilities denominated in foreign currency	11,456	13,382

(29) Own Funds

in € m

_	31.12.2017	31.12.2016
Subscribed capital	3,462	3,462
a) Share capital	589	589
b) Capital contribution	1,920	1,920
c) Silent partner contributions	953	953
Capital reserves	1,546	1,546
Revenue reserves	1,990	1,863
Including profit participation rights,	216	276
fund for general banking risks	599	599
and subordinated liabilities,	2,311	2,364
the liable capital reported in the balance sheet amounted to	10,124	10,110

A distribution of \in 90 m and an appropriation to revenue reserves of \in 127 m are proposed for the appropriation of net profit.

(30) Contingent Liabilities

	31.12.2017	31.12.2016
This item includes:		
Credit guarantees	2,203	2,729
Other guarantees and sureties	4,027	4,095

Helaba judges to be low the risk that borrowers will fail to meet their obligations and facilities are likely to be utilised. Bank guarantees are subject to the Bank's process for determining provisions for losses on loans and advances. Helaba has recognised appropriate provisions in individual cases where a loss from the likely use of a facility is probable.

Contingent liabilities include the used payment undertaking arising from the share of the bank levy in the amount of \in 24 m.

(31) Other Obligations

in \in m

	31.12.2017	31.12.2016
This item includes:		
Placement and underwriting obligations	2,575	2,753
Irrevocable loan commitments for open-account loans	19,546	19,106

On the basis of financial standing analyses, Helaba assumes that borrowers will meet their obligations and therefore facilities are unlikely to be utilised. Provisions have been recognised in individual cases where a loss from the likely use of a facility is probable.

(32) Pfandbriefe and Statement of Cover Assets

Overview in accordance with section 28 (1) no. 1 of the PfandBG

	Nominal amount		Net present value	
	31.12.2017	31.12.2016	31.12.2017	31.12.2016
Mortgage Pfandbriefe:				
Cover pool	13,267	13,380	14,002	14,203
Pfandbriefe in circulation	9,851	9,871	10,065	10,226
Surplus cover	3,416	3,509	3,937	3,977
Net present value at risk under internal model	-	_	3,568	3,564
Public Pfandbriefe:				
Cover pool	20,571	20,872	22,603	23,332
Pfandbriefe in circulation	16,256	17,385	17,539	19,118
Surplus cover	4,315	3,486	5,064	4,214
Net present value at risk under internal model	-	_	4,741	3,906

As in the previous year, there were no derivatives held to cover issued Pfandbriefe at the end of the year.

The net present value at risk according to the German Present Value Regulation indicates the present value of the net cover

after stress testing. The internal MaRC² model was used to simulate interest rate risks; the dynamic procedure was used to simulate currency risks.

Breakdown of the cover pool by fixed-interest period and breakdown of — Pfandbriefe by remaining maturity under section 28 (1) no. 2 of the PfandBG

	Cover	Cover pool		
	31.12.2017	31.12.2016	31.12.2017	31.12.2016
Mortgage Pfandbriefe:			-	
Up to one year	1,385	2,402	1,481	2,642
More than one year and up to two years	2,075	1,498	2,750	1,481
More than two years and up to three years	1,278	2,213	2,519	2,014
More than three years and up to four years	1,660	1,899	516	2,004
More than four years and up to five years	2,726	1,141	2,148	399
More than five years and up to ten years	4,078	4,166	221	1,114
More than ten years	65	61	217	217
Public Pfandbriefe:				
Up to one year	2,746	2,842	2,074	2,976
More than one year and up to two years	1,972	2,707	3,278	2,075
More than two years and up to three years	2,566	1,785	1,650	3,208
More than three years and up to four years	1,930	2,546	1,439	1,502
More than four years and up to five years	1,826	1,741	1,783	1,340
More than five years and up to ten years	5,949	5,995	4,013	4,083
More than ten years	3,581	3,256	2,021	2,201

Further cover assets under section 28 (1) no. 4 of the PfandBG —

in € m

	31.12.2017	31.12.2016
Mortgage Pfandbriefe:	_	
Cover pool	13,267	13,380
thereof: Further cover	345	233
Public Pfandbriefe:		
Cover pool	20,571	20,872
thereof: Further cover		145

Breakdown of the cover pool for mortgage Pfandbriefe by type of use

Residential breakdown:

	Fla	ats		-family uses		-family uses	and b	ng land uilding ells	Тс	otal
Country	2017	2016	2017	2016	2017	2016	2017	2016	2017	2016
Germany	60	53	94	64	2,059	1,958			2,213	2,075

Commercial breakdown:

in € m

		fice dings		etail dings		strial dings		her dings	and b	ng land uilding ells	То	tal
Country	2017	2016	2017	2016	2017	2016	2017	2016	2017	2016	2017	2016
Germany	2,227	2,507	2,641	3,023	168	193	273	279	24	5	5,332	6,007
Belgium	43	14									43	14
France	1,118	937	206	186			_				1,324	1,123
Luxembourg	70	70		_						_	70	70
Sweden	107	30	74	40			0	0		_	181	69
The Netherlands	158	52	6	41			_	_			163	93
Austria	24		68	121			_				92	121
Poland	389	481	499	394		54	_	_	_	_	888	929
Czech Republic	35	51	184	180				_	5	_	223	231
UK	362	262	100	_	7		1	_	_	_	470	262
USA	1,280	1,519	114	78							1,394	1,598
Total	5,812	5,923	3,891	4,063	175	247	274	279	29	5	10,179	10,517

Breakdown of the cover pool for mortgage Pfandbriefe by size

in € m

	31.12.2017	31.12.2016
Up to € 0.3 m	182	158
More than € 0.3 m and up to € 1 m	109	141
More than € 1m and up to € 10 m	1,116	1,341
More than € 10 m	11,515	11,508
Further cover	345	233

The total amount of payments at least 90 days past due was \in 0 thousand (31 December 2016: \in 12 thousand) and related to domestic debtors. There were no instances of receivership or

forced sales in the year under review, nor was it necessary to take charge of any land in order to avoid losses.

Interest arrears from mortgage operations

in € m

	31.12.2017	31.12.2016
Commercial	 	
Residential	 	
Total	 	

Breakdown of the cover pool for public Pfandbriefe by issuer

in € m

		govern- ent		ional orities		icipal orities	law o	olic- credit ons/other	То	tal
Country	2017	2016	2017	2016	2017	2016	2017	2016	2017	2016
Germany	601	498	3,575	3,803	11,188	10,910	4,026	4,032	19,389	19,243
France incl. Monaco		_	492	537		_	35	_	527	537
UK incl. Northern Ireland	306	356							306	356
Luxembourg	5	6		_		_		_	5	6
Spain		_	184	381					184	381
Austria		_	5	9		_	_	_	5	9
Switzerland			43	47			43	147	85	193
Total	911	860	4,298	4,777	11,188	10,910	4,103	4,179	20,500	20,725

In the case of public Pfandbriefe, payments at least 90 days past due totalled \in 0 thousand (31 December 2016: \in 0 thousand).

(33) Non-Trading Derivative Financial Instruments

The disclosures relating to derivative financial instruments are broken down into trading and non-trading portfolios.

Transactions in non-trading derivative products are presented in accordance with the disclosure requirements under section 285 no. 19 of the HGB in conjunction with section 36 of the Rech-

KredV. Non-trading derivative financial instruments are entered into to hedge or manage risks attributable to banking book transactions (asset/liability management).

The nominal volume of derivative transactions in the non-trading portfolio decreased by $2.0\,\%$ year on year.

Disclosure of volumes in € m

	Nominal a	amounts	Positive fair values	Negative fair values
	31.12.2017	31.12.2016	31.12.2017	31.12.2017
Interest rate risk	153,486	150,669	3,659	2,609
Interest rate swaps	134,448	134,906	3,585	1,572
Forward rate agreements	-	_	_	_
Interest rate options	10,259	8,545	16	1,031
Calls	1,027	467	16	_
Puts	9,232	8,078		1,031
Caps, floors	3,015	3,421	58	6
Market contracts	5,764	3,797		
Other interest rate futures	-	_		_
Currency risk	17,961	23,479	373	376
Currency futures	4,532	7,280	19	55
Currency swaps/cross-currency swaps	13,429	16,199	354	321
Currency options	-	_	_	_
Calls	-	_	-	-
Puts	-	_	-	-
Equity and other price risks	_	_	_	_
Equity options		_	-	_
Calls		_	_	_
Puts				
Market contracts				
Credit derivatives	150	865		
Calls	150	210		
Puts		655		
Commodity risk		_		
Commodity swaps		_		
Commodity options		_		
Total	171,597	175,013	4,032	2,985

In addition to the nominal volumes, the positive and negative fair values are shown separately. These disclosures do not reflect netting or collateral agreements.

Since these transactions form part of hedging transactions, the fair values always have to be analysed in connection with the hedged items.

The fair values are in some cases offset by unrealised premium and special cash flows and interest accrued on derivatives, which are shown in the balance sheet under other assets or liabilities and under prepaid expenses or deferred income. The total amount of assets related to derivatives is ϵ 669 m (31 December 2016: ϵ 837 m), while liabilities related to derivatives amount to ϵ 555 m (31 December 2016: ϵ 1,659 m).

Breakdown of nominal amounts by maturity

in € m

	Interest r	Interest rate risk		cy risk		Equity and other price risks	
	31.12.2017	31.12.2016	31.12.2017	31.12.2016	31.12.2017	31.12.2016	
Up to three months	13,168	12,748	4,406	6,795		-	
More than three months and up to one year	17,266	18,904	2,389	4,473	_	-	
More than one year and up to five years	73,588	73,588	8,507	9,158	-	-	
More than five years	49,464	45,429	2,659	3,053	-	-	
Total	153,486	150,669	17,961	23,479		_	

in € m

	Credit derivatives		Commodity	derivatives	Tot	al
	31.12.2017	31.12.2016	31.12.2017	31.12.2016	31.12.2017	31.12.2016
Up to three months	_	62	_		17,574	19,605
More than three months and up to one year	150	803	_	_	19,805	24,180
More than one year and up to five years		_			82,095	82,746
More than five years	_		_	_	52,123	48,482
Total	150	865			171,597	175,013

The volume of both short-term and medium-term interest rate transactions increased. Short-term interest rate transactions (with

a remaining maturity of up to one year) now account for $19.8\,\%$ of total business in this risk category (31 December 2016: $21.0\,\%$).

Breakdown by counterparty

in € m

	Nominal amounts		Positive fair values	Negative fair values
	31.12.2017	31.12.2016	31.12.2017	31.12.2017
Banks in OECD countries	60,232	75,827	2,530	2,031
Banks outside OECD countries	8	11	_	1
Public institutions in OECD countries	4,931	7,132	520	255
Other counterparties	106,426	92,043	982	698
Total	171,597	175,013	4,032	2,985

The purpose of the counterparty breakdown is to present the default risks associated with derivative transactions. Helaba enters into derivative transactions mainly with banks in OECD countries and central counterparties.

A significant proportion of transactions with other counterparties relate to market contracts and OTC transactions with central counterparties; they account for 96.6% of the nominal volume (31 December 2016: 99.2%).

As in previous years, banks in OECD countries account for most of the positive fair values and thus the replacement risks.

(34) Derivative Financial Instruments Held For Trading

Transactions in derivative products are presented in accordance with the disclosure requirements under section 285 no. 20 of the HGB in conjunction with section 36 of the RechKredV.

The nominal volume of derivative trades declined by $1.4\,\%$ year on year. The decline was due mainly to forward rate agreements and currency futures maturing. This contrasts with a moderate rise in the volume of interest rate options and caps and floors.

Disclosure of volumes in € m

	Nominal a	mounts	Positive fair values	Negative fair values	
	31.12.2017	31.12.2016	31.12.2017	31.12.2017	
Interest rate risk	279,279	276,922	9,308	8,230	
Interest rate swaps	230,192	229,531	8,375	6,911	
Forward rate agreements	25	2,920			
Interest rate options	25,518	24,188	852	1,267	
Calls	10,237	9,240	751	56	
Puts	15,281	14,948	101	1,211	
Caps, floors	16,675	13,723	73	51	
Market contracts	6,716	6,453	7	1	
Other interest rate futures	153	107	1		
Currency risk	42,858	50,985	1,015	930	
Currency futures	34,513	41,872	436	490	
Currency swaps/cross-currency swaps	7,803	8,451	570	431	
Currency options	542	662	9	9	
Calls	268	328	9		
Puts	274	334	_	9	
Equity and other price risks	4,497	3,627	186	179	
Equity options	3,605	2,735	168	158	
Calls	2,039	1,548	168		
Puts	1,566	1,187	_	158	
Market contracts	892	892	18	21	
Credit derivatives	5,056	4,962	57	61	
Calls	2,628	2,589	1	61	
Puts	2,428	2,373	56		
Commodity risk	121	147	2	2	
Commodity swaps	48	53	2	2	
Commodity options	73	94			
Total	331,811	336,643	10,568	9,402	

In addition to the nominal volumes, the positive and negative fair values are shown separately. These disclosures do not reflect netting or collateral agreements.

Breakdown of nominal amounts by maturity

in € m

	Interest r	Interest rate risk		Currency risk		Equity and other price risks	
	31.12.2017	31.12.2016	31.12.2017	31.12.2016	31.12.2017	31.12.2016	
Up to three months	13,384	20,265	18,853	22,166	295	353	
More than three months and up to one year	26,544	25,842	12,743	14,185	770	689	
More than one year and up to five years	125,570	116,137	8,903	11,634	3,193	2,434	
More than five years	113,781	114,678	2,359	3,000	239	151	
Total	279,279	276,922	42,858	50,985	4,497	3,627	

in € m

	Credit de	rivatives	Commodity derivatives		Total	
	31.12.2017	31.12.2016	31.12.2017	31.12.2016	31.12.2017	31.12.2016
Up to three months	120	68	43	47	32,695	42,899
More than three months and up to one year	370	508	42	32	40,469	41,256
More than one year and up to five years	4,448	4,253	36	68	142,150	134,526
More than five years	118	133	_	_	116,497	117,962
Total	5,056	4,962	121	147	331,811	336,643

Short-term interest rate transactions (with a remaining maturity of up to one year) now account for $14.3\,\%$ of total business in this

risk category (31 December 2016: 16.6 %). The volume of short- and medium-term currency-related transactions decreased slightly.

Breakdown by counterparty

	Nominal ————————————————————————————————————	Nominal amounts		Negative fair values
	31.12.2017	31.12.2016	31.12.2017	31.12.2017
Banks in OECD countries	136,118	141,953	4,250	6,027
Banks outside OECD countries	23	10		_
Public institutions in OECD countries	24,283	26,774	2,991	956
Other counterparties	171,387	167,906	3,327	2,419
Total	331,811	336,643	10,568	9,402

The purpose of the counterparty breakdown is to present the default risks associated with derivative transactions.

A significant proportion of transactions with other counterparties relate to market contracts and OTC transactions with central counterparties; they account for 68.5% of the nominal volume (31 December 2016: 65.1%).

The percentage of the total volume of derivatives accounted for by trading derivatives was virtually unchanged year on year at 65.9% (31 December 2016: 65.8%).

As in previous years, interest rate contracts accounted for most of the trading activities. In this case, 64.5% (31 December 2016: 64.8%) of the total portfolio is attributable to trading derivatives. 70.5% (31 December 2016: 68.5%) of the currency risk contracts and 97.1% (31 December 2016: 85.2%) of the credit derivatives relate to the trading portfolio.

(35) Trading Products

-	Assets		Liabili	Liabilities		Net income of the trading portfolio	
_	31.12.2017	31.12.2016	31.12.2017	31.12.2016	31.12.2017	31.12.2016	
Derivative financial instruments	5,189	7,995	2,441	3,004	177	-12	
Interest rate trading	4,434	6,716	1,590	2,177	156	-20	
Equity trading	108	90	104	75	5	-19	
Currency trading	640	1,186	729	735	20	21	
Credit derivatives	6	2	16	14	-10	0	
Commodities	1	1	2	3	6	6	
Receivables/liabilities	1,213	1,304	4,368	7,974	-2	-3	
Promissory note loans	981	1,140			-8	6	
Overnight and time deposits	12	13	3,623	6,139	8	0	
Repos/reverse repos/ securities lending	22	3		_		0	
Issued money market instruments/ securitised liabilities		_	613	1,569	-2	-4	
Issued equity/index certificates			61	149		-6	
Other	198	148	71	117	13	1	
Bonds and other fixed-income securities	5,792	7,140	21	15	54	171	
Equity shares and other variable-income securities	113	97_		_	11	25	
Other					-19	-18	
Commissions					-19	-18	
Fund for general banking risks in accordance with section 340e of the HGB	_		_		_	-5	
Total	12,307	16,536	6,830	10,993	221	158	

Offsetting was reflected in both the year under review and the prior-year amounts when presenting derivative financial instrument assets and liabilities.

A total of \in 5.4 bn (31 December 2016: \in 5.8 bn) was set off in the case of trading assets and \in 7.0 bn (31 December 2016: \in 9.5 bn) in the case of trading liabilities.

(36) Valuation Units in Accordance with Section 254 of the HGB

As at 31 December 2017, the carrying amount of the securities included in valuation units was \in 12,504 m (31 December 2016: \in 11,965 m).

A provision for expected losses is recognised for measurement effects from the hedged risk that are not fully offset. In the year under review, write-downs were recognised to take account of decreases in the fair value of the hedged items due to changes in credit risk.

in € m

	31.12.2017	31.12.2016
Credit risk-related reversals of write-downs of securities	-3	13
Change in provision for expected losses for interest rate-related measurement effects that were not fully offset	1	

(37) Breakdown by Geographical Market

Total interest income, current income from equity shares and other variable-income securities, equity investments and shares in affiliated companies, fee and commission income, net trading income and other operating income is attributable to the following markets:

in € m

	31.12.2017	31.12.2016
Germany	2,457	2,813
European Union, excl. Germany	412	210
Other	283	265

(38) Net Interest Income

In the year under review, interest income from lending and money market transactions included negative interest in the

amount of ε 56.1 m, while interest expense included income of ε 41.6 m.

(39) Fee and Commission Income

This item mainly comprises fee and commission income from sureties and guarantees and from payment transactions. Further components are fee and commission income from services provided to third parties for the administration and arrangement of securities transactions and other banking services.

(40) Other Operating Income and Expenses

Under other operating income for the year under review, the Bank reports, among other things, income from the reversal of provisions in the amount of \in 17 m (2016: \in 75 m), rental and leasing income of \in 41 m (2016: \in 25 m) and cost reimbursements on commissioned work undertaken for third parties of \in 180 m (2016: \in 20 m).

The interest cost on provisions amounted to ϵ 94 m (2016: ϵ 53 m). Expenses for buildings not occupied by the Group amounted to ϵ 10 m in the year under review (2016: ϵ 9 m).

The item includes prior-period income of \in 6 m and prior-period expenses of \in 2 m.

(41) Write-Downs of and Allowances on Loans and Advances and Certain Securities as Well as Transfers to Loan Loss Provisions

This caption is used to report provisions for losses on loans and advances. For reporting write-downs of and allowances on loans and advances and certain securities as well as transfers to loan loss provisions, we used the option of cross-compensation in accordance with section 340f of the HGB.

(42) Extraordinary Results

The Bank has not reported any extraordinary result for the year ended 31 December 2017. The extraordinary result of \in 13 m for the year ended 31 December 2016 was solely attributable to additions to provisions and comprised the last allocation to pen-

sion provisions in the amount of 1/15 of the difference arising from the change to the measurement of provisions due to the initial application of the German Accounting Law Modernisation Act (Bilanzrechtsmodernisierungsgesetz, BilMoG).

(43) Taxes on Income

Taxes on income mainly comprise taxes on taxable results in Germany and in the USA (New York branch).

(44) Other Financial Obligations

At the balance sheet date, the Bank had obligations to make contributions to the subscribed capital of 21 companies totalling \in 32 m, of which \in 10 m was attributable to affiliated companies.

The Bank is a partner with unlimited liability in GLB GmbH & Co. OHG, Frankfurt am Main.

In its capacity as the legal successor of its subsidiary Horrido OHG, the Bank assumed the obligations arising from the merger of that subsidiary. As part of this process, the building OMEGA E in Offenbach, which was already owned by Horrido OHG following the exercise of the Horrido purchase option on 1 January 2017, was additionally transferred to the Bank's portfolio of properties.

The Bank is also jointly liable for ensuring that other members belonging to the Deutscher Sparkassen- und Giroverband e.V. (DSGV) meet their obligations to make additional contributions.

If a claim were made against a former guarantor of DekaBank under the grandfathering provisions applicable to the guarantor liability in accordance with the Brussels Accord I, Helaba would be obliged to pay pro-rata internal liability compensation. The owners of DekaBank on 18 July 2005 are liable for the fulfilment of all liabilities of DekaBank existing at that date. For such liabilities entered into on or before 18 July 2001, the owners are liable without time limitation; with regard to liabilities entered into after this date and on or before 18 July 2005, they were liable only for liabilities whose term to maturity did not extend beyond 31 December 2015.

The Bank is a member of the protection schemes of the German Sparkasse organisation through its membership of the reserve fund of the Landesbanken and Girozentralen in Germany. This protection scheme is designed to protect institutions, i.e. its purpose is to protect member institutions as going concerns. There

to be provided.

In addition, Helaba is a member of the reserve fund of the Sparkassen- und Giroverband Hessen-Thüringen (SGVHT). This fund provides additional protection on top of the existing protection schemes; it provides protection not only to institutions but also to creditors. Landesbank Hessen-Thüringen and the Sparkassen make successive contributions to the fund until 0.5% of the assessment base (eligible positions under the German Solvency Regulation (Solvabilitätsverordnung – SolvV) has been reached. An institution's obligation to pay contributions is established on the basis of risk, taking into account bonus and penalty factors. Sparkassen- und Giroverband Hessen-Thüringen will be liable to make up any shortfall should a claim be made against the fund before the full amount has been contributed in cash.

With regard to Helaba Asset Services (formerly: Helaba Dublin Landesbank Hessen-Thüringen International) and Frankfurter Bankgesellschaft (Schweiz) AG, Zurich, Helaba ensures that each company is able to meet its contractual obligations, except in the case of political risk.

Securities worth \in 7,583 m have been pledged for settling clearing transactions and for off-balance sheet draw-down risks. The market value of secured money trading securities was \in 1.5 m. In accordance with international requirements, securities with an equivalent market value of \in 1,993 m had been pledged as collateral.

If LBS Immobilien GmbH or OFB Projektentwicklung GmbH (both affiliated companies) becomes insolvent, Helaba has agreed to make the equalisation payments to the relevant supplementary pension fund.

Contingent liabilities of $\ensuremath{\varepsilon}$ 205 m may arise if capital contributions have to be repaid.

Further obligations in accordance with section 285 no. 3 of the HGB are attributable in particular to long-term property rental and lease agreements for properties used for banking operations. Rental and lease payment obligations of \in 44.1 m are expected for 2018 for the properties used by Helaba with contract terms and notice periods of 0.5 to 13.5 years. Other financial obligations arise from various rental, usage and service agreements as well as consultancy agreements to the extent customary in business.

The OPUSALPHA asset-backed commercial paper programme initiated by Helaba is used to securitise assets arising from customer-related business activities. The issuing company, OPUSALPHA Funding Limited, is consolidated in Helaba's consolidated financial statements.

The line of liquidity provided for the OPUSALPHA programme as a whole amounted to $\[\epsilon \]$ 2,797 m (31 December 2016: $\[\epsilon \]$ 2,426 m), of which $\[\epsilon \]$ 1,875 m had been drawn down as at 31 December 2017 (31 December 2016: $\[\epsilon \]$ 1,453 m).

Helaba acts as service provider for the OPUSALPHA companies and has entered into commitments to provide liquidity up to no more than the amount of any existing purchase commitments and is exposed to subordinated liabilities should the risks borne by third parties, for example in the form of discounts on purchases or guarantees, be insufficient.

As at 31 December 2017, liquidity lines for third-party securitisation platforms amounted to ϵ 65 m (31 December 2016: ϵ 65 m).

The potential litigation risk obligations as at 31 December amounted to \in 1 m. On the basis of indemnity agreements, the Bank has undertaken vis-à-vis individual subsidiaries to exempt them from risks arising from certain transactions.

Under local measurement procedures, a foreign pension fund for a foreign subsidiary's pension commitments has a deficit for which appropriate provisions have been recognised. This deficit must be eliminated by making payments into the corresponding plan assets starting in 2015. In the process, regular comparisons will be made between the value of the plan assets after payments and the effects arising from changes in local measurement parameters. Under international accounting requirements, the indirect pension obligation (before the existing plan assets are taken into account) amounts to $\mathfrak E$ 76 m. (31 December 2016: $\mathfrak E$ 72 m).

As at the balance sheet date, there were conditional and unconditional forward contracts

- for currency transactions (currency futures and options, currency swaps and cross-currency swaps),
- for interest rate transactions (futures and options with fixed-income securities and promissory note loans, forward rate agreements, finance swaps and related options, interest rate futures including options on these transactions as well as interest rate caps),
- for other price risks (equity and equity index futures contracts/options),
- for credit risk (credit derivatives),
- for commodity risk (commodity swaps and options).

From a risk perspective, the trading portfolio mainly contains closed positions comprising various types of transaction. If derivative instruments are held in the non-trading book, the transactions are mainly used to hedge interest rate-related or currency-related market risks.

Auditors' Fees

The disclosures on auditors' fees in accordance with section 285 no. 17 of the HGB are included in the consolidated financial statements.

The fees for PricewaterhouseCoopers GmbH Wirtschaftsprüfungsgesellschaft's financial statements auditing services include, in addition to the fees for audits of financial statements required under EU law, the fees for the review of interim financial statements by an auditor and those for audits of annual financial statements not prescribed under EU law.

Fees for other attestation services were primarily attributable to attestation services in relation to protection schemes and statutory notifications as well as to the auditing of the custody and investment services business.

The other services largely comprised the provision of expert reports and opinions on further specialist matters.

(45) Related Party Disclosures

Helaba is required to report its transactions with related parties in accordance with section 285 no. 21 of the HGB. These transactions are conducted on an arm's-length basis. Over and above the minimum disclosures required by section 285 no. 21 of the HGB, we provide a comprehensive report on related party transactions in accordance with international accounting requirements (IAS 24). With regard to the Sparkassen- und Giroverband Hessen-Thüringen, the Federal State of Hesse and the Free State of Thuringia in their capacity as shareholders and owners, the criteria for exemption from reporting on related parties that are public-sector entities are satisfied; this option is always utilised

if the business volumes involved are insignificant. The following information relates to the transactions with affiliated companies, associates and equity investments in joint ventures of the Helaba Group, the SGVHT and the Federal State of Hesse and the Free State of Thuringia in their capacity as shareholders, as well as subsidiaries of the SGVHT. The information relating to the persons in key positions at Helaba as defined in accordance with section 285 no. 21 of the HGB, including their close family relations as well as companies controlled by these persons, is also included in the following table.

The Helaba Group had the following receivables from, liabilities $\,$ due to and off-balance sheet commitments to related parties as at 31 December 2017:

	Affiliated companies	Investments in joint ventures and associates	Shareholders of Helaba	Other related parties	Total
Assets	4,829	228	2,473		7,530
Loans and advances to banks	1,019	3		_	1,022
Loans and advances to customers	1,071	211	1,649	-	2,931
Bonds and other fixed-income securities			129	_	129
Equity shares and other variable-income securities	995			_	995
Trading assets	1	_	695	_	696
Equity investments		14		-	14
Shares in affiliated companies	1,720	_	_	_	1,720
Other assets	23	_	-	_	23
Liabilities	1,552	42	1,634	_	3,228
Liabilities due to banks	724	_	114	_	838
Liabilities due to customers	315	42	1,382	_	1,739
Trading liabilities	3		58	_	61
Other liabilities	510		80	_	590
Contingent liabilities	30	76	40	_	146

The equivalent amounts as at 31 December 2016 were as follows:

in € m

	Affiliated companies	Investments in joint ventures and associates	Shareholders of Helaba	Other related parties	Total
Assets	5,021	652	2,682		8,355
Loans and advances to banks	1,178	3			1,181
Loans and advances to customers	1,007	645	1,458		3,110
Bonds and other fixed-income securities			130		130
Equity shares and other variable-income securities	1,025	_	_	-	1,025
Trading assets	7	3	1,094		1,104
Equity investments	22	_	_	_	22
Shares in affiliated companies	1,752			-	1,752
Other assets	30	1	_	-	31
Liabilities	6,069	330	2,042	4	8,445
Liabilities due to banks	4,694	_	142	_	4,836
Liabilities due to customers	832	293	1,681	4	2,810
Trading liabilities	3	_	79	_	82
Other liabilities	540	37	140	_	717
Contingent liabilities	33	84	49	_	166

Allowances of \in 40 m (31 December 2016: \in 41 m) were recognised on receivables from subsidiaries and joint ventures.

Receivables from other related parties comprise loans of \in 0 m to members of the Board of Managing Directors (31 December 2016: \in 0 m) and loans of \in 0.4 m to members of the Supervisory Board (31 December 2016: \in 0.5 m).

The total remuneration paid by the Bank to the Board of Managing Directors amounted to \in 6.6 m (2016: \in 6.5 m). A total of

€ 0.9 m (2016: € 0.9 m) was paid to the Supervisory Board and, as in the previous year, € 0.1 m was paid to the members of the Advisory Board. In addition, a total of € 2.4 m (2016: € 2.5 m) was paid to the members of the Supervisory Board as employees. An amount of € 3.4 m was paid to former members of the Board of Managing Directors and their surviving dependants (2016: € 3.1 m). Provisions of € 52.9 m were recognised for pension obligations for this group of persons (2016: € 53.7 m).

(46) Average Number of Employees During the Year

	Fer	male	Male		Total	
	2017	2016	2017	2016	2017	2016
Bank	1,162	1,139	1,576	1,566	2,738	2,705
WIBank – Wirtschafts- und Infrastrukturbank Hessen	242	234	172	169	414	403
Landesbausparkasse	149	163	104	113	253	275
Bank as a whole	1,553	1,536	1,852	1,847	3,405	3,383

(47) Executive Bodies of the Bank

Supervisory Board

Gerhard Grandke

Executive President Sparkassen- und Giroverband Hessen-Thüringen Frankfurt am Main/Erfurt

- Chairman -

Dr. Werner Henning

Chief Administrative Officer County District of Eichsfeld Heiligenstadt

- First Vice Chairman -

Dr. Thomas Schäfer

Minister of State Ministry of Finance of the State of Hesse Wiesbaden

- Second Vice Chairman -

Alexander Wüerst

Chairman of the Board of Managing Directors Kreissparkasse Köln Cologne - Third Vice Chairman –

Andreas Bausewein

Mayor City of Erfurt Erfurt

Dr. Annette Beller

Member of the Management Board B. Braun Melsungen AG Melsungen

Ingo Buchholz

Chairman of the Board of Managing Directors Kasseler Sparkasse Kassel

- until 30 September 2017 -

Patrick Burghardt

Mayor City of Rüsselsheim Rüsselsheim – until 31 December 2017 –

Georg Fahrenschon

President Deutscher Sparkassen- und Giroverband e. V. Berlin

- until 30 November 2017 -

Sven Gerich

Mayor City of Wiesbaden Wiesbaden - since 22 November 2017 – - until 15 December 2017 –

Stefan Hastrich

Chairman of the Board of Managing Directors Kreissparkasse Weilburg Weilburg

Bertram Hilgen

Mayor City of Kassel Kassel - until 21 July 2017 -

Günter Högner

Chairman of the Board of Managing Directors Nassauische Sparkasse Wiesbaden

Dr. Christoph Krämer

Chairman of the Board of Managing Directors Sparkasse Iserlohn Iserlohn

Manfred Michel

Chief Administrative Officer Country District of Limburg-Weilburg Limburg an der Lahn

Frank Nickel

Chairman of the Board of Sparkasse Werra-Meißner Eschwege

Clemens Reif

Member of the State Parliament of Hesse Wiesbaden

Thorsten Schäfer-Gümbel

Member of the State Parliament of Hesse Wiesbaden

Helmut Schmidt

Chairman of the Board of Managing Directors Kreissparkasse Saale-Orla Schleiz

Uwe Schmidt

Chief Administrative Officer County District of Kassel Kassel

Dr. Hartmut Schubert

Secretary of State Ministry of Finance of the State of Thuringia Erfurt

Wolfgang Schuster

Chief Administrative Officer County District of Lahn-Dill Wetzlar

Dr. Eric Tjarks

Chairman of the Board of Managing Directors Sparkasse Bensheim Bensheim

Arnd Zinnhardt

Member of the Group Executive Board Software AG Darmstadt

Employee representatives

Thorsten Derlitzki

Vice President Frankfurt am Main

- Fourth Vice-Chairman -

Frank Beck

Vice President

Frankfurt am Main

Gabriele Fuchs

Bank employee Offenbach

Offeribacif

Anke Glombik Vice President

Erfurt

Thorsten Kiwitz

Vice President

Frankfurt am Main

Christiane Kutil-Bleibaum

Vice President Düsseldorf

Annette Langner

Vice President Frankfurt am Main

Susanne Noll

Bank employee Frankfurt am Main Jürgen Pilgenröther Bank employee

Bank employee Frankfurt am Main

Birgit Sahliger-Rasper

Bank employee Frankfurt am Main

Susanne Schmiedebach

Vice President Düsseldorf

Thomas Sittner

Bank employee Frankfurt am Main

Members of the Board of Managing Directors

Herbert Hans Grüntker

- Chairman -

Thomas Groß

- Vice-Chairman -

Jürgen Fenk

- until 30 September 2017 -

Dr. Detlef Hosemann

Hans-Dieter Kemler

- since 1 May 2017 -

Klaus-Jörg Mulfinger

Dr. Norbert Schraad

(48) List of Shareholdings

List of shareholdings in accordance with section 285 no. 11 and section 340a (4) no. 2 of the HGB $\,$

		Holding i		Voting rights if different from holding	Equity	Net profit
No.	Name and location of the entity	Total	Thereof	Total	in € m	in € thousands
1	"Dia" Productions GmbH & Co. KG, Pullach	0.27	0.00		0.0	0
2	1822direkt Gesellschaft der Frankfurter	100.00	0.00		7.1	0
3	ABE CLEARING S.A.S à capital variable, Paris, France	1.85	1.85		20.4	4,800
4	Advent International GPE V-B Limited Partnership, George Town, Cayman Islands	1.99	1.99		29.8	1,722
5	Advent International GPE VI Limited Partnership, George Town, Cayman Islands	0.24	0.24		2,960.3	329,456
6	Airport Office One GmbH & Co. KG, Schönefeld	100.00	0.00		0.0	
7	AKA Ausfuhrkredit-Gesellschaft mbH, Frankfurt am Main	1.14	1.14		231.8	22,885
8	Almack Mezzanine I LP, London, United Kingdom	3.93	3.93		0.4	83,211
9	Almack Mezzanine II Unleveraged LP, London, United Kingdom	5.83	5.83		27.6	10,411
	AlphaHaus GmbH & Co. KG, Erzhausen	5.50	0.00		0.9	-107
11	Antenne Thüringen GmbH & Co. KG, Weimar	3.50	3.50		2.1	1,288
12_	ASTARTE Verwaltungsgesellschaft mbH & Co. Vermietungs KG, Pullach	100.00	100.00		-6.2	-137
_13	ASTARTE Verwaltungsgesellschaft mbH, Pullach	100.00	100.00		0.0	1
14_	AVW Assekuranzvermittlung der Wohnungswirtschaft GmbH & Co. KG, Bosau	11.76	0.00		0.2	15,694
15_	Bauverein für Höchst a. M. und Umgebung eG, Frankfurt am Main	0.03	0.00		28.6	762
16	BC European Capital VIII-8, Saint Peter Port, Guernsey	1.83	1.83		1,022.5	-144,023
17	BGT-Grundstücksverwaltungs- und Beteiligungsgesellschaft mbH, Frankfurt am Main	100.00	100.00		0.0	0
18	BHT Baugrund Hessen-Thüringen Gesellschaft für Baulandbeschaffung, Erschließung und Kommunalbau mbH & Co. Objekt Bauhof Main- tal KG, Frankfurt am Main	50.00	50.00	66.67	1.0	78
19	BHT Baugrund Hessen-Thüringen GmbH, Kassel	100.00	0.00		0.0	0
20	BHT-Baugrund Hessen-Thüringen Gesellschaft für Baulandbeschaffung, Erschließung und Kommunalbau mbH & Co. Objekt FBM Freizeit- bad Mühlhausen KG, Frankfurt am Main	100.00	100.00		3.4	788
21	BHT-Baugrund Hessen-Thüringen Gesellschaft für Baulandbeschaffung, Erschließung und Kommunalbau mbH & Co. Objekt GZH Gemein- dezentrum Hünstetten KG, Frankfurt am Main	100.00	100.00		1.4	152
22	BHT-Baugrund Hessen-Thüringen Gesellschaft für Baulandbeschaffung, Erschließung und Kommunalbau mbH & Co. Objekt MGK Mar-	50.00	50.00	66.67	0.5	38
	BHT-Baugrund Hessen-Thüringen Gesellschaft für Baulandbeschaffung, Erschließung und Kommunalbau mbH & Co. Objekt Sparkassenfiliale					
23	Seeheim-Jugenheim KG, Frankfurt am Main	100.00	100.00		2.1	190

		Holding i as per section 1		Voting rights if different from holding	Equity	Net profit
No.	Name and location of the entity	Total	Thereof directly	Total	in € m	in € thousands
24	BHT-Baugrund Hessen-Thüringen Gesellschaft für Baulandbeschaffung, Erschließung und Kommunalbau mbH & Co. Objekt TFK II Tief- garage Kassel 2. BA KG, Kassel	33.33	33.33	66.67	2.2	236
25	BIL Leasing GmbH & Co. Objekt Verwaltungs- gebäude Halle KG i. L., Munich	100.00	100.00	0.21	0.0	36
26	BM H Beteiligungs-Managementgesellschaft Hessen mbH, Wiesbaden	100.00	100.00		1.3	554
27	BOF III CV Investors LP, Wilmington, USA	4.16	4.16		46.2	13,768
28	Bürgschaftsbank Hessen GmbH, Wiesbaden	21.03	21.03		19.2	970
29	Bürgschaftsbank Thüringen GmbH, Erfurt	31.50	31.50		25.3	700
30	BWT Beteiligungsgesellschaft für den Wirtschaftsaufbau Thüringens mbH, Frankfurt am Main	100.00	100.00		5.3	4
31	Campus Kronberg GmbH & Co. KG, Hamburg	6.00	0.00		63.6	5,293
32	Capnamic Ventures Fund II GmbH & Co. KG, Cologne	4.27	4.27		0.0	0,0
33	CapVest Equity Partners II, L.P., Hamilton, Bermuda	3.48	3.48		144.8	2,932
34_		2.85	0.00		-19.5	-802
35_	Clareant Mezzanine Fund II (No.1) Limited Partnership, Saint Helier, Jersey	4.07	4.07		158.5	
36	Clareant Mezzanine No. 1 Fund Limited Partnership, Saint Helier, Jersey	3.40	3.40		150.4	13,276
37_	CP Campus Projekte GmbH, Frankfurt am Main	50.00	0.00		1.1	
38_	DBAG Fund IV GmbH & Co. KG i.L., Frankfurt am Main	6.13	6.13		5.5	-5,267
39	DBAG Fund V GmbH & Co. KG, Frankfurt am Main Deutsche Sparkassen Leasing AG & Co. KG,	7.59	7.59		44.7	47,227
40	Bad Homburg v. d. Höhe Deutsche WertpapierService Bank AG,	1.71	0.00		626.8	45,284
41_	Frankfurt am Main Deutscher Sparkassen Verlag Gesellschaft	3.74	3.74		180.2	8,725
42	mit beschränkter Haftung, Stuttgart	5.41	5.41		171.7	37,787
43	DIV Grundbesitzanlage Nr. 30 Frank- furt-Deutschherrnufer GmbH & Co. KG i. L., Frankfurt am Main	0.06	0.06		15.3	741
44	DKB Wohnimmobilien Beteiligungs GmbH & Co. KG, Potsdam	94.89	0.00		36.7	1,832
45	Doughty Hanson & Co. V LP No. 1, London, United Kingdom	1.60	1.60		372.5	24,588
46	Dritte OFB Friedrichstraße GmbH & Co. KG, Frankfurt am Main	100.00	0.00		0.0	0
47	Dritte OFB PE GmbH & Co. KG, Frankfurt am Main	100.00	0.00		0.0	
48	Dritte Projektentwicklungs-GmbH & Co. Schulen Landkreis Kassel KG, Kassel	6.00	0.00		10.8	1,919
49	EIG Energy Fund XIV, L.P., Dover, USA	4.05	4.05		US-\$ 98.6	US-\$ -47,543
50	Einkaufszentrum Wittenberg GmbH, Leipzig EQT Expansion Capital II (No. 1) Limited	50.00	0.00		-0.7	112
51_	Partnership, Saint Peter Port, Guernsey EQT V (No. 1) Limited Partnership,	4.57	4.57		281.7	-62,612
52	Saint Peter Port, Guernsey Erste Hessisch-Thüringische	0.28	0.28		1,189.2	-79,540
_53	Sparkassen-Kapitaleinlagengesellschaft mbH & Co. KG, Sömmerda	6.39	0.00		0.3	216

		Holding i as per section 1		Voting rights if different from holding	Equity	Net profit
No.	Name and location of the entity	Total	Thereof directly	Total	in € m	in € thousands
54	Erste OFB Friedrichstraße GmbH & Co. KG, Frankfurt am Main	100.00	0.00		0.0	0
55	Erste Schulen Landkreis Kassel Verwaltungs-GmbH, Kassel	6.00	0.00		0.1	4
	Erste ST Berlin Projekt GmbH & Co KG, Berlin	0.50	0.00		0.0	-8
57	Erste Veritas Frankfurt GmbH & Co. KG, Frankfurt am Main	100.00	0.00		70.4	1
58	Erwerbsgesellschaft der S-Finanzgruppe mbH & Co. KG, Neuhardenberg	1.76	1.76		3,309.3	45,029
59	EUFISERV Payments s.c.r.l., Brussels, Belgium	11.37	11.37		0.2	46
60	Fachmarktzentrum Fulda GmbH & Co. KG, Munich	5.10	0.00		42.6	1,592
61	FAM-Grundstücksverwaltungs- und Beteiligungsgesellschaft mbH, Frankfurt am Main	100.00	100.00		0.2	5
62	Family Office der Frankfurter Bankgesellschaft AG, Frankfurt am Main	100.00	0.00		n.a	n.a.
63	FHP Friedenauer Höhe Dritte GmbH & Co. KG, Berlin	75.00	0.00		n.a	n.a.
64	FHP Friedenauer Höhe Erste GmbH & Co. KG, Berlin	75.00	0.00		n. a.	n.a.
65	FHP Friedenauer Höhe Fünfte GmbH & Co. KG, Berlin	75.00	0.00		n.a.	n.a.
66	FHP Friedenauer Höhe Projekt GmbH, Berlin	75.00	0.00		n. a.	n.a.
67	FHP Friedenauer Höhe Sechste GmbH & Co. KG., Berlin	75.00	0.00		n.a.	n.a.
68_	FHP Friedenauer Höhe Vierte GmbH & Co. KG, Berlin	75.00	0.00		n. a	n.a.
69	FHP Friedenauer Höhe Zweite GmbH & Co. KG, Berlin	75.00	0.00		n. a	n.a.
	Fiducia & GAD IT AG, Karlsruhe	0.02	0.00		435.1	33,969
	FIDUCIA Mailing Services eG, Karlsruhe	0.13	0.06		0.1	0
72	FinTecH Community Frankfurt GmbH, Frankfurt am Main	33.33	33.33		n.a.	n.a.
73	FMZ Fulda Verwaltung GmbH, Frankfurt am Main	100.00	0.00		0.0	₁
74	Fourth Cinven Fund (No. 1) Limited Partnership, Saint Peter Port, Guernsey	1.42	1.42		1,022.0	1,412,618
75	Frankfurter Bankgesellschaft (Deutschland) AG, Frankfurt am Main	100.00	0.00		11.3	968
76	Frankfurter Bankgesellschaft (Schweiz) AG, Zurich, Switzerland	100.00	100.00		CHF 107.8	CHF 2,906
77	Frankfurter Sparkasse, Frankfurt am Main	100.00	100.00		843.2	45,000
78	FRAWO Frankfurter Wohnungs- und Sied- lungs-Gesellschaft mbH, Frankfurt am Main	100.00	0.00		0.2	0
79	G & O Alpha Hotelentwicklung GmbH, Frankfurt am Main	50.00	0.00		0.1	-3
80	G & O Alpha Projektentwicklungs-GmbH & Co. KG, Frankfurt am Main	50.00	0.00		0.2	-4
81	G & O Alpha Verwaltungsgesellschaft mbH, Frankfurt am Main	50.00	0.00		0.1	5
82	G & O Baufeld Alpha 2. BA GmbH & Co. KG, Frankfurt am Main	50.00	0.00		0.1	-4
83	G & O Gateway Gardens Dritte GmbH & Co. KG, Frankfurt am Main	50.00	0.00		0.0	-5
84	G & O Gateway Gardens Erste GmbH & Co. KG, Frankfurt am Main	50.00	0.00		0.5	379
85	G & O Verwaltungsgesellschaft mbH, Frankfurt am Main	50.00	0.00		0.0	

		Holding in as per section 1		Voting rights if different from holding	Equity	Net profit
No.	Name and location of the entity	Total	Thereof directly	Total	in € m	in € thousands
86	G&O MK 15 Bauherren GmbH & Co. KG, Frankfurt am Main	50.00	0.00		0.0	-27
87	G+S Wohnen in Frankfurt am Main GmbH, Frankfurt am Main	100.00	0.00		23.4	O 1)
88	Galerie Lippe GmbH & Co. KG, Frankfurt am Main	94.90	0.00		-1.8	-2,122
89	gatelands Projektentwicklung GmbH & Co. KG, Schönefeld	75.00	0.00		-0.9	
90	gatelands Verwaltungs GmbH, Schönefeld	75.00	0.00		0.0	2
91	GeckoGroup AG insolvency proceedings, Wetzlar	5.02	5.02		0.0	0,0
92	GELIMER Verwaltungsgesellschaft mbH & Co. Vermietungs KG, Pullach	8.93	8.93		-1.9	167
93	GGM Gesellschaft für Gebäude-Management mbH, Erfurt	100.00	0.00		0.3	O 1)
94	GHT Gesellschaft für Projektmanagement Hessen-Thüringen mbH, Frankfurt am Main	100.00	0.00		0.3	O 1)
95	GIMPRO Beteiligungs- und Geschäftsführungs- gesellschaft mbH, Frankfurt am Main	100.00	0.00		0.2	4
96	GIZS GmbH & Co. KG, Frankfurt am Main	33.33	33.33		14.7	-3,653
97	GIZS Verwaltungs-GmbH, Frankfurt am Main	33.33	33.33		0.0	-10
98	GLB GmbH & Co. OHG, Frankfurt am Main	11.20	11.20		5.4	729
99	GLB-Verwaltungs-GmbH, Frankfurt am Main	11.20	11.20		0.0	2
100	GLD Verwaltungsgesellschaft GmbH, Frankfurt am Main	100.00	0.00		0.0	0
101	GOB Dritte E & A Grundbesitz GmbH, Frankfurt am Main	47.00	0.00		-3.4	-232
102	GOB Projektentwicklung E & A GmbH & Co. Siebte Rhein-Main KG, Frankfurt am Main	8.84	0.00		5.3	1,095
103	GOB Projektentwicklung Fünfte GmbH & Co. KG, Frankfurt am Main	8.84	0.00		0.0	-10
104	GOB Projektentwicklungsgesellschaft E & A mbH, Frankfurt am Main	50.00	0.00		0.0	0
105	Gründerfonds Ruhr GmbH & Co. KG, Essen	8.96	8.96		0.0	-22
106	Grundstücksgesellschaft Gateway Gardens GmbH, Frankfurt am Main	33.33	0.00		4.3	-1,333
107	Grundstücksgesellschaft Limes-Haus Schwalbach II GbR, Frankfurt am Main	100.00	0.00		0.1	47
108	Grundstücksverwaltungsgesellschaft Kaiserlei GmbH & Co. Projektentwicklung Epinayplatz KG, Frankfurt am Main	100.00	0.00		2.4	2,643
109	Grundstücksverwaltungsgesellschaft Kaiserlei GmbH, Frankfurt am Main	100.00	0.00		0.0	-10
110	GSG Siedlungsgesellschaft für Wohnungs- und Städtebau mbH, Frankfurt am Main	100.00	5.10		76.4	4,895
111	GWH Bauprojekte GmbH, Frankfurt am Main	100.00	0.00		13.6	0 1)
112	GWH Immobilien Holding GmbH, Frankfurt am Main	100.00	100.00		949.9	O 1)
113	GWH Wohnungsgesellschaft mbH Hessen, Frankfurt am Main	100.00	0.00		368.5	50,667
114	HaemoSys GmbH, Jena	38.33	0.00		-4.8	
115	Hafenbogen GmbH & Co. KG, Frankfurt am Main	100.00	100.00		-0.3	
116	HANNOVER LEASING GmbH & Co. KG, Pullach	5.10	5.10		1.5	
117	HANNOVER LEASING Life Invest Deutschland I GmbH & Co. KG, Pullach	43.10	0.00		12.9	-407
118	HANNOVER LEASING Life Invest Deutschland II GmbH & Co. KG, Pullach	63.10	0.00		13.5	-365

		Holding i as per section 1		Voting rights if different from holding	Equity	Net profit
No.	Name and location of the entity	Total	Thereof directly	Total	in € m	in € thousands
119	HANNOVER LEASING Wachstumswerte Asien 1 GmbH & Co. KG, Pullach	54.51	0.00		18.5	-210
120	Haus am Brüsseler Platz GmbH & Co. KG, Frankfurt am Main	100.00	0.00		0.0	-68
121	Helaba Asset Services, Dublin, Ireland	100.00	100.00		54.8	221
122	Helaba Gesellschaft für Immobilienbewertung mbH, Frankfurt am Main	100.00	100.00		0.2	0
123	Helaba Invest Kapitalanlagegesellschaft mbH, Frankfurt am Main	100.00	100.00		13.0	<u> </u>
124	Helaba Projektbeteiligungsgesellschaft für Immobilien mbH, Frankfurt am Main	100.00	100.00		4.5	54
125	Helaba Representação Ltda., São Paulo, Brazil	100.00	99.00		n.a.	n.a.
126	Helaba-Assekuranz-Vermittlungsgesellschaft mbH, Frankfurt am Main	50.00	50.00		0.7	354
127	Helicon Verwaltungsgesellschaft mbH & Co. Immobilien KG, Pullach	5.92	0.00		-129.9	5,151
128	Hello Darmstadt Projektentwicklung GmbH & Co. KG, Frankfurt am Main	100.00	0.00		-0.1	-150
129	Herkules Grundbesitz GmbH & Co. Frankfurt KG, Berlin	5.10	5.10		2.6	756
130	Hessen Kapital I GmbH, Wiesbaden	100.00	100.00		34.4	233
131	Hessen Kapital II GmbH, Wiesbaden	100.00	100.00		6.8	206
132	Hessische Landgesellschaft mbH Staatliche Treuhandstelle für ländliche Bodenordnung, Kassel	37.11	37.11		70.1	5,151
400	Hessisch-Thüringische Sparkassen-Beteili-	15.40	0.00			507
133	gungsgesellschaft mbH, Frankfurt am Main HeWiPPP II GmbH & Co. KG,	15.49	0.00		1.8	507
134	Frankfurt am Main Horus AWG GmbH, Pöcking	100.00 50.00	0.00		<u>2.6</u> -0.1	<u>34</u>
136	HTB Grundstücksverwaltungsgesellschaft mbH, Frankfurt am Main	100.00	100.00		0.1	10
137	Hutton Collins Capital Partners II L.P., London, United Kingdom	1.40	1.40		57.3	5,590
138	Hutton Collins Capital Partners III L.P., London, United Kingdom	1.45	1.45		190.6	-56,026
139	Icon Brickell LLC, Miami, USA	14.94	14.94		US-\$ 0.0	US-\$ - 154
140	Innovationsfonds Hessen-Verwaltungsgesell-schaft mbH i.L., Frankfurt am Main	100.00	100.00		0.1	0
141	Interessengemeinschaft Frankfurter Kreditinstitute GmbH, Frankfurt am Main	16.90	4.21		25.4	9,691
142	Investcorp Private Equity 2007 Fund, L.P., George Town, Cayman Islands	2.01	2.01		US-\$ 300.8	US-\$ 42,431
143	Kalypso Projekt GmbH & Co. KG, Frankfurt am Main	100.00	0.00		0.0	11_
144	KHR Hessengrund-Gesellschaft für Bauland- beschaffung, Erschließung und Kommunalbau mbH & Co. Objekt Kulturhalle Rödermark KG, Frankfurt am Main	50.00	50.00	66.67	3.2	437
145	Komplementarselskabet Logistica CPH ApS, Kastrup, Denmark	52.00	52.00		DKK 0.0	DKK -3
146	Königstor Verwaltungs-GmbH, Kassel	100.00	0.00		0.0	-1
147	Kornmarkt Arkaden Dritte GmbH & Co. KG, Frankfurt am Main	100.00	0.00		-0.1	-66
148	Kornmarkt Arkaden Erste GmbH & Co. KG, Frankfurt am Main	100.00	0.00		-2.8	-280
149	Kornmarkt Arkaden Verwaltung GmbH, Frankfurt am Main	100.00	0.00		0.0	3

		Holding i as per section 1		Voting rights if different from holding Equi		Net profit	
No.	Name and location of the entity	Total	Thereof directly	Total	in € m	in € thousands	
150	Kornmarkt Arkaden Vierte GmbH & Co. KG, Frankfurt am Main	100.00	0.00		-0.1	-23	
151	Kornmarkt Arkaden Zweite GmbH & Co. KG, Frankfurt am Main	100.00	0.00		-0.8	-316	
152	LB(Swiss) Investment AG, Zurich, Switzerland	100.00	0.00		CHF 10.2	CHF 1,628	
153	LBS Immobilien GmbH, Frankfurt am Main	100.00	100.00		0,7	87	
154	LBS IT Informations-Technologie GmbH & Co KG, Berlin	7.30	7.30		0.0	47	
155	LHT MSIP, LLC, Wilmington, USA	100.00	0.00		US-\$ 7.0	US-\$ 0	
156	LHT Power Three LLC, Wilmington, USA	100.00	100.00		US-\$ 33.7	US-\$ -364	
157	LHT TCW, LLC, Wilmington, USA	100.00	0.00		US-\$ 21.3	US-\$ 413	
158	LHT TPF II, LLC, Wilmington, USA	100.00	0.00		US-\$ 5.9	US-\$ -523	
159	Logistica CPH K/S, Kastrup, Denmark	53.33	53.33		OS-φ 5.9 DKK 0.8		
						DKK 1,624	
160	Magical Produktions GmbH & Co. KG, Pullach	1.50	0.00		-8.9	10,193	
161	Magnolia GmbH & Co. KG, Nonnweiler Magnum Capital, L.P., Edinburgh,	6.00	0.00		-0.1		
162	United Kingdom	1.45	1.45		564.9	130,710	
163	Marienbader Platz Projektentwicklungsgesell- schaft mbH & Co. Bad Homburg v.d.H. KG, Frankfurt am Main	50.00	0.00		0.4	5	
164	Marienbader Platz Projektentwicklungsgesell- schaft mbH, Frankfurt am Main	50.00	0.00		0.1	2	
165	MAVEST Vertriebsgesellschaft mbH, Frankfurt am Main	100.00	0.00		0.0	0	
166	MAVEST Wohnungsbaugesellschaft mbH, Frankfurt am Main	99.99	0.00		8.1	1,313	
167	MBG H Mittelständische Beteiligungsgesellschaft Hessen mbH, Wiesbaden	32.52	32.52		10.4	402	
168	Merian GmbH Wohnungsunternehmen, Frankfurt am Main	94.90	0.00		23.1	1,092	
169	MESTO Grundstücksgesellschaft mbH & Co. KG, Grünwald	1.00	1.00		-3.8	248	
170	Mezzanine Management Fund IV ,A' L.P., Hamilton, Bermuda	7.46	7.46		53.3	-26,636	
171	MezzVest II, L.P., Saint Helier, Jersey	3.50	3.50		0.1	-18,867	
172	Mittelhessenfonds GmbH, Wiesbaden	100.00	100.00		-2.5	24	
173	Mittelständische Beteiligungsgesellschaft Thüringen mbH, Erfurt	38.56	38.56		23.7	1,214	
174	Montindu S.A./N.V., Brussels, Belgium	100.00	99.97		15.1	227	
175	Multi Park Mönchhof Dritte GmbH & Co. KG, Neu-Isenburg	50.00	0.00		0.5	-13	
176	Multi Park Mönchhof GmbH & Co. KG, Neu-Isenburg	50.00	0.00		0.0		
177	Multi Park Mönchhof Main GmbH & Co. KG, Neu-Isenburg	50.00	0.00		1.6	1,511	
178	Multi Park Verwaltungs GmbH, Neu-Isenburg	50.00	0.00		0.0		
179	NASP III/V GmbH, Marburg	14.92	0.00		2.8	-716	
180	Nassauische Heimstätte Wohnungs- und Entwicklungsgesellschaft mbH, Frankfurt am Main	0.89	0.00		495.8	29,432	
181	neue leben Pensionsverwaltung AG, Hamburg	3.20	0.00		2.3	-52	
182	Neunte P 1 Projektgesellschaft mbH & Co. KG, Frankfurt am Main	100.00	0.00		0.0	-53	
183	North Haven Infrastructure Partners LP, Wilmington, USA	0.25	0.00		US-\$ 2,431.6	US-\$ 93,198	
184	Nötzli, Mai & Partner Family Office AG, Zurich, Switzerland	100.00	0.00		CHF 0.3	CHF 65	
185	Objekt Limes Haus GmbH & Co. KG, Hamburg	5.10	0.00		17.0	568	

		Holding in % as per section 16 (4) A		Voting rights if different from holding	Equity	Net profit
No.	Name and location of the entity	Total	Thereof directly	Total	in € m	in € thousands
186	OFB & Procom Objekt Neu-Ulm GmbH & Co. KG, Neu-Ulm	50.00	0.00		0.4	7
187	OFB & Procom Rüdesheim GmbH & Co. KG, Frankfurt am Main	50.00	0.00		-0.1	
188	OFB Berlin Projekt GmbH, Berlin	100.00	0.00		0.0	-1
189	OFB Beteiligungen GmbH, Frankfurt am Main	100.00	0.00		5.9	90
190	OFB Projektentwicklung GmbH, Frankfurt am Main	100.00	100.00		1.1	0
191	OFB Projektverwaltung GmbH, Frankfurt am Main	100.00	0.00		0.0	1
192	Office One Verwaltung GmbH, Schönefeld	100.00	0.00		0.0	1
100	PALMYRA Verwaltungsgesellschaft mbH & Co. Vermietungs KG S.e.n.c., Luxembourg,	F 00	0.00		00.0	000
193	Luxembourg	5.20	0.00		69.6	363
194	Pan-European Infrastructure Fund LP, Saint Helier, Jersey	0.73	0.73		2,897.7	257,682
195	PATRIZIA Hessen Zehn GmbH & Co. KG, Frankfurt am Main	5.20	0.00		-1.3	-165
196	PineBridge PEP IV Co-Investment L.P., Wilmington, USA	9.51	0.00		US-\$ 18.1	US-\$ -3,908
197	PineBridge PEP IV Non-U.S. L.P., Wilmington, USA	17.00	0.00		US-\$ 16.8	US-\$ 1,010
198	PineBridge PEP IV Secondary L.P., Wilmington, USA	16.10	0.00		US-\$ 10.9	US-\$ -555
199	PineBridge PEP IV U.S. Buyout L.P., Wilmington, USA	17.21	0.00		US-\$ 42.3	US-\$ 5,098
200	PineBridge PEP IV U.S. Venture L.P., Wilmington, USA	17.51	0.00		US-\$ 21.9	US-\$ 83
201	Private Equity Thüringen GmbH & Co. KG, Erfurt	14.11	14.11		2.7	 31
202	Procom & OFB Projektentwicklung GmbH, Hamburg	50.00	0.00		0.0	-3
203	Projekt Erfurt B38 GmbH & Co. KG, Frankfurt am Main	100.00	0.00		-0.2	-210
204	Projekt Feuerbachstraße Verwaltung GmbH, Frankfurt am Main	70.00	0.00		0.0	0
205	Projekt Hirschgarten MK8 GmbH & Co. KG, Frankfurt am Main	100.00	0.00		-1.0	 _615
206	Projekt Wilhelmstraße Wiesbaden GmbH & Co. KG, Frankfurt am Main	30.00	0.00		-1.2	-220
207	Projekt Wilhelmstraße Wiesbaden Verwaltung GmbH, Frankfurt am Main	30.00	0.00		n.a.	n. a.
208	Projektentwicklung Königstor GmbH & Co. KG, Kassel	100.00	0.00		-0.4	-743
209	Projektentwicklung Neuwerkstraße 17 GmbH & Co. KG, Frankfurt am Main	100.00	0.00		0.0	-1
210	Projektentwicklungs-GmbH & Co. Landratsamt KG, Wolfhagen	6.00	0.00		3.0	456
211	Projektentwicklungs-GmbH & Co. Schule an der Wascherde KG, Lauterbach	6.00	0.00		0.2	16
212	Projektgesellschaft Andreasstraße mbH, Erfurt	6.00	0.00		0.6	
213	Projektgesellschaft ILP Erfurter Kreuz mbH & Co. KG, Frankfurt am Main	100.00	0.00		0.0	
214	PVG GmbH, Frankfurt am Main	100.00	100.00		0.4	252
215	Rebstöcker Straße GmbH & Co. KG, Hamburg	5.10	0.00		-17.8	-412
216	Rotunde – Besitz- und Betriebsgesellschaft der S-Finanzgruppe mbH & Co. KG, Erfurt	60.00	60.00	33.33	0.6	48
217	Rotunde Verwaltungsgesellschaft mbH, Erfurt	60.00	60.00	33.33	n.a.	n.a.

		Holding in as per section 1		Voting rights if different from holding	Equity	Net profit
No.	Name and location of the entity	Total	Thereof directly	Total	in € m	in € thousands
	RSU Rating Service Unit GmbH & Co. KG,					
218	Munich	9.60	9.60		14.9	1,825
219	S CountryDesk GmbH, Cologne	5.00	2.50		0.4	32
220	S.W.I.F.T. Society for Worldwide Interbank Financial Telecommunication SCRL, La Hulpe, Belgium	0.00	0.00		325.2	20,722
221	S-Beteiligungsgesellschaft Hessen-Thüringen mbH, Frankfurt am Main	100.00	100.00		6.2	-13
222	SCHUFA Holding AG, Wiesbaden	0.28	0.00		75.5	28,228
223	SIX Group AG, Zurich, Switzerland	0.00	0.00		CHF 2,554.4	CHF 221,100
224	SIZ GmbH, Bonn	5.32	5.32		4.9	334
225	SKYGARDEN Arnulfpark Verwaltungs GmbH, Grünwald	50.00	0.00		0.0	0
226	sono west Projektentwicklung GmbH & Co. KG, Frankfurt am Main	70.00	0.00		15.0	-581
227	Sparkassen-Marktservice Beteiligungs GmbH & Co. KG, Frankfurt am Main	50.00	40.00		8.0	224
228	Sparkassen-Marktservice Verwaltungs GmbH, Frankfurt am Main	50.00	40.00		0.0	0
229	SQO Stadt Quartier Offenburg GmbH & Co. KG, Frankfurt am Main	100.00	0.00		-0.2	-120
230	Stresemannquartier GmbH & Co. KG, Berlin	50.00	0.00		0.5	30,842
231	Systeno GmbH, Frankfurt am Main	100.00	0.00		2.2	265
201	TCW/Crescent Mezzanine Partners IVB, L.P.,		0.00			
232	Los Angeles, USA TdW südwest Treuhandgesellschaft für die	2.08	0.00		US-\$ 29.4	US-\$ -6,336
233	Südwestdeutsche Wohnungswirtschaft mbH, Frankfurt am Main	3.25	0.00		1.8	121
234	TE Beta GmbH, Frankfurt am Main	100.00	100.00		0.4	96
235	TE Gamma GmbH, Frankfurt am Main	100.00	100.00		0.1	
236	TE Kronos GmbH, Frankfurt am Main	100.00	100.00		1.7	-2
237	Tenaska Power Fund, L.P., Wilmington, USA	1.55	0.00		US-\$ 32.7	US-\$ 4,625
238	TF H III Technologiefonds Hessen Gesellschaft mit beschränkter Haftung, Wiesbaden	25.00	25.00		1.7	-72
000	TF H Technologie-Finanzierungsfonds Hessen Gesellschaft mit beschränkter Haftung (TF H		00.07		0.6	
239	GmbH) i. L., Frankfurt am Main TFK Hessengrund-Gesellschaft für Bauland- beschaffung, Erschließung und Kommunalbau mbH & Co. Objekt Tiefgarage Friedrichsplatz	66.67	66.67	66.66	0.6	-2
240	Kassel KG i. L., Kassel	33.33	33.33	66.67	1.5	
241	THE TRITON FUND II L.P., Saint Helier, Jersey	0.77	0.77		400.5	122,886
242	TPF II, LP, Wilmington, USA	2.37	0.00		US-\$ 78.3	US-\$ 7,708
243	Triton Fund III L.P., Saint Helier, Jersey True Sale International GmbH,	0.71	0.71		1,681.6	613,480
244	Frankfurt am Main unlQus Projektentwicklung GmbH & Co. KG,	7.69	7.69		4.8	46
245	Frankfurt am Main Unterstützungseinrichtung der Landesbank Hessen Thüringen CmbH. Frankfurt am Mein	100.00	0.00		-0.1 0.0	<u>-117</u> -
246	Hessen-Thüringen GmbH, Frankfurt am Main VCM Golding Mezzanine GmbH & Co. KG, München	6.48	6.48		6.7	3,252
248	VCM Golding Mezzanine SICAV II, Luxembourg, Luxembourg	4.20	4.20		73.6	10,648
	Versicherungsservice der Frankfurter Sparkasse	100.00	0.00		0.3	0
249	GmbH, Frankfurt am Main	100.00	0.00		0.5	U

		Holding i as per section 1		Voting rights if different from holding	Equity	Net profit
No.	Name and location of the entity	Total	Thereof directly	Total	in € m	in € thousands
251	Verso Projektentwicklung GmbH & Co. KG, Frankfurt am Main	100.00	0.00		1.8	782
252	Vierte Airport Bureau-Center KG Airport Bureau Verwaltungs GmbH & Co., Berlin	31.98	31.98		-4.9	-1,748
253	Vierte OFB Friedrichstraße GmbH & Co. KG, Frankfurt am Main	100.00	0.00		0.0	0
254	Vierte OFB PE GmbH & Co. KG, Frankfurt am Main	100.00	0.00		0.0	0
255	Volks- Bau- und Sparverein Frankfurt am Main eG, Frankfurt am Main	0.01	0.00		10.6	3,557
256	Westhafen Haus GmbH & Co. Projektentwick- lungs-KG, Frankfurt am Main	50.00	0.00		-0.2	0
257	Westhafen-Gelände Frankfurt am Main GbR, Frankfurt am Main	0.00	0.00	33.33	0.0	-3
258	WoWi Media GmbH & Co. KG, Hamburg	23.72	0.00	19.24	2.8	-11
259	Zweite Hessisch-Thüringische Sparkassen- Kapitaleinlagengesellschaft mbH & Co. KG, Battenberg	10.32	0.00		0.4	265
260	Zweite OFB Friedrichstraße GmbH & Co. KG, Frankfurt am Main	100.00	0.00		0.0	0
261	Zweite OFB PE GmbH & Co. KG, Frankfurt am Main	100.00	0.00		0.2	186
262	Zweite Schulen Landkreis Kassel Verwaltungs-GmbH, Kassel	6.00	0.00		0.1	3
263	Zweite ST Berlin Projekt GmbH & Co. KG, Berlin	0.50	0.00		-0.1	-114

¹⁾ A profit and loss transfer agreement has been signed with the entity. n. a.: There are no adopted annual financial statements.

(49) List of Positions on Supervisory Bodies in Accordance with Section 340a (4) No. 1 of the HGB

Positions held by the members of the Board of Managing Directors

Office holder	Corporation	Function
Herbert Hans Grüntker	Frankfurter Bankgesellschaft (Schweiz) AG, Zurich, Switzerland	Member
	GWH Immobilien Holding GmbH, Frankfurt am Main	Member
	Helaba Invest Kapitalanlagegesellschaft mbH, Frankfurt am Main	Chairman
Hans-Dieter Kemler	Frankfurter Sparkasse, Frankfurt am Main	Member
	Helaba Invest Kapitalanlagegesellschaft mbH, Frankfurt am Main	Member
Thomas Groß	Deutscher Sparkassen Verlag GmbH, Stuttgart	Member
	Frankfurter Bankgesellschaft (Schweiz) AG, Zurich, Switzerland	President
	Frankfurter Sparkasse, Frankfurt am Main	First Vice-Chairman
	DSGF Deutsche Servicegesellschaft für Finanzdienstleister mbH	Member
Dr. Detlef Hosemann	Deutsche WertpapierService Bank AG, Frankfurt am Main	Member
	Frankfurter Sparkasse, Frankfurt am Main	Chairman
	GWH Immobilien Holding GmbH, Frankfurt am Main	Vice-Chairman
Klaus-Jörg Mulfinger	Frankfurter Sparkasse, Frankfurt am Main	Member
	Thüringer Aufbaubank, Erfurt	Member

Positions held by other employees

Office holder	Corporation	Function
Diana Häring	AKA Ausfuhrkredit-Gesellschaft mbH, Frankfurt am Main	Member
Dieter Kasten	GWH Immobilien Holding GmbH, Frankfurt am Main	Member
Dirk Mewesen	Helaba Asset Services, Dublin, Ireland	Member
Dr. Ulrich Pähler	Helaba Asset Services, Dublin, Ireland	Vice-Chairman
Dr. Michael Reckhard	Bürgschaftsbank Hessen GmbH, Wiesbaden	Member
Klaus Georg Schmidbauer	Bürgschaftsbank Thüringen GmbH, Erfurt	Member
André Stolz	Nassauische Sparkasse, Wiesbaden	Member

(50) Report on Events After the Reporting Date

There were no significant events after the end of the financial year on 31 December 2017.

Frankfurt am Main/Erfurt, 27 February 2018

Landesbank Hessen-Thüringen Girozentrale

The Board of Managing Directors

Grüntker Groß Dr. Hosemann

Kemler Mulfinger Dr. Schraad

Responsibility Statement

"To the best of our knowledge, and in accordance with the applicable reporting principles, the annual financial statements give a true and fair view of the assets, liabilities, financial position and results of operations of Landesbank Hessen-Thüringen Girozentrale, and the management report includes a fair review of the development and performance of the business and the position of the Bank, together with a description of the material opportunities and risks associated with the expected development of Landesbank Hessen-Thüringen Girozentrale."

Frankfurt am Main/Erfurt, 27 February 2018

Landesbank Hessen-Thüringen Girozentrale

The Board of Managing Directors

Grüntker Groß Dr. Hosemann

Kemler Mulfinger Dr. Schraad

Independent Auditor's Report

To Landesbank Hessen-Thüringen Girozentrale, Frankfurt am Main/Erfurt

Report on the Audit of the Annual Financial Statements and of the Management Report

Audit Opinions

We have audited the annual financial statements of Landesbank Hessen-Thüringen Girozentrale, Frankfurt am Main/Erfurt, which comprise the balance sheet as at 31 December 2017, and the statement of profit and loss for the financial year from 1 January to 31 December 2017, and notes to the financial statements, including the recognition and measurement policies presented therein. In addition, we have audited the management report of Landesbank Hessen-Thüringen Girozentrale for the financial year from 1 January to 31 December 2017. We have not audited the content of the non-financial statement pursuant to \$ (Article) 289b Abs. (paragraph) 1 HGB (Handelsgesetzbuch: German Commercial Code).

In our opinion, on the basis of the knowledge obtained in the audit,

 the accompanying annual financial statements comply, in all material respects, with the requirements of German commercial law and give a true and fair view of the assets, liabilities and financial position of the Company as at 31 December 2017 and of its financial performance for the financial year from 1 January to 31 December 2017 in compliance with German Legally Required Accounting Principles, and

• the accompanying management report as a whole provides an appropriate view of the Company's position. In all material respects, this management report is consistent with the annual financial statements, complies with German legal requirements and appropriately presents the opportunities and risks of future development. Our audit opinion on the management report does not cover the content of the non-financial statement referred to above.

Pursuant to § 322 Abs. 3 Satz (sentence) 1 HGB, we declare that our audit has not led to any reservations relating to the legal compliance of the annual financial statements and of the management report.

Basis for the Audit Opinions

We conducted our audit of the annual financial statements and of the management report in accordance with § 317 HGB and the EU Audit Regulation (No. 537/2014, referred to subsequently as "EU Audit Regulation") and in compliance with German Generally Accepted Standards for Financial Statement Audits promulgated by the Institut der Wirtschaftsprüfer (Institute of Public Auditors in Germany) (IDW). Our responsibilities under those requirements and principles are further described in the "Auditor's Responsibilities for the Audit of the Annual Financial Statements and of the Management Report" section of our auditor's report. We are independent of the Company in accordance with the

requirements of European law and German commercial and professional law, and we have fulfilled our other German professional responsibilities in accordance with these requirements. In addition, in accordance with Article 10 (2) point (f) of the EU Audit Regulation, we declare that we have not provided non-audit services prohibited under Article 5 (1) of the EU Audit Regulation. We believe that the audit evidence we have obtained is sufficient and appropriate to provide a basis for our audit opinions on the annual financial statements and on the management report.

Key Audit Matters in the Audit of the Annual Financial Statements

Independent Auditor's Report

Key audit matters are those matters that, in our professional judgment, were of most significance in our audit of the annual financial statements for the financial year from 1 January to 31 December 2017. These matters were addressed in the context of our audit of the annual financial statements as a whole, and in forming our audit opinion thereon; we do not provide a separate audit opinion on these matters.

In our view, the matters of most significance in our audit were as follows:

- 1. Risk provisions for the ship loan portfolio
- 2. Measurement of general loan loss allowances in the lending business

Our presentation of these key audit matters has been structured in each case as follows:

- 1. Matter and issue
- 2. Audit approach and findings
- 3. Reference to further information

Hereinafter we present the key audit matters:

1. Risk provisions for the ship loan portfolio

- 1. Among other things, ship loans are reported in the Company's annual financial statements under the "Loans and advances to customers" balance sheet item. A risk provision has been recognized for the ship loan portfolio, comprising specific and general loan loss allowances. In the 2017 financial year, the ship loan portfolio represented the main driver of additions to the specific loan loss allowances due to the further deterioration of the market environment. In calculating the risk provision, the executive directors made estimates, specifically in relation to the development of future charter rates and assumptions regarding the realization of the ships which were financed and pledged as security. Given that these measurement parameters have a significant influence on the amount of any allowances which may become necessary and these allowances are subject to considerable uncertainties to that extent, this matter was of particular importance during our audit.
- 2. As part of our audit, we assessed, among other things, the appropriateness of the relevant lending processes in the Company's internal control system for valuing ship loans and examined their effectiveness with the assistance of functional tests. We also included the business organization, IT systems and valuation models in this area in our assessment. In addition, we assessed the valuation of ship loans, including the appropriateness of estimates, on a risk-

- oriented test basis in which we, inter alia, confirmed the correct application of the valuation models and the appropriateness of the future charter rates and additional input factors used. In addition, our assessment of the valuation assumptions made by the executive directors was based on general and sector-specific market expectations. Overall, the measurement inputs and assumptions used by the executive directors of the Company to value the ship loan portfolio are in line with our expectations and are also within the ranges considered by us to be reasonable.
- 3. With respect to the ship loan portfolio, we refer to the disclosures in the notes relating to the risk provisions in the lending business in general under notes (1) and (41), which also cover risk provisioning for the ship loan portfolio.

2. Measurement of general loan loss allowances in the lending business

- 1. In the Company's annual financial statements as of 31 December 2017, general loan loss allowances are deducted from the "Loans and advances to banks" and "Loans and advances to customers" balance sheet items. The general loan loss allowances include an additional provision element which the Company recognized to protect against additional risks in individual loan sub-portfolios not yet identified by statistical analyses. A majority of these asof-yet unidentified risks relate to the ship loan portfolio. The selection of the affected loan sub-portfolios and the measurement of the additional general loan loss allowances recognized in respect of these sub-portfolios depend to a large extent on estimates by the executive directors of the Company. The measurement is therefore subject to considerable uncertainty and was of particular importance for our audit.
- 2. As part of our audit, we assessed, among other things, the justification provided by the executive directors for selecting those loan sub-portfolios which in their view necessitated the recognition of additional general loan loss allowances above and beyond the loan loss allowances recognized as part of the regular parameters-based process. Furthermore, we verified the underlying measurement bases for recognizing additional loan loss allowances for the individual loan sub-portfolios and assessed the appropriateness of the measurement parameters used (e.g., credit spreads for certain country risks and collateral values for ship loans observable on the market). In addition, we verified the mathematical accuracy of the Company's calculations. With respect to the ship loan portfolio, we assessed in particular whether changes in the specific loan loss allowances for ship loans during the financial year were adequately taken into account when measuring the additional general loan loss allowances and in that respect that no allowances were double-booked. Ove-

rall, the measurement inputs and assumptions used by the executive directors to measure the additional general loan loss allowances are in line with our expectations and are also within the ranges considered by us to be reasonable.

3. The Company's disclosures relating to the general loan loss allowances in the lending business are contained in note (1) of the notes to the financial statements.

Other Information

The executive directors are responsible for the other information. The other information comprises the non-financial statement pursuant to \$ 289b Abs. 1 HGB.

The other information comprises further the remaining parts of the annual financial report – excluding cross-references to external information – with the exception of the audited annual financial statements, the audited management report and our auditor's report.

Our audit opinions on the annual financial statements and on the management report do not cover the other information, and consequently we do not express an audit opinion or any other form of assurance conclusion thereon.

In connection with our audit, our responsibility is to read the other information and, in so doing, to consider whether the other information

- is materially inconsistent with the annual financial statements, with the management report or our knowledge obtained in the audit, or
- otherwise appears to be materially misstated.

Responsibilities of the Executive Directors and of the Supervisory Board for the Annual Financial Statements and the Management Report

The executive directors are responsible for the preparation of the annual financial statements that comply, in all material respects, with the requirements of German commercial law, and that the annual financial statements give a true and fair view of the assets, liabilities, financial position and financial performance of the Company in compliance with German Legally Required Accounting Principles. In addition, the executive directors are responsible for such internal control as they, in accordance with German Legally Required Accounting Principles, have determined necessary to enable the preparation of annual financial statements that are free from material misstatement, whether due to fraud or error.

In preparing the annual financial statements, the executive directors are responsible for assessing the Company's ability to continue as a going concern. They also have the responsibility for disclosing, as applicable, matters related to going concern. In addition, they are responsible for financial reporting based on the going concern basis of accounting, provided no actual or legal circumstances conflict therewith.

Furthermore, the executive directors are responsible for the preparation of the management report that as a whole provides an appropriate view of the Company's position and is, in all material respects, consistent with the annual financial statements, complies with German legal requirements, and appropriately presents the opportunities and risks of future development. In addition, the executive directors are responsible for such arrangements and measures (systems) as they have considered necessary to enable the preparation of a management report that is in accordance with the applicable German legal requirements, and to be able to provide sufficient appropriate evidence for the assertions in the management report.

The supervisory board is responsible for overseeing the Company's financial reporting process for the preparation of the annual financial statements and of the management report.

Auditor's Responsibilities for the Audit of the Annual Financial Statements and of the Management Report

Our objectives are to obtain reasonable assurance about whether the annual financial statements as a whole are free from material misstatement, whether due to fraud or error, and whether the management report as a whole provides an appropriate view of the Company's position and, in all material respects, is consistent with the annual financial statements and the knowledge obtained in the audit, complies with the German legal requirements and appropriately presents the opportunities and risks of future development, as well as to issue an auditor's report that includes our audit opinions on the annual financial statements and on the management report.

Reasonable assurance is a high level of assurance, but is not a guarantee that an audit conducted in accordance with § 317 HGB and the EU Audit Regulation and in compliance with German Generally Accepted Standards for Financial Statement Audits promulgated by the Institut der Wirt-schaftsprüfer (IDW) will always detect a material misstatement. Misstatements can arise from fraud or error and are considered material if, individually or in the aggregate, they could reasonably be expected to influence the economic decisions of users taken on the basis of these annual financial statements and this management report.

We exercise professional judgment and maintain professional skepticism throughout the audit. We also:

- Identify and assess the risks of material misstatement of the annual financial statements and of the management report, whether due to fraud or error, design and perform audit procedures responsive to those risks, and obtain audit evidence that is sufficient and appropriate to provide a basis for our audit opinions. The risk of not detecting a material misstatement resulting from fraud is higher than for one resulting from error, as fraud may involve collusion, forgery, intentional omissions, misrepresentations, or the override of internal controls.
- Obtain an understanding of internal control relevant to the audit of the annual financial statements and of arrangements and measures (systems) relevant to the audit of the management report in order to design audit procedures that are appropriate in the circumstances, but not for the purpose of expressing an audit opinion on the effectiveness of these systems of the Company.
- Evaluate the appropriateness of accounting policies used by the executive directors and the reasonableness of estimates made by the executive directors and related disclosures.

- Conclude on the appropriateness of the executive directors' use of the going concern basis of accounting and, based on the audit evidence obtained, whether a material uncertainty exists related to events or conditions that may cast significant doubt on the Company's ability to continue as a going concern. If we conclude that a material uncertainty exists, we are required to draw attention in the auditor's report to the related disclosures in the annual financial statements and in the management report or, if such disclosures are inadequate, to modify our respective audit opinions. Our conclusions are based on the audit evidence obtained up to the date of our auditor's report. However, future events or conditions may cause the Company to cease to be able to continue as a going concern.
- Evaluate the overall presentation, structure and content of the annual financial statements, including the disclosures, and whether the annual financial statements present the underlying transactions and events in a manner that the annual financial statements give a true and fair view of the assets, liabilities, financial position and financial performance of the Company in compliance with German Legally Required Accounting Principles.
- Evaluate the consistency of the management report with the annual financial statements, its conformity with German law, and the view of the Company's position it provides.
- Perform audit procedures on the prospective information presented by the executive directors in the management report. On the basis of sufficient appropriate audit evidence we evaluate, in particular, the significant assumptions used by the executive directors as a basis for the prospective information, and evaluate the proper derivation of the prospective information from these assumptions. We do not express a separate audit opinion on the prospective information and on the assumptions used as a basis. There is a substantial unavoidable risk that future events will differ materially from the prospective information.

We communicate with those charged with governance regarding, among other matters, the planned scope and timing of the audit and significant audit findings, including any significant deficiencies in internal control that we identify during our audit.

We also provide those charged with governance with a statement that we have complied with the relevant independence requirements, and communicate with them all relationships and other matters that may reasonably be thought to bear on our independence, and where applicable, the related safeguards. From the matters communicated with those charged with governance, we determine those matters that were of most significance in the audit of the annual financial statements of the current period and are therefore the key audit matters. We describe these matters in our auditor's report unless law or regulation precludes public disclosure about the matter.

Other Legal and Regulatory Requirements

Further Information pursuant to Article 10 of the EU Audit Regulation

We were elected as auditor by the board of public owners on 23 March 2017. We were engaged by the board of managing directors on 3 May 2017. We have been the auditor of the Landesbank Hessen-Thüringen Girozentrale, Frankfurt am Main/Erfurt, without interruption since the financial year 1953.

We declare that the audit opinions expressed in this auditor's report are consistent with the additional report to the audit committee pursuant to Article 11 of the EU Audit Regulation (long-form audit report).

German Public Auditor Responsible for the Engagement

The German Public Auditor responsible for the engagement is Peter Flick.

Frankfurt am Main, 27 February 2018

PricewaterhouseCoopers GmbH Wirtschaftsprüfungsgesellschaft

Burkhard Eckes Peter Flick
Wirtschaftsprüfer Wirtschaftsprüfer
(German Public Auditor) (German Public Auditor)